NATIONAL RICE DEVELOPMENT STRATEGY IMPLEMENTATION STATUS IN UGANDA

3RD CARD GENERAL MEETTING

18TH-19TH May 2010, Arusha, Tanzania

MINISTRY OF AGRICULTURE, ANIMAL INDUSTRY AND FISHERIES UGANDA



Chronology of Events in Developing The NRDS

NRDS approved on 20th May 2009:

• Rice Steering Committee Meeting – 20th May 2009

Presented to Donors

• June 2009 in Tokyo Japan

Technical Support by CARD

- 2 day workshop at CARD Secretariat in September in Nairobi
- Video Conference in Kampala/Nairobi in March 2010

Sharing the NRDS with Stakeholders

- Steering Committee Meeting 4th August 2009
- FAO Workshop in Nov. 2009 in Kampala and January 2010 in Dar-es-Salaam

Mid year Stakeholders Meeting

Steering Committee Meeting - 11th May 2010.



Modality of Implementation of the NRDS

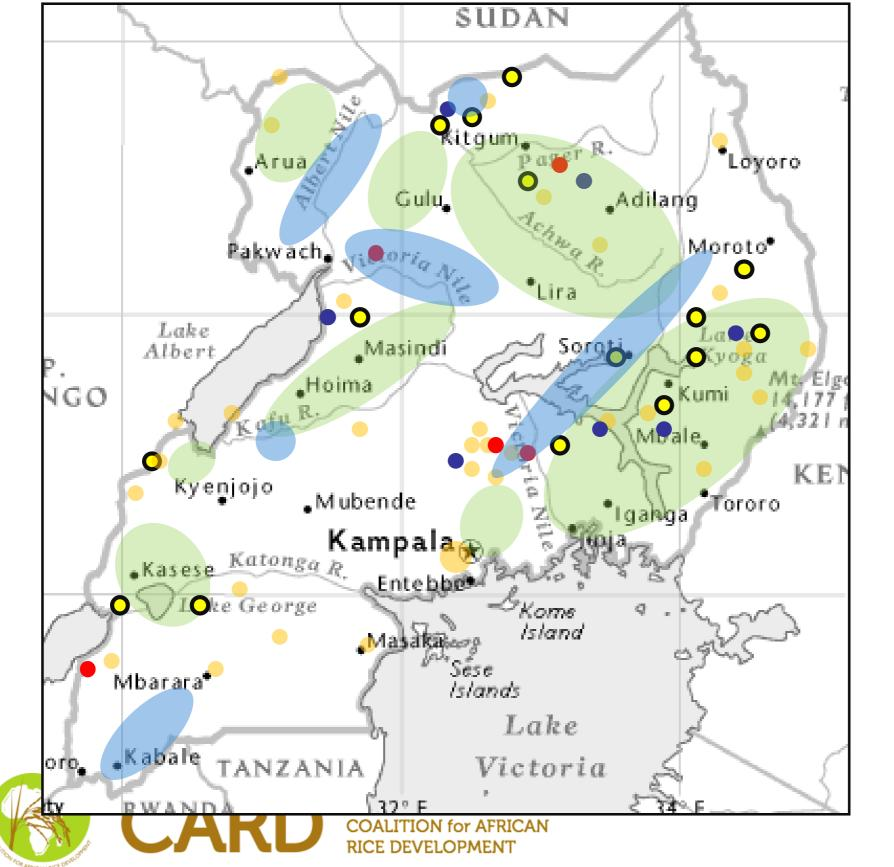
NRDS TF	ACR ACR MCB AS	Rice Technical Committee (RTC) Rice Industry Secretariat (RIS) and Technical heads in responsible Depts. in MAAIF (CP&M, CP, FD, APD) and its Agencies NARO (NaCRRI) NAADS, PMA), Office of the Vice President, MTTI, MWE,
Stats Dept.	HL AS indicators MS	Unit), NARO, UBOS, FAOSTAT
Government	Project AS updates MS	
Donors	Project AS updates MS	
NGO's	Project AS updates MS	
Farmers	AS MS	
Commercial Sector	COALITION for AS RICE DEVELOPMENT	

Constraints in Implementation of the NRDS

- Limited funding for the rice sub-sector
- Institutional weakness i.e. local govt.
- Weak water management
- Lack of efficient Monitoring & Evaluation



Uganda Rice Producing Areas and Potential Areas





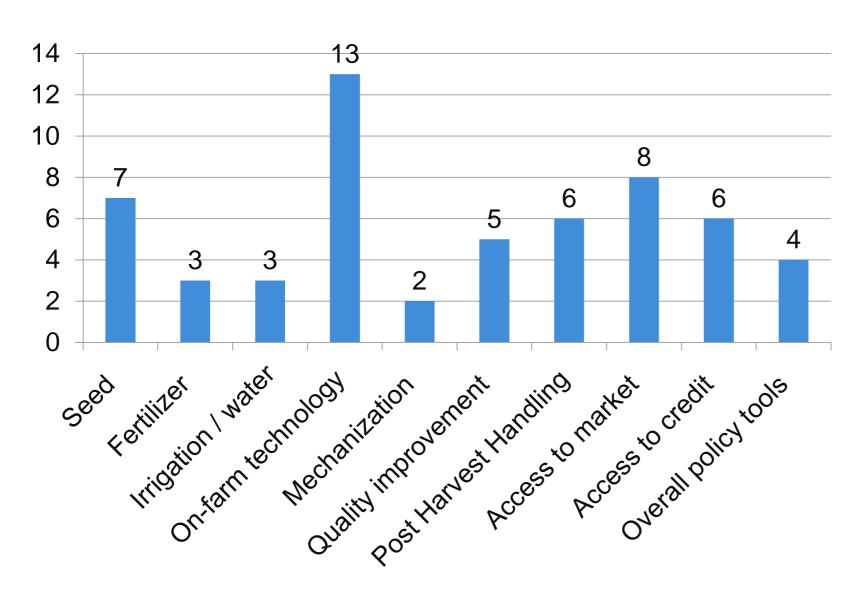
Factors used in selecting Potential and priority areas include:

1. Soils , water, temperature and topography

2. Interest and ability of people to grow rice

Analysis of Elements with most Attention

Total No. of Projects investing in each stage of rice value chain





Most supported

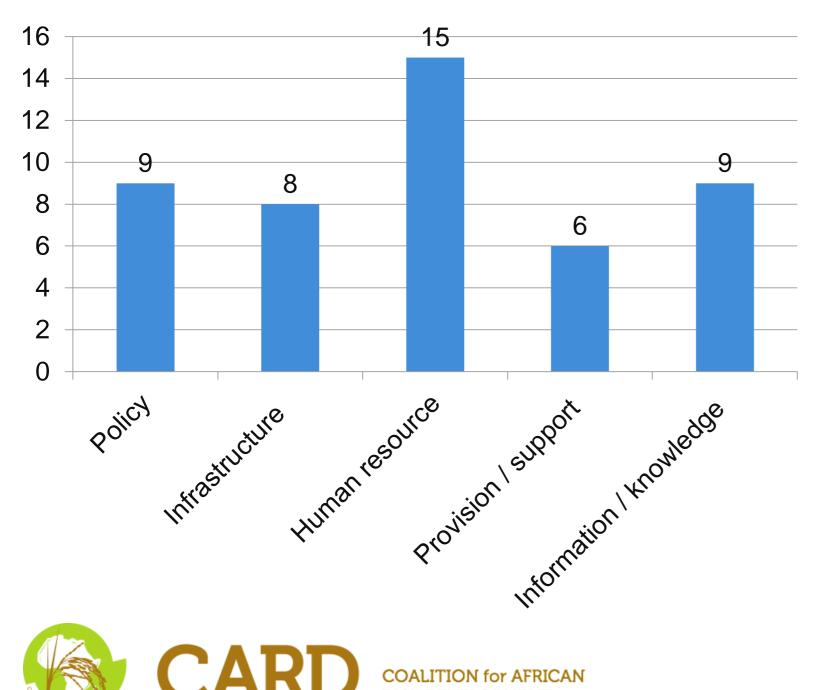
- On-farm technology dissemination
- 2. Access to market

3. Seed

This does not indicate the monetary terms because the analysis did not look at the exact funding of each project to the rice subsector

Analysis of Categories with most Attention

Total No. of Projects investing in each category of intervention



Most supported

- Human Resource Capacity
- 2. Policy/Institutional
- 3. Information /Knowledge

This does not indicate the monetary terms because the analysis did not look at the exact funding of each project to the rice sub-sector

Investment Priorities 2010/11-2014/15

Policy/ Institutional	Infrastructure	Human resource capacity	Provision/ Support	Information/ Knowledge
		-		
		Institutional	Institutional resource capacity Institutional Image: Compact of the second sec	Institutional resource capacity Support Image: Comparison of the second sec



Investment Priorities 2010/11-2014/15

Short to Medium term

- 1. Irrigation
- 2. land management
- 3. Marketing
- 4. Mechanization



Linkage with other development strategies

- CAADP has just been signed by all stakeholders where the stakeholders commit themselves for sustained investment in the sector – Ugandan MTEF to increase in favor of agriculture sector
- NDP(National Development Plan) provides the national framework of actions where increased production/productivity is one of the components
- DSIP(Development Strategy and Investment Plan of Agriculture sector) identifies investment priorities such as Irrigation and Land Management.



Future Steps

- Strengthening of Monitoring & Evaluation
- 2. Finalization of Policies related to Water and Land Management
- 3. Completion of restructuring of Agriculture Ministry and Agencies



Future Steps (cont.)

Strengthening of Monitoring & Evaluation

(Green)	Good Progress
(Yellow)	Fair Progress
(Red)	Slow Progress

- 1. Set benchmarks for assessing progress
- 2. Involve all rice related programs/projects to use this format
- 3. Collect information biannually

