

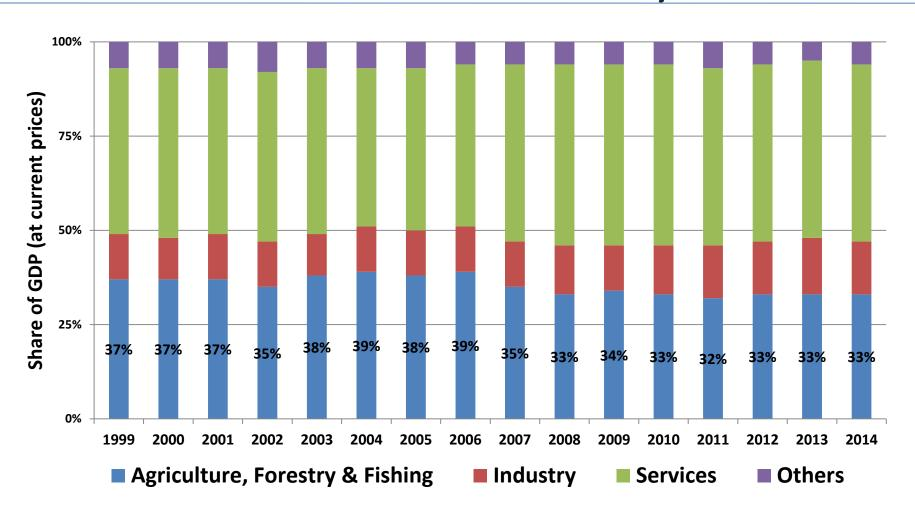
Implementation of NRDS in Rwanda

A successful case of CARD process in marshland development

Introduction - I

Rice sector in Rwanda

Agriculture sector is important for Rwanda's economy

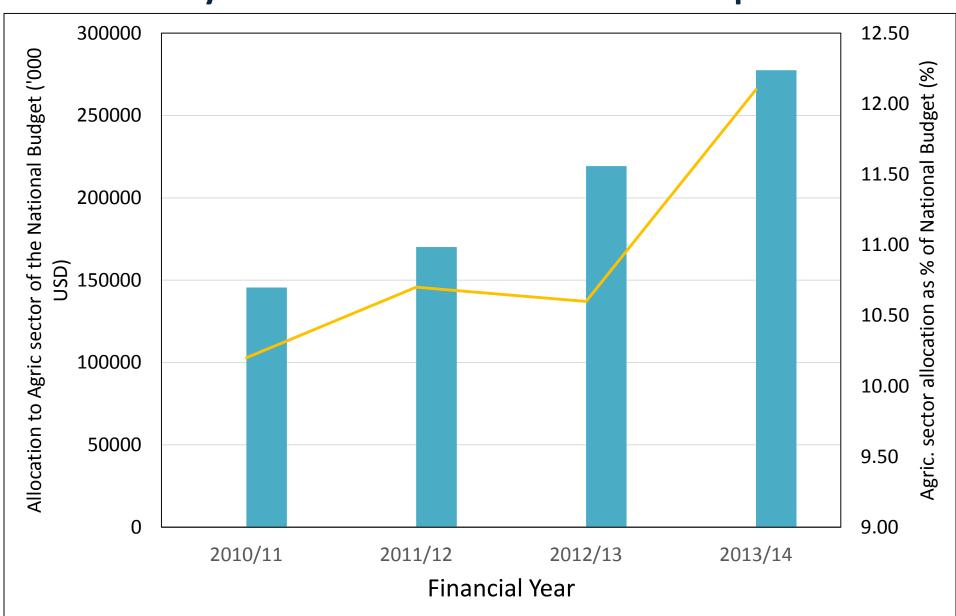


Data Source: National Institute of Statistics of Rwanda (National Accounts, 2014)

Share of Budget to Agriculture sector

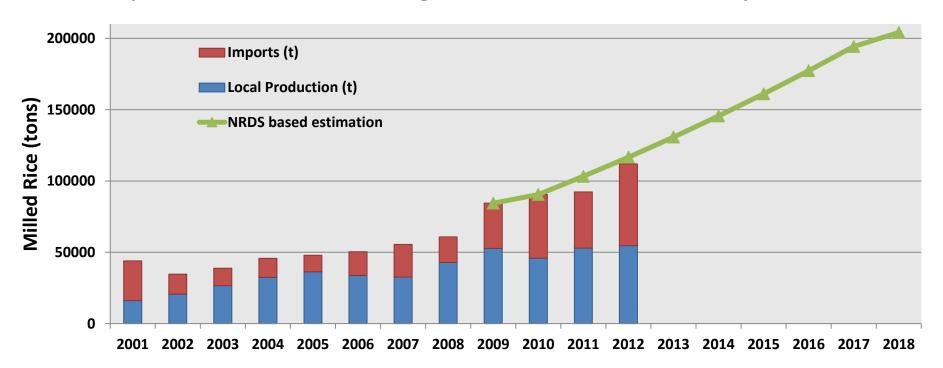
Institution	2010/11	2011/12	2012/13	2013/14
MINAGRI & affiliated agencies + 3 SPIUs	63,360	64,116	79,158	103,935
MINAGRI (Public capacity building)	-	-	-	1,555
NCBS (Public & private capacity building)	-	30,064	32,894	-
RCA (Support to producer organizations)	3,319	3,268	3,533	11,836
MINIRENA (Sustainable land conservation & Forestry management)	14,614	17,888	47,303	94,962
MINALOC (Community development & Forestry management)	27,826	9,738	9,267	2,093
MINALOC (Social protection)	-	-	-	304
MINALOC (Districts agriculture budget)	-	-	-	6,976
MINICOM (Access to markets & Agribusiness development services)	7,471	7,422	5,880	5,311
MININFRA (Feeder roads)	2,341	8,726	9,821	-
MININFRA (Weather Forecasting)	-	-	-	296
MINEDUC (Applied research)	8,473	9,202	9,994	10,744
BRD (Export promotion facilities)	4,475	4,860	5,278	
BNR (Agricultural guarantee & Rural investment facilities)	12,539	13,618	14,790	38,580
RDB (Private sector development)	1,134	1,232	1,338	916
Total Agriculture sector	145,553	170,134	219,256	277,508
Total national budget	1,427,235	1,592,100	2,066,395	2,284,910
Agriculture sector as % of National budget	10.20	10.70	10.60	12.10
Budgetary resources allocated MINAGRI & its agencies as % of National budget	4.40	4.00	3.80	4.50

Budget(USD) allocation for Rwanda's agriculture sector has steadily increased under the CAADP Compact

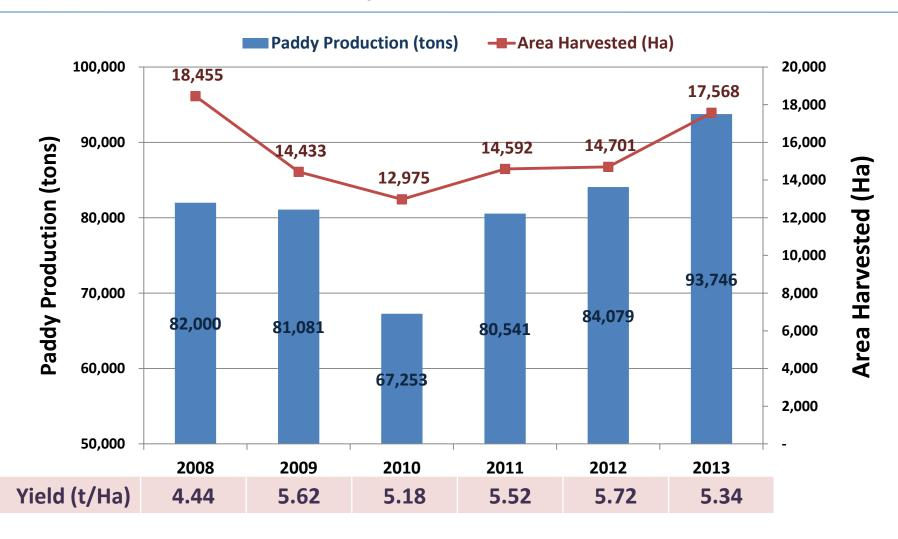


Rice Sector in Rwanda

- Rice is mostly produced by
 - smallholder farmers in <u>marshlands</u>
- In the recent years, domestic rice consumption has far exceeded the local rice production – forcing markets to import rice and exerting strain on the economy



Trends in rice production in Rwanda



Rice production 'largely' depends on area (marshlands) under rice cultivation

Drivers for Rice Sector Development

Policies:

- Recognize rice as a priority crop for growth in agriculture sector, poverty reduction and economic development
- Low interference by government in ownership and maintenance of marshland infrastructures by rice farmers' cooperatives
- Land Use Consolidation policy (Farmers in a given area grow the same crop and are supported under a flagship Crop Intensification Program) favoring intensive rice production in the marshlands

Markets:-

- Strong demand: 48.2% of the rice consumption demand is presently met by importation
- Adequate milling (medium to large) capacities through out the country to absorb production from marshlands

Drivers for Rice Sector Development

Ecology:-

- Favorable agro-climatic conditions for rice production (adequate water, good soil fertility, higher on-farm rice yields)
- Physical availability of marshlands (66,000 Ha at different altitudes)

Culture:-

- Deep rooted culture of rice farmers' co-operatives in marshlands
- Traditional clustering & long history of efficient sharing of resources (water, inputs and services) by farmers in marshlands
- Active Participation of Development Partners:-
 - Good governance and higher aid effectiveness in Rwanda have influenced DPs to opt for funding a range of other supporting infrastructure and capacity building projects in marshlands

Introduction - II

CARD Activities & NRDS in Rwanda

CARD Initiative in Rwanda – Key Events

Timeline	Activities	
May, 2010	Rwanda joined CARD as one of the second group member countries	
July, 2011	NRDS formulation, Development of Concept Notes	
Sep, 2011	Official Launching of NRDS	
2012	Rwanda receives CARD support in improving rice farm mechanization	
April, 2013	Mainstreaming of NRDS (with national and CAADP frameworks), Fund Matching Activities	
June 2013	Identification of potential marshlands for rice cultivation and Concept notes on marshland development	
November 2014	Fund Matching, Assessment of NRDS influence on project formulation	
January 2015	Development of Concept Notes on potential areas of investment by private sector in rice value chain	
February 2015	Government of Rwanda expressed interest in joining CARD's rice seed pilot initiative on improving rice seed sub-sector	

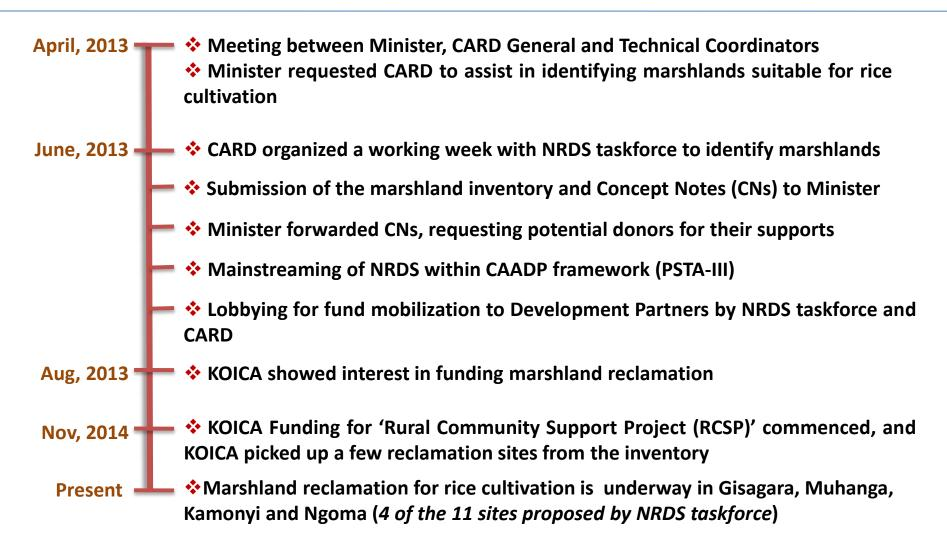
NRDS implementation in Rwanda

- NRDS of Rwanda <u>aims</u> to achieve self-sufficiency in rice
 - by increasing domestic rice production by 5-fold by 2018
- A major strategic intervention proposed under NRDS involves 'expansion of land area under rice cultivation'
 - increase marshland area under rice cultivation from 7,000
 Ha in 2008 to 28,500 Ha by 2018
- Rwanda has a total capacity of 66,094 Ha of potential marshlands
 - 53,000 Ha of marshlands remain unused due to lack of funds for reclamation
 - But, not all of them are suited for rice cultivation

A successful case of NRDS implementation in Rwanda under CARD process

Analysis of Fund Matching Process with KOICA on Marshland Reclamation

Key Events that led to funding of: Marshland reclamation under Rural Community Support Project (RCSP) by KOICA – A successful case of NRDS implementation in Rwanda under CARD process



Key roles played by the different stakeholders

Stakeholder	Roles
Government (Minister, Permanent Secretary, Ministry Officials)	 Strong will to include rice as a priority crop under CAADP framework (PSTA-III) Sought assistance from CARD in identifying suitable marshlands Proactively selling concept notes to Development Partners (e.g. KOICA) Engaged in KOICA's project appraisal of marshlands by showcasing other similar projects (e.g. RSSP)
Taskforce members	 Provided technical inputs to the identification of marshlands Organized 'resource persons' for CARD Working Week
CARD	 Sensitized government and DPs on NRDS implementation by mainstreaming NRDS within PSTA-III Provided technical assistance in identification of marshlands and formulation of concept notes Fund matching activities – Assisted Rwanda Gov't in Lobbying for funding by KOICA

Success Factors

Involvement of high rank officials (Minister and Permanent Secretary)

- Readiness in cooperating and utilizing opportunities from Development Partners through technical and fund matching activities under the CARD initiative
- Minister used CARD to prepare quality Concept Notes and Inventory
- High rank officials proactively marketed C/N and Inventory to Development Partners (What they say counts more than what lower rank officials say)

Mainstreaming of NRDS

 Emphasis of NRDS as the core strategy for rice development in national CAADP strategic plan for agriculture transformation (PSTA/SPAT-III) enabled lobbying for funds from DPs and public- and private stakeholders

Inventory

- List of feasible marshlands for rice cultivation and Concept Notes on reclamation of these marshlands were already available, thus they were convenient for interested donors to "buy-in"
- Quality of the inventory and Concept Notes was assured by Task Force members and CARD, thus helped convince KOICA

Success Factors

Timing (one of the most critical factors)

 Minister, Task Force members and CARD worked, keeping in mind the time frame for DPs decision making on new funding (September, 2013, the deadline for finalization of funding agendas by KOICA)

Proactive Involvement of Taskforce

- Lead the CARD process from the front with enthusiasm
- Resource persons (with expertise on marshland development and irrigation)
 were engaged by taskforce in preparing the concept notes

Others:-

 Marshland development and rice cultivation is a proven strategy for poverty reduction amongst rural communities, and thus has gained prominence amongst DPs

Other on-going CARD facilitated Fund Matching Activities in Rwanda

Nov, 2014:-

- It was learnt that a few DPs such as USAID, DFID and IFAD are interested in supporting investments by private sector in agriculture
- Discussions with USAID and IFAD on their focus areas/strategies

Jan, 2015:-

- CARD assisted NRDS taskforce in developing concept notes on possible private investments that could be supported by DPs through matching of interests along the rice value chain
- Engagement of USAID, IFAD, IFDC and private companies in developing concept notes
- Three Concept Notes requiring investments from private and public (DPs/government) are prepared for submission

Present:-

Waiting for 'Call for Proposals' from USAID/DFID/IFAD

Conclusions

- Involvement of high rank officials (especially their proactive engagement in fund mobilization) and mainstreaming of NRDS increases the funding opportunities. (They are well listened to y DPs)
- NRDS implementation can be bolstered by the CARD process such as Concept Notes formulation and fund matching activities
- Concept Notes have better chances of getting funded when the needs of the NRDS are properly matched with the interests of the development partners. It can be done only with proactive engagement of Taskforce Members in fine-tuning of CN according to DPs interest, and/or involvement of potential DPs in formulation of C/N.
- Timing is the key determinant of success. Taskforce should be aware of timeframe for DPs new funding, and the necessary actions for the funding process such as formulation/revision of CN and communication with DPs should be taken in a timely manner
- Responses of development partners will be favorable when the Concept Notes are endorsed by the Ministry and/or they are sold by high rank officials.