# Coalition for African Rice Development (CARD) Final Review Assessment

**Final Report** 

March 2018

**Japan International Cooperation Agency (JICA)** 

Pricewaterhouse Coopers Aarata LLC

RD
JR
18-003

# Table of Contents

1.	Ove	erviev	w of CARD	9
	1.1	Bac	kground	9
	1.2	Obj	ectives of CARD	9
	1.3	Fun	ctions of CARD	10
	1.4	CA	RD approaches	11
2.	Ove	erviev	w of final evaluation	12
	2.1	Purj	pose of the evaluation	12
	2.2	Eva	luation scope	12
	2.3	Targ	get countries and institutions	13
	2.4	Eva	luation schedule	15
	2.5	Tea	m structure	18
	2.6	Met	hod of evaluation	20
	2.7	Lim	itations	21
	2.7	.1.	General limitations	21
	2.7	.2.	Source of information	22
	2.8	Key	definitions	23
3.	Stru	acture	e of CARD and input	24
	3.1	Org	anizational structure	24
	3.2	Stal	reholders	24
	3.2	.1.	General Meeting.	24
	3.2	.2.	Steering Committee	25
	3.2	.3.	Steering Committee members and Partner Organizations (CARD Supporting Partners)	25
	3.2	.4.	CARD Secretariat	26
	3.2	.5.	Twenty-three member countries	26
	3.3	Inpu	ut from stakeholders	27
4.	Out	tput,	outcome, and impact at the country level	28
	4.1	Ove	erview of CARD promotion at the country level	28
į	4.2	Gro	up 1: Cameroon	33
	4.2	.1.	Context/background	33
	4.2	.2.	Output	36
	4.2	.3.	Outcome	39
	4.2	.4.	Impact	40

4.2.5.	Success factors and challenges	40
4.3 Gr	oup1: Ghana	42
4.3.1.	Context/background	42
4.3.2.	Output	45
4.3.3.	Outcome	49
4.3.4.	Impact	50
4.3.5.	Success factors and challenges	51
4.4 Gr	oup 1: Guinea	53
4.4.1.	Context/background	53
4.4.2.	Output	56
4.4.3.	Outcome	59
4.4.4.	Impact	60
4.4.5.	Success factors and challenges	61
4.5 Gr	oup 1: Kenya	65
4.5.1.	Context/background	65
4.5.2.	Output	68
4.5.3.	Outcome	71
4.5.4.	Impact	72
4.5.5.	Success factors and challenges	73
4.6 Gr	oup 1: Madagascar	76
4.6.1.	Context/background	76
4.6.2.	Output	80
4.6.3.	Outcome	83
4.6.4.	Impact	84
4.6.5.	Success factors and challenges	86
4.7 Gr	oup 1: Mali	89
4.7.1.	Context/background	89
4.7.2.	Output	92
4.7.3.	Outcome	95
4.7.4.	Impact	96
4.7.5.	Success factors and challenges	96
4.8 Gr	oup 1 Mozambique	98
4.8.1.	Context/Background	98
482	Output	101

4.8.3.	Outcome	104
4.8.4.	Impact	105
4.8.5.	Success factors and challenges	105
4.9 Gro	oup 1: Nigeria	109
4.9.1.	Context/background	109
4.9.2.	Output	112
4.9.3.	Outcome	116
4.9.4.	Impact	118
4.9.5.	Success factors and challenges	119
4.10 Gro	oup 1: Senegal	123
4.10.1.	Context/background	123
4.10.2.	Output	126
4.10.3.	Outcome	130
4.10.4.	Impact	131
4.10.5.	Success factors and challenges	131
4.11 Gro	pup 1: Sierra Leone	133
4.11.1.	Context/background	133
4.11.2.	Output	136
4.11.3.	Outcome	139
4.11.4.	Impact	140
4.11.5.	Success factors and challenges	141
4.12 Gro	pup 1: Tanzania	142
4.12.1.	Context/Background	142
4.12.2.	Output	145
4.12.3.	Outcome	149
4.12.4.	Impact	150
4.12.5.	Success factors and challenges	150
4.13 Gro	oup 1: Uganda	154
4.13.1.	Context/Background	154
4.13.2.	Output	157
4.13.3.	Outcome	160
4.13.4.	Impact	161
4.13.5.	Success factors and challenges	162
4.14 Gro	oup 2: Benin	165

4.14.1.	Context/Background	165
4.14.2.	Output	168
4.14.3.	Outcome	171
4.14.4.	Impact	172
4.14.5.	Success factors and challenges	173
4.15 Gro	oup 2: Burkina Faso	176
4.15.1.	Context/background	176
4.15.2.	Output	179
4.15.3.	Outcome	184
4.15.4.	Impact	185
4.15.5.	Success factors and challenges	185
4.16 Gro	oup 2: Cote d'Ivoire	187
4.16.1.	Context/background	187
4.16.2.	Output	190
4.16.3.	Outcome	192
4.16.4.	Impact	194
4.16.5.	Success factors and challenges	195
4.17 Gro	oup 2: Central African Republic	198
4.17.1.	Context/background	198
4.17.2.	Output	200
4.17.3.	Outcome	201
4.17.4.	Impact	202
4.17.5.	Success factors and challenges	203
4.18 Gro	oup 2: Democratic Republic of the Congo	204
4.18.1.	Context/background	204
4.18.2.	Output	207
4.18.3.	Outcome	209
4.18.4.	Impact	210
4.18.5.	Success factors and challenges	210
4.19 Gro	oup 2: Ethiopia	212
4.19.1.	Context/background	212
4.19.2.	Output	215
4.19.3.	Outcome	217
4.19.4.	Impact	218

4.19.5.	Success factors and challenges	219
4.20 Gro	oup 2: Gambia	220
4.20.1.	Context/background	220
4.20.2.	Output	223
4.20.3.	Outcome	224
4.20.4.	Impact	225
4.20.5.	Success factors and challenges	226
4.21 Gro	pup 2: Liberia	227
4.21.1.	Context/background	227
4.21.2.	Output	230
4.21.3.	Outcome	231
4.21.4.	Impact	231
4.21.5.	Success factors and challenges	232
4.22 Gro	oup 2 Rwanda	233
4.22.1.	Context/Background	233
4.22.2.	Output	236
4.22.3.	Outcome	238
4.22.4.	Impact	239
4.22.5.	Success factors and challenges	240
4.23 Gro	oup 2: Togo	243
4.23.1.	Context/background	243
4.23.2.	Output	246
4.23.3.	Outcome	249
4.23.4.	Impact	250
4.23.5.	Success factors and challenges	251
4.24 Gro	oup 2: Zambia	252
4.24.1.	Context/Background	252
4.24.2.	Output	255
4.24.3.	Outcome	257
4.24.4.	Impact	258
4.24.5.	Success factors and challenges	259
5. Output,	outcome, and impact at the initiative level	263
5.1 Out	put	263
5 1 1	Overview of CARD promotion at the initiative level	263

5.1.2. Stat	us of the NRDS process	263
5.1.3. CA	RD-labeled projects	264
5.1.4. Gen	neral Meetings	266
5.1.5. Stee	ering Committee (SC)	269
5.1.6. Wor	rkshops and seminars	273
5.2 Outcome	3	276
5.3 Impact		282
5.3.1. Qua	intitative impact	282
5.3.2. Qua	llitative impact	283
6. Conclusion		285
7. Analysis		287
7.1 Factors t	that promoted or impeded the implementation of NRDS and sector strategies	ès287
7.2 Sustaina	bility and prospects for African rice sector development beyond 2019	293
7.2.1. Sust	tainability and prospects at the country level	293
7.2.2. Imp	lications for the next phase of the CARD initiative	295
8. Proposal for t	the next phase of the CARD initiative	304

# **List of Abbreviations**

ACF	Agricultural Consultative Forum
AFD	Agence Française de Développement (French Development Agengy )
AfDB	African Development Bank
AfricaRice	Africa Rice Center
AgRed	Agriculture and Rural Development Donor Group
AGRA	Alliance for a Green Revolution in Africa
APPSA	Agricultural Productivity Program for Southern Africa
ARI	Agricultural Research Institute
ASDP	Agricultural Sector Development Programme
AU	African Union
DADEA	Banque Arabe pour le Développement Economique en Afrique (Arab Bank for Economic
ASDP AU  BADEA  BMGF BOAD BRAC CAADP CARD CARI CGAIR CIAT	Development in Africa)
BMGF	Bill & Melinda Gates Foundation
BOAD	Banque Ouest Africaine de Développement (West African Development Bank)
BRAC	Building Resources Across Communities
CAADP	Comprehensive Africa Agriculture Development Programme
CARD	Coalition for African Rice Development
CARI	Competitive African Rice Initiative
CGAIR	Consultative Group on International Agriculture Research
CIAT	International Center for Tropical Agriculture
CIRAD	Centre de Cooperation Internationale en Recherche Agronomique pour le Development
EAAPP	Eastern Africa Agricultural Productivity Project
ECOWAS	Economic Community of West African States
ERPP	Expanding Rice Production Project
EU	European Union
FAO	Food and Agriculture Organization
FARA	Forum for Agricultural Research in Africa
FISP	Farmer Input Support Programme
FP	Focal Point
FPOs	Farmer Producer Organizations
FRGs	Farmer Research Groups

Gesellschaft für Internationale Zusammenarbeit GIZ GM General Meeting GRiSP Global Rice Science Partnership IFAD International Fund for Agricultural Development **IRRI** International Rice Research Institute IWMI International Water Management Institute JICA Japan international Cooperation Agency Japan International Research Center for Agricultural Sciences **JIRCAS KOICA** Korea International Cooperation Agency **NAIP** National Agricultural Investment Plan **NEPAD** New Partnership for Africa's Development **NRDS** National Rice Development Strategy **OFID** OPEC Fund for International Development PAO **Process Assistance Organization PARDA** Partnership for Rice Systems Development in Africa PHRD Policy and Human Resources Development Fund PPP Public-Private Partnership **PRSP** Poverty Reduction Strategy Paper **PVL** Prairie Volta Limited SC **Steering Committee** Sub-sector/Intervention Elements Matrices SIEM SSA Sub-Sahara Africa SSC South-South Cooperation TICAD Tokyo International Conference on African Development **USAID** United States Agency for International Development **UADA** United States Department of Agriculture Union Economique et Monétaire Ouest Africaine (West African Economic and Monetary **UEMOA** Union) WAAPP West Africa Agricultural Productivity Programme WARDA West Africa Rice Development Association WB World Bank

WFP

World Food Programme

# 1. Overview of CARD

# 1.1 Background

Despite slowdowns in 1992, 2009, and 2016, Africa's economy has been steadily expanding since the 1990s. Income increases, coupled with population growth and rapid urbanization, have caused shifts in the level and pattern of food consumption. Amongst other staple crops, rice consumption showed a significant increase of approximately 37% during the period 1999-2007, comparatively higher than increases for lower value crops such as maize (20%), sorghum (21%) and cassava (32%). Whilst production is also on the rise, it has not been able to keep on par with the soaring consumption. Subsequently, this gap has been covered by imports, mainly from Asia and North America, causing substantial strain on the foreign reserves of African countries.

Agriculture constitutes an important part of most African livelihoods, with approximately 70% of the population living in rural areas and 90% of these people working in the agriculture sector.<sup>5</sup> Around 25% of Africa's GDP is supported by agriculture, and agricultural products constitute the majority of African exports.<sup>6</sup> However, challenges related to productivity and competitiveness have been major impediments to achieving food security and increasing income. While agriculture is a potential driver for growth, insufficient attention from both governments and the donor community has been rendering it a drag.<sup>7</sup>

In light of this situation, the Alliance for Green Revolution in Africa (AGRA), New Partnership for Africa's Development (NEPAD), and Japan International Cooperation Agency (JICA) proposed a joint initiative for African rice sector development as a means to promote Green Revolution in Africa. Subsequently, the Coalition for African Rice Development (CARD) was established in 2008 at the 4th Tokyo International Conference for African Development (TICAD IV) as a consultative group comprising bilateral and multilateral donors as well as African and international institutions.

# 1.2 **Objectives of CARD**

The main goal of CARD is to double rice production in Africa within 10 years, from 14 million to 28 million tons, by providing African member countries with various types of support to promote

<sup>&</sup>lt;sup>1</sup> Worldbank World Development Indicators, 27/4/2017 update

<sup>&</sup>lt;sup>2</sup> CARD Secretariat, "Getting to Scale with Successful Experiences in Rice Sector Development in Africa Best Practices and Scalability Assessments", October 2014.

<sup>&</sup>lt;sup>3</sup> Ibid.

<sup>&</sup>lt;sup>4</sup> JICA/AGRA, "Coalition for African Rice Development (CARD)", May 2008.

<sup>&</sup>lt;sup>5</sup> Ibid.

<sup>&</sup>lt;sup>6</sup> Ibid.

<sup>&</sup>lt;sup>7</sup> Ibid.

development of the rice sector. It was envisaged that this goal would be attained through increases in both cultivated land area, mainly in rain-fed lowlands, and yield per unit of area in all of the three agroecologies where rice is grown in Sub-Saharan Africa. Specific targets are shown in the table below.

Table1:Target Model

	1,	rrigated fiel	d		gro-ecolo	- ·	р	ainfad umla	ad.	Grand total					
Year	1. Cultivated	2 Vield ner	3.	4. Cultivated land area	5. Yield per unit area		7. Cultivated land area	unit area unit area (7x8) (t) land are (1+4+)		Cultivated land area	(12/10)	12. Production (3+6+9) (t)			
2002 /06	1,480,000	3.40	4,964,000	3,120,000	1.94	6,052,800	2,760,000	1.17	3,229,200	7,340,000	1.94	14,246,000			
2017	1,730,000	5.00	8,650,000	5,000,000	2.90	14,500,000	3,000,000	1.80	5,400,000	9,730,000	2.93	28,550,000			

Source: JICA/AGRA, "Coalition for African Rice Development (CARD)", May 2008

Actual harvested area and production (an average from 2002 to 2006) have been estimated based upon the data of FAOSTAT, etc. The target values of 2017 are predicated upon the assumptions that output will increase by 50% in each agro-ecology and that an area of cultivated farmlands will be expanded mainly in rainfed lowlands.

The spirit of the initiative embodies full respect for African ownership and leadership as exemplified in the Comprehensive Africa Agriculture Development Program (CAADP), as well as a determination to utilize and strengthen links with existing structures, programs, and networks such as the Africa Rice Center (AfricaRice; formerly WARDA), the Forum for Agricultural Research in Africa (FARA), and the African Rice Initiative (ARI). In pursuing the coalition's objectives, CARD also aims to pay full respect to the policies and strategies of implementing agencies.

#### 1.3 Functions of CARD

As a consultative group, CARD strives to achieve the above objectives through harmonization and coordination of existing initiatives and through facilitation of resources and opportunities to meet the needs of its member countries.

In light of this, CARD's functions were determined at the 1st General Meeting of CARD in 2008 to be as follows:

- Assist African Rice-producing Partners to formulate their National Rice Development Strategies (NRDS);
- Promote harmonization of assistance programs by sharing relevant information as well as significant information as well as the state of the sta
- Facilitate the matching of needs with resources and opportunities;
- Ensure complementarity/synergy with other existing institutional and organizational frameworks through studies and exchanges;

- Monitor progress in various tiers of rice development, e.g. rice production in general and donor assistance/coordination; and
- Disseminate information and knowledge among relevant stakeholders through web pages, newsletters, and other means. <sup>8</sup>

# 1.4 CARD approaches

CARD proposes four approaches for achieving the objectives of the initiative: 1) value chain approach, 2) approach by agro-ecology, 3) capacity development approach, and 4) South-South Cooperation approach.

#### 1) Value chain approach

CARD aims to develop the rice value chain as a whole. In many urban markets of member countries, local rice remains uncompetitive against imported rice due to its low quality, and there is an increasing need to shift more towards market-oriented production.

#### 2) Approach by agro-ecology

CARD proposes interventions according to the different agro-ecologies where rice is cultivated: 1) Irrigated, 2) Rain-fed upland, and 3) Rain-fed lowland. Seed varieties, farming practices, and other inputs should all be tailored to each agro-ecology.

#### 3) Capacity development approach

CARD identifies human resource capacity development as the most critical issue to be addressed in the development of the rice sector in Africa. In many member countries, farmers generally practice multi-crop cultivation, meaning that capacity development in the rice sector can function as an entry point to agricultural and rural development.

#### 4) South-South Cooperation approach

Given that Asian countries have had substantial experience in rice farming, CARD promotes the sharing of such knowledge through South-South Cooperation. At the second General Meeting, The Philippines, Thailand, Vietnam, Indonesia, Egypt, and Brazil expressed their commitment to sharing knowledge with CARD member countries.

<sup>&</sup>lt;sup>8</sup> CARD, "Management and Operational Guidelines of COALITION FOR AFRICAN RICE DEVELOPMENT (CARD) endorsed at the first General Meeting on 29 October, 2008", October 2008

#### 2. Overview of final evaluation

# 2.1 Purpose of the evaluation

As CARD nears its final year in 2018 and prepares for its final General Meeting, this evaluation reviews the overall progress of the initiative and considers the way forward for rice sector development in Africa beyond 2019. The goals of the evaluation are defined as follows:

Higher Goal

Based on the achievements of CARD to date, prepare an effective development plan beyond 2019 in the field of rice production in Africa

Gather information on the CARD initiative activities and analyze its achievements, lesson-learnt, issues and key success factors.

Based on the analysis of achievements, lesson-learnt, issues and key success factors, prepare concrete recommendations for CARD to promote African rice sector development beyond 2019

Figure1: Goals

# 2.2 Evaluation scope<sup>9</sup>

This evaluation focuses on 1) the achievements of CARD as an international initiative; 2) the achievements of CARD within each member country; and 3) based on the findings for 1) and 2), offer recommendations for rice sector development in Africa beyond 2019. For 3) recommendations, we propose recommended courses of action for CARD after 2019 and for each member country that would enable the continued implementation of NRDS developed through CARD support.

<sup>&</sup>lt;sup>9</sup> The services of the evaluation team were performed and this document was developed in accordance with the terms and conditions of our Engagement Contract.

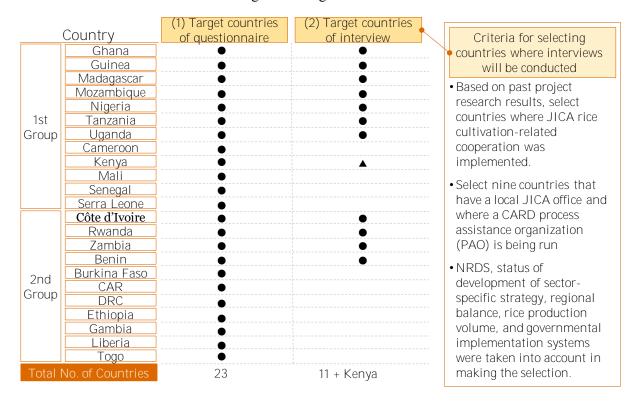
		Tai	rget			
		Member countries	SC members and Partner Organizations			
	(1) Research on the achievements of CARD as an international initiative	_	Understand the achievements of CARD and the implementation status, and analyze the issues and KSFs			
Research Items	(2) Research regarding the impact of CARD on the individual country- level	Understand the implementation status of NRDS as well as impact of CARD, and analyze the issues and KSFs	—			
	(3) Preparation of recommendations for the African rice sector development beyond 2019	Prepare recommendations to African countries in order to leverage on CARD and continue to implement the NRDS beyond 2019	Prepare recommendations to CARD beyond 2019 based on research on the current situation			

Figure 2 : Scope

# 2.3 Target countries and institutions

The 23 member countries of CARD are all targets for this evaluation but field research targeted the following countries: Ghana, Guinea, Madagascar, Mozambique, Nigeria, Tanzania, Uganda, Côte d'Ivoire, Rwanda, Zambia, and Benin. These 11 countries were selected in consultation with the CARD Secretariat, taking into consideration the following factors: status of NRDS and sub-sector strategy development, regional balance, rice production volume, and government structure for implementation. In addition to these countries, Kenya was selected as a field visit destination for the purpose of visiting the CARD Secretariat in Nairobi.

Figure 3: Target Countries



The target institutions for questionnaire-based research and field research included the respective countries' ministry of agriculture (the main focal points of the research), research institutions, and related ministries that advise and collaborate with the respective countries' governments or comparable bodies, CARD Supporting Partners, and the CARD Secretariat.

With regard to the main focal points, research institutions, and related ministries, questionnaire-based research was primarily conducted. In addition, if these institutions have local offices in the countries targeted for field research, interviews were also conducted.

As for CARD Supporting Partners, questionnaire research was administered to the CARD contact person at each organization's headquarters or regional offices and interviews were conducted at their offices located in target countries for field research.

	Others																													•	•	•
Focal Point	Research Institute	•	•	•	•	•	•	•	•	•	•	•	•	•	•	•	•	•	•	•	•	•	•	•								
Foca	Ministry	•	•	•	•	•	•	•	•	•	•	•	•	•	•	•	•	•	•	•	•	•	•	•								
CARD	Advisory Committee																								•							
ners	MBGF					•								•													•					
CARD Supporting Partners	BRAC		•	•							•							•								•						
O Suppor	WFP	•	•	•	•	•	•	•	•	•	•	•	•	•	•	•	•		•	•	•	•	•	•					•			
CARI	IMMI					•	•								•													•				
	CARD Secretariat	•																														
	WB	•	•	•	•	•	•	•	•	•	•	•	•	•	•	•	•	•	•	•	•	•	•	•			•					
	IFAD	•	•	•	•	•	•	•	•	•	•	•	•	•	•	•	•		•	•	•	•	•						•			
	AfDB		•	•	•	•	•	•	•		•	•	•	•	•	•	•	•	•	•	•	•	•	•								
ittee	FAO	•	•	•	•	•	•	•	•	•	•	•	•	•	•	•	•	•	•	•	•	•	•	•					•			
Members of CARD Steering Committee	NEPAD	•										•		•	•																	
RD Steeri	Africa Rice			•					•					•		•																
ers of CAI	IRRI																				•									•		
Membe	FARA						•																									
	AGRA	•		•			•										•				•											
	JIRCAS																								•							
	JICA	•	•	•	•	•	•		•			•		•	•	•			•	•	•	•	•	•	•							
	City	Nairobi	Kampala	Dar es Salaam	Kigali		Accra	Conakry	Abidjan					Abuja		Cotonou			Lusaka	Antananari	Maputo											
	Interview	<	•	•	•		•	•	•					•		•			•	•	•											
	Country	Kenya	Uganda	Tanzania	Rwanda	Ethiopia	Ghana	Guinea	Côte d'Ivoire	Gambia	Sierra Leone	Senegal	Togo	Nigeria	Burkina Faso	Benin	Mali	Liberia	Zambia	Madagascar	Mozambique	Cameroun	Democratic Republic of the	Central African Republic	Japan	Bangladesh	JSA	Sri Lanka	taly	Philippines	Thailand	Egypt
	Area	East	East	East	East			West			West			West	West	West					South	Central	Central	Central	Outside of Africa Japan	Outside of Africa Bangladesh	Outside of Africa USA	Outside of Africa Sri Lanka	Outside of Africa Italy	Outside of Africa Philippines	Outside of Africa Thailand	Outside of Africa Egypt

Figure 4: Target Institutions

# 2.4 Evaluation schedule

schedule called for a draft final report in early December and a final report in April2018. Following preparation of the draft final report, a The evaluation began in early June 2017. An inception report was created in late June and an interim report in late September. The research presentation was made at the CARD Steering Committee (SC) meeting in Kenya in December 2017.

		Work Items	2017/06		2017/08	2017/09	2017/10	2017/11	2017/12		2018/02		
Large category	Large category Middle onegory	Small category	5 12 19 26 3	3 10 17 24 31	7 14 21 28 4	11 18 25 2	9 16 23 30	6 13 20 27	4 11 18 25 1	1 8 15 22 29	5 12 19 26	5 12 19 26	2 9 16 23
M 0000	Milesto nes												
		0010 Kick-off meeting											
		0020 Television conference with CARD secretariat											
		1030 Inspection report meeting/report meeting to CARD domestic steering committees											
		0040 Interim report meeting											
		0050 Draft final report meeting											
		0070 Final report meeting	_										
1000 R	esearch pre	Research preparation											
	1100 H <sub>5</sub>	1100 Hypothesis set up									-		-
		1110 Hypothesis set up											
	1200	1120 Hypothesis review Develorment of research indicators list	-								-		
		[1210] Set research items and methods					_				_		-
		•											_
2000 D	Desktop Research	search											
	2100 Cc	2100 Collection of existing info											
		2110 Collect existing information from JICA											_
		Request for, obtaining and sorting requests for provision of information											
		to organizations sharing information with CARD secretariat									-		
	7700 Vd	Additional desktop research	1 3				1 1 1 1				3 1		-
		2210 Other desktop research (for target countries of interview)											
		[2220] Other desktop research (for target countries of questionnaire only)											
3000 O	uestionnain	Questionnaire @23 countries											
	3100 Se	of											
		3110 JICA interviews											_
		3120 Listing up & coordinating of contact points at survey targets											
	- 3	3120 Listing up, coordinating of contact points and decision on survey targets	_									_	_
	3200 Qu	Questionnaire design											
		Design questionnaire based on the results of 1200 and 2200 (for target											
		Darries constituenties becades the south of 1200 and 2200 (few towards											
		3220 Revise questionnaire based on the results of 1200 and 2200 (for larger countries of questionnaire only)											
	3300 On	Ouestionnaire survey											
		[3310 Send questionnaire (for target countries of interview)									-		
		3320 Follow up and collect results (for target countries of interview)											
		3340 Follow up and collect results (for target countries of questionnaire only)											
	3400 Or	Organizing research results											
		(3410 Tabulation (for target countries of interview)											_
		3420 Insertion into master research form for target countries of interview)											
		[3430 Tabulation (for target countries of questionnaire only)											
		3440 Insertion into master research form (for target countries of											
		questionnaire only)											

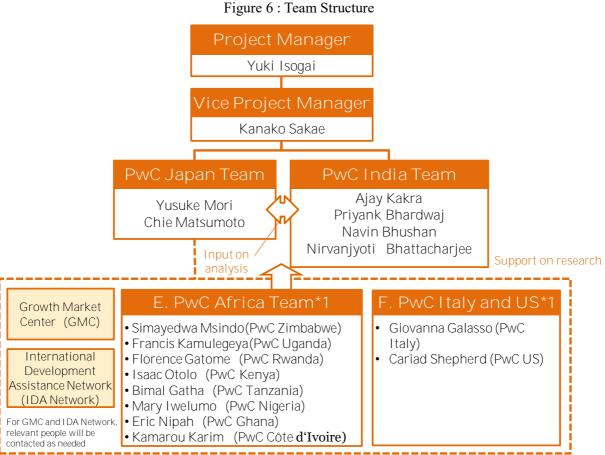
Figure 5: Evaluation schedule

		Work Items	2017/06	2017/07	2017/08	2017/09	2017/10	2017/11	2017/12	2018/01	2018/02	2018/03	2018/04
ateg	y Middle on	Small category	5 12 19 26	3 10 17 24 3	31 7 14 21 28	4 11 18 25	2 9 16 23 30	30 6 13 20 27	4 11 18 25	1 8 15 22 29	9 5 12 19 26	5 12 19 26	2 9 16 23
4000 I	Field Res												
	4100	Research items preparation											
	900	- 1											
	4700	Ξ	-										
		42.10 Appointment, bigsus, etc.											
	4300	臣	-										
		4310 Appointment, logistics, etc.											
		4320 Filed research											
	4400	臣											
	9600	- 1											
	4300	Analyzing research results accordance with the items in 1200	-								-		
5000 F	Recomm		-	-	-	-	-	 			-	-	
	5100	Organizing and analyzing achievement and challenges of CARD											
		5110 Assess performance of CARD initiative											
		1											
		1											
		- 1	_										
	5200	Organization and analysis of challenges of the recommendations for the CARD next phase	se										
		5210 Prioritize challenges and make recommendation about improvements,											
													-
0000	Keporting	NO VICTOR OF THE PROPERTY OF T											
	0100	Kick-off fell Armana Viele off masting											
		6110 Arrange N.ck-011 meeting					+						
		6120 Kick-off marting											
	6200	Inception r	-					-		-	-		-
											-		_
		620 Create Incention renort											
		6230 Incention report meeting											
		6240 Feedback on Inception report											
	6300	Inte											
		6320 Create Interim report											
		6330 Interim report meeting											
	0079	6.540 Feedback on Interim report	-	_			- - -			-	-		- -
	0400												
		6420 Create Draft final report											
		6430 Draft final report meeting											
		6440											
	6500	CARD SC											
		6510 CARD SC meeting	_										
						_	_	_			_		_
	0099	Final report											
		- 1	+	_			_						
		- 1											
		6630 Draft final report meeting					_						
1000	roject	Project management	-	-			-	-	-	-	-		-
	/100	Project management											
		7110 Progress management and problem management											
		12.0 (Willy immegation and construction	3 2		2 2 2				_		2 3		

Figure 5: Evaluation schedule

#### 2.5 **Team structure**

Ms. Isogai of PwC Japan is taking the role of Project Manager, with Ms. Sakae taking the role of Vice Project Manager. The complete team structure adopted is as shown in the following diagram.



<sup>\*1:</sup> Will ask for advice when necessary \*2: PwC Appointed firm in Ethiopia

		la!	Domestic				_	_	_		_		3.50	4.55	4.50	2.55	1.00	0.40	0.40	0.40	17.30		\	13	
	MM	Total	Locaal	09.0	1.77	0.27	2.40	1.03	0.83	0.43	08.0	8.13			_								_	25.43	
			Domestic		/		_	/	_				3.50	4.55	4.50	2.55	1.00	0.40	0.40	0.40	17.3		_	3	•
		FY2017	Locaal	09.0	1.77	0.27	2.40	1.03	0.83	0.43	08.0	8.13			_	_	_						_	25.43	
F		α	0									ital)									(total)				
		7										Local operations (subtotal)									Domestic operations (subtotal)			Total	
		Ц	n									ocal opera									mestic ope				
		-	4																		Do				
		2																							
		1	_										П		П	П	П	П	П	П					
		1.7	7	-	-		-	-							1	H			H  -						
		1	=												][										
		7											Ш		4  -	_	Ш	-	-						
_		α					F						${\mathbb H}$	HH	┪┝	$\mathbb{H}$	$\Pi$	-	<b>-</b>	4 -					
Personnel plan	7	7				•							╟		-U- -			╁	╙						
ne	FY2017	7	0																						
son	Ĺ	Ц	n																						
Per		D <sub>L</sub>	4																						
		Rating		2	4	3	4	33	c	33	4		2	4	n	4	33	3	3	4			tle)		
	[1 - ]   [35 V	ATIIIIation (nosition)		PwC Aarata	PwC Aarata	PwC Aarata	Support member		PwC Aarata	PwC Aarata	PwC Aarata	Support member		ubmission of reports, etc.	(indicated by the symbol " $\Delta$ " and the report title)										
-											ee												"∆" lodmbol		rations
		Name		Yuki Isogai	Kanako Sakae	Yusuke Mori	Chie Matsumoto	Ajay Kakra	Priyank Bhardwaj	Navin Bhushan	Nirvanjyoti Bhattachar		Yuki Isogai	Kanako Sakae	Yusuke Mori	Chie Matsumoto	Ajay Kakra	Priyank Bhardwaj	Navin Bhushan	Nirvanjyoti Bhattacharjee		Period for su	(indicated by th		sacited operations
		Duties		Project Manager/ Program evaluation 1	Vice Project Manager /Program evaluation 2		Program evaluation 4	Program evaluation 5	Program evaluation 6	Program evaluation 7	Program evaluation 8		Project Manager/Program	ger on 2	Program evaluation 3	Program evaluation 4	Program evaluation 5	Program evaluation 6	Program evaluation 7	Program evaluation 8				•	
- 1				0.0	9 2	0	ő	0	0	.0	9		0, E	0 5	0	0	0	0	0	0					

Figure 7: Detailed Personnel Plan

#### 2.6 Method of evaluation

The evaluation process is composed of five main steps.

The first step, **1000. Research preparation**, involves establishing hypotheses for success factors and challenges, contributions made, and other aspects related to 1) research on the achievements of CARD as an international initiative, and 2) research regarding the impact of CARD at the individual country level. At the same time, each aforementioned research area is broken down into specific questions and research indicators. The information collection method (desktop research and interviews with the offices in various countries, among others) is clearly defined for each research indicator.

In step **2000. Desktop research**, existing information from related institutions is collected and incorporated into the research indicators list created in step "1000. Research preparation". Following a data gap analysis, additional desktop research work is conducted to collect missing information, and the research indicators list is updated. After compiling information for one to two countries, the research indicators list is refined.

Step 3000. Questionnaire is carried out in the 23 CARD target countries. The updated research indicators list from the previous step is used as the basis for determining the questions to be included in the questionnaire. Questionnaires are sent to the target institutions identified in Section 2.3: Target countries and institutions, and the results are incorporated into the research indicators list.

**4000. Field research** is conducted in Kenya and in the 11 countries mentioned in Section 2.3: Target countries and institutions. Information that requires further elaboration and/or confirmation is identified based on the questionnaire results, and question sheets are prepared for each stakeholder who are to be interviewed. The target institutions for interviews would be the questionnaire targets. As in the previous steps, the research results are used to revise the research indicators list.

The results from the above research are used as inputs for Step 5000. Recommendations. In this step, information that is gathered through 1) research on the achievements of CARD as an international initiative and 2) research regarding the impact of CARD on the individual country level is used to organize and analyze the CARD initiative as well as country-level achievements and issues. This is used as the basis for recommendations regarding the activities and framework for CARD in the next phase, as well as issues to be addressed in order to implement the activities.

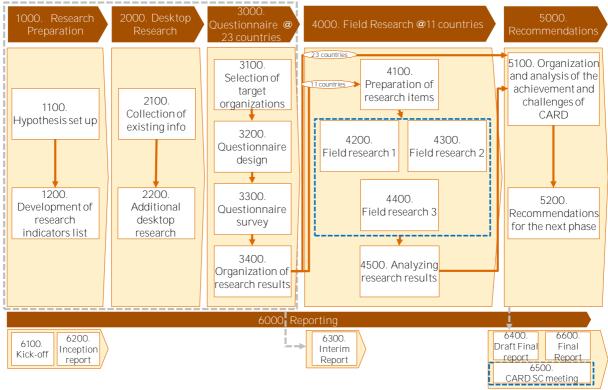


Figure 8: Method

#### 2.7 Limitations

#### 2.7.1. General limitations

In conducting this evaluation, it is essential to mention that at the time of establishment, CARD had not clarified the precise roles/responsibilities and activities of the CARD Secretariat as well as that of the CARD Supporting Partners.

Further, key indicators for the output, outcome, and impact of the intervention were not defined at the onset of the Initiative. Hence, results could not be measured against any preset indicator.

It is within this context that, on the country level, we assess the NRDS process as a framework and evaluate the progress (output), outcome, and impact of CARD activities within this framework. On the international initiative level, we evaluate the output, outcome, and impact of the information sharing that occurred at the initiative level.

<sup>\*</sup>Although there is no impact on the overall method, the information is organized, and the questionnaire-based research is first conducted for the 11 countries where field research has been conducted. Thereafter, these steps are applied to the 12 remaining countries.

# 2.7.2. Source of information<sup>10</sup>

According to the needs of the client, this evaluation depends on secondary data as its source of information. The questionnaires and interview requests were sent to all target countries and institutions identified above by e-mail, and followed up by phone calls to ensure a better response rate. These efforts yielded the following results in terms of information collection:

Table 2: Results of information collection

		Question	nnaire (*1)	)			Interviev			
		FP	SC Local/ others	SC HQ	Secreta riat	SSC	FP	SC Local/ others	SC HQ	Secreta riat
U	Others (Japan or Telephone) (*3)			16	2	7		2	6	10
	Benin	2	1				2	3		
2	Burkina Faso	3	3							
3	Cameroon	3	5							
	CAR	1	0							
5	Cote d'Ivoire	1	3				1	6	5	
6	DRC	4	1							
7	Ethiopia	1	2							
8	Gambia	1	1							
9	Ghana	3	5				2	9	1	
10	Guinea	2	2				2	6		
11	Kenya	5	2				3	2	1	1
12	Liberia	2	1							
13	Madagascar	1	9				7	7		1
14	Mali	1	1							
15	Mozambique	1	5				4	7		
16	Nigeria	3	3				2	6		
17	Rwanda	3	2				3	5		1
18	Senegal	2	5							
19	Sierra Leone	2	2							
20	Tanzania	4	3				6	9		
21	Togo	2	0							
22	Uganda	1	4				2	9		
23	Zambia	2	5				2	4	1	1
	Total	50	65	16	2	7	36	75	14	14
						140				139

<sup>\*1:</sup> The number of questionnaire responses. In some cases more than one respondents filled out one file.

<sup>\*2:</sup> The number of interviews: In a few interviews, multiple interviewees participated. Also in some cases the evaluation team had more than one interview with the same interviewees.

\_

<sup>&</sup>lt;sup>10</sup> PricewaterhouseCoopers Aarata LLC's work was limited to the specific procedures and analysis described herein and was based only on the information made available through January 16th, 2018. Accordingly, changes in circumstances after this date could affect the findings outlined in this Report.

\*3: Face-to-face meetings in Japan or conference calls.

Focal Point (FP): The respective countries' ministries of agriculture or research institutions.

SC Local: Local offices of the CARD SC members, Partner Organizations and other organizations in the rice sector.

SC HQ: Headquarters of the CARD SC members and Partner Organizations (focal points).

Secretariat: The CARD Secretariat in Kenya as well as CARD Consultants.

SSC: Organizations which supported the SSC training programs.

It must be noted that not all the stakeholders responded to our request, and the analysis of each country and the Initiative are limited by information that are available to us.

# 2.8 **Key definitions**

In consultation with the client, "Output", "Outcome", and "Impact" are defined as follows in this evaluation:

<u>Output</u>: Products that were generated due to the activities that were conducted by using the inputs allocated for the intervention.

<u>Outcome</u>: Short-term and medium-term effects of the interventions' expected outputs within the scope of CARD's roles and responsibilities presumed above (e.g. better coordination of projects in the rice sector).

<u>Impact</u>: Primary and secondary long-term effects produced by the intervention, directly or indirectly, and intended or unintended. "Quantitative impact" is impact that can be measured numerically (e.g. volume of rice production) whilst "qualitative impact" is that that cannot be measured as such (e.g. sensitization of stakeholders, formulation of NRDS in other countries).

# 3. Structure of CARD and input

# 3.1 Organizational structure

The main stakeholders of CARD are CARD Supporting Partners (SC members and Partner Organizations) and Sub-Saharan African rice-producing countries. CARD's organizational structure consists of General Meeting, Steering Committee, and Secretariat bodies.

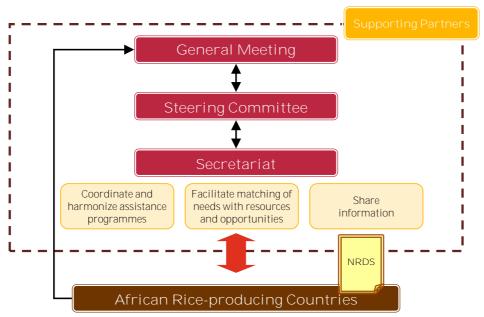


Figure 91: Organization Structure

#### 3.2 Stakeholders

#### 3.2.1. General Meeting

The General Meeting is the highest decision-making body for CARD and is attended by representatives of CARD Supporting Partners (SC members and Partner Organizations) and member countries to discuss all aspects of the implementation of CARD. Interested non-member organizations/institutions are invited to the meetings as observers. In principle, General Meetings are held every two years, but until the 4<sup>th</sup> General Meetings they were held annually with the aim of establishing concrete initiative activities and ensuring momentum.

The administrative costs of General Meetings are financed from the CARD Secretariat budget (JICA finances the Secretariat) and voluntary contributions from CARD Supporting Partners. CARD Supporting Partners bear the travel and other costs of their own representatives at the meetings.

#### 3.2.2. **Steering Committee**

The CARD Steering Committee (SC) was established to discuss the operation and management of CARD. CARD SC meetings are usually held once a year in order to share information about the status of CARD activities and to approve annual work plans, budgets, and membership. Meetings are attended by executive representatives of CARD SC members and Partner Organizations which are approved as observers.

#### 3.2.3. Steering Committee members and Partner Organizations (CARD Supporting Partners)

#### **Steering Committee members and Partner Organizations**

The 11 members of the Steering Committee are JICA, AGRA, FARA, Japan International Research Center for Agricultural Sciences (JIRCAS), the International Rice Research Institution (IRRI), AfricaRice, NEPAD, the Food and Agriculture Organization (FAO), the African Development Bank (AfDB), the International Fund for Agricultural Development (IFAD), and the World Bank (WB). In addition to these members, organizations such as the International Water Management Institute (IWMI), the World Food Programme (WFP), Building Resources across Communities (BRAC), and the Bill & Melinda Gates Foundation (BMGF) participate in CARD-related meetings as Partner Organizations.

Broadly, such partners are expected to play a role in the following areas:

Development banks: provide funds to projects that implement NRDS and sub-sector strategies

Implementing agencies: implement projects that contribute to CARD goals

Research institutions: provide technical knowledge

#### **Process Assistance Organizations**

In each member country, CARD has designated one SC member's field office as a Process Assistance Organization (PAO) in order to ensure the smooth implementation of the initiative. Initially, JICA functions as the PAO for CARD in 19 member countries11 and AfricaRice assumes this role in the remaining 4 countries.<sup>12</sup>

PAOs are tasked with the following functions:

Support timely and efficient communication between the CARD Secretariat and

<sup>&</sup>lt;sup>11</sup>Cameroon, Ghana, Guinea, Kenya, Madagascar, Mali, Mozambique, Nigeria, Senegal, Sierra Leone, Tanzania, Uganda, Benin, Burkina Faso, Democratic Republic of Congo, Ethiopia, Liberia, Rwanda, and Zambia. <sup>12</sup> Cote d'Ivoire, Central African Republic, Gambia, Togo

- taskforces and function as the formal communications channel for the CARD Secretariat as necessary.
- (2) Provide advice and support necessary for the timely and efficient execution of actions by taskforces.
- (3) Provide in-country logistical support to CARD missions (e.g. travel-related assistance for CARD Secretariat staff/CARD Consultants)
- (4) Provide technical support to taskforces for the development and implementation of the NRDS (if possible)

#### 3.2.4. CARD Secretariat

The CARD Secretariat aims to ensure the smooth implementation of CARD and is located at AGRA headquarters in Nairobi, Kenya.

CARD Secretariat staff members consist of a general coordinator, a technical coordinator, supporting staff, and consultants. In the past, staff from CARD SC members were seconded to the Secretariat. However, current coordinators have been dispatched by JICA, which provides financial contributions towards the administrative costs of the Secretariat.

A broad definition of the CARD Secretariat's tasks was provided in the "Management and Operational Guidelines of CARD", but this lacked clarity. In reality, its roles and responsibilities have been determined and clarified as the initiative was implemented.

Based on the actual tasks that were carried out, we have assumed the CARD Secretariat to have two main roles and responsibilities, which are support for: 1) the NRDS process at the individual country level (strategy document formulation, gap analysis and concept note creation, lobbying for funding and project formulation); and 2) information sharing and partnership forging at the initiative level (through General Meetings, SC meetings, seminars, etc.)

#### 3.2.5. Twenty-three member countries

At the 1<sup>st</sup> General Meeting held in October 2008, 21 countries were selected as Group 1 and Group 2 member countries based on the importance of rice and the track record of donor cooperation in the rice sector in each country. At the 3<sup>rd</sup> SC meeting held in November 2009, Ethiopia and Zambia joined the Group 2 countries, bringing the total membership of the two groups to the current figure of 23.

#### Group 1

Cameroon, Ghana, Guinea, Kenya, Madagascar, Mali, Mozambique, Nigeria, Senegal, Sierra Leone, Tanzania, Uganda

#### Group 2

Benin, Burkina Faso, Central African Republic (CAR), Côte d'Ivoire, Democratic Republic of Congo (DRC), Liberia, Rwanda, Gambia, Togo, Ethiopia, Zambia

Group 1 countries commenced the NRDS process in November 2008 and are countries where rice is relatively important in the country as well as the region. Group 2 countries began the NRDS process in December 2009,<sup>13</sup> taking into consideration the lessons learnt from Group 1 countries.

# 3.3 Input from stakeholders

Input from stakeholders can be summarized as follows.

Table 3: Input from stakeholders

Stakeholders	Purpose	Human resources	Funding
SC members	General	- Focal point at HQ	- Funding for rice projects
and Partner		- Officers for rice projects	
Organizations	GM and SC	- Representatives	- Traveling costs
	Secretariat	- Staff (secondment)	- Administrative costs
		*Currently only applicable to JICA	*Currently only applicable to JICA
	Training	- Instructors	- Administrative costs
Member	General	- Focal point	- Funding to organize rice
countries		- Taskforce members	committees (depending on
		- Officers for rice projects	the country)
			- Funding for rice projects
	GM	- Representatives	
Secretariat	General	- (Coordinators)	- Traveling costs
		- Assistants	- Funding for websites
		- Consultants	- Funding for activities in
			each country (workshops,
			etc.)
	GM and SC		- Traveling costs
			- Administrative costs

-

<sup>&</sup>lt;sup>13</sup> Formally, CARD activities stated in May 2009 following the 3<sup>rd</sup> General Meeting.

# 4. Output, outcome, and impact at the country level

# 4.1 Overview of CARD promotion at the country level

#### **NRDS Process**

The NRDS process provides the basis for the promotion of CARD in each country. The CARD Secretariat assists the NRDS taskforce in each country in carrying out the following steps of the "NRDS Process": 1) NRDS formulation and launch (and updating); 2) Gap analysis, prioritization, and concept note formulation; 3) Lobbying for funding; and 4) Implementation.

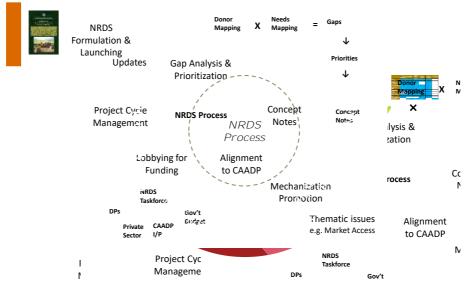


Figure 10: NRDS Process

Source: CARD Secretariat, "General Progress of the CARD Initiative" – Presentation material from TICAD VI Side Event on CARD on August 25th, 2016

#### 1) NRDS formulation and launch (and updating)

Each member country is responsible for the creation of the NRDS, a strategy document that details the roadmap for achieving the goals of the CARD initiative. To facilitate this process, a CARD focal point and taskforce are appointed by the government. The taskforce functions as the coordination point for different ministries, value chain actors, and other rice development stakeholders.

Discussions are undertaken in both regular taskforce meetings as well as in "Working Weeks" (intensive workshops, each of which is usually held over a week). The ideas collectively agreed upon by the taskforce during the "Working Week" for NRDS are drafted into a zero draft by either the taskforce members or the CARD Consultant. Through an internal feedback process between the CARD Secretariat and taskforce, a more refined version of the NRDS is developed.

Each country finalizes, validates, and approves the NRDS according to its own process.

CARD support is mainly provided through "working weeks" financed by CARD (the number of "working weeks" depends on the needs of each country). CARD's main activities with regard to this stage are: provision of working tools (such as NRDS templates), discussion facilitation, sharing of experiences from other CARD member countries, technical backstopping, linking taskforces with resource persons, collecting technical input/comments from CARD SC members for the draft strategies, and assisting the actual writing of the NRDS as necessary.

In drafting the NRDS, the CARD Secretariat does not push specific ideas, always prioritizing government ownership in the process.

# 2) Gap analysis, prioritization, and concept note formulation

After the NRDS has been formulated, the government identifies gaps in intervention. Using the Subsector/Intervention Elements Matrices (SIEM), the CARD Secretariat encourages the taskforce to discuss existing and needed interventions.

In the SIEM, different sub-sectors are vertically listed, with different intervention elements (types of assistance) listed horizontally. Possible interventions can be mapped in one or more of the sub-sectors. The four CARD approaches can also be understood in terms of this matrix. The approach by Agro-Ecology primarily covers the upstream part of the value chain, while the Value Chain Approach covers the entire value chain all the way to the downstream part. The Capacity Development Approach is understood as corresponding to E. Human resource capacity of the intervention elements, which overlaps with part of the South-South Cooperation Approach covering C. Provision/support, D. Information and knowledge, and E. Human resource capacity.

#### **Intervention Elements**

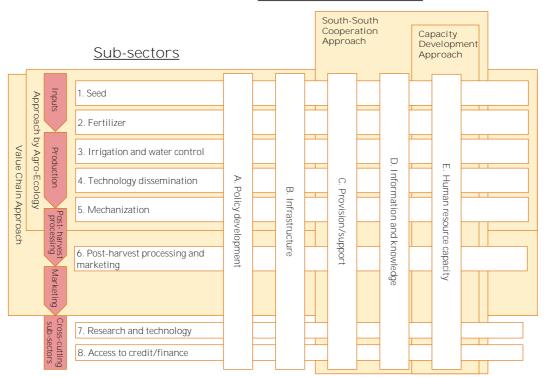


Figure 11: Sub-sectors/Intervention Elements

When existing and needed interventions are separately mapped and the two matrices are superimposed, gaps in intervention can be identified. Priorities are then assigned for these interventions.

After prioritization, governments formulate concept notes according to the identified gaps and priorities.

The CARD Secretariat provides facilitation and technical backstopping support to the taskforce during a "Working Week". In the past, there was one "Working Week" for gap analysis and another for concept note formulation; however, since 2012 these two "Working Weeks" have been merged into one.

#### 3) Lobbying for funding ("fund matching")

Funds for the concept notes are expected to be sourced from the government's own budget or from development partners. CARD does not provide any direct funding.

Broadly, there are two ways projects are formulated:

(1) Present the concept notes, developed by the taskforce, to donors and fine-tune them based

on the needs of each donor. Since donors usually have their own development assistance strategies, it is rare for them to accept government-developed concept notes without any revision. The fine-tuning process can involve selecting and focusing on a specific part of the concept note or grouping several concept notes together to create one project.

(2) Search for donors in advance and ask about their interest in providing cooperation in the rice sector, then create a concept note for that specific donor based on the area on which the donor is focused and create projects (this is regardless of whether the area selected by the donor matches government-identified priority areas).

CARD Secretariat staff and CARD Consultants support taskforce members by researching the development partners, visiting development partners' offices, and planning the fund matching process jointly. Prior to carrying out these activities, the CARD Secretariat obtains permission/approval from high ranking officials from the ministry in charge of CARD, as fund mobilization and resource allocation are sensitive matters.

#### 4) Implementation

Implementation is expected to be carried out on the government's initiative. The CARD Secretariat oversees implementation mostly through visiting/resident CARD Consultants; tracking the status of projects in the rice sector, including CARD-labeled projects; and providing assistance in response to requests from the government.

#### **Sub-sector strategies**

Whilst NRDS is an overarching strategy that covers the whole rice value chain, CARD stakeholders agreed that focused thematic support for certain sub-sectors would be beneficial for furthering the CARD initiative. In this context, CARD has commenced providing assistance for mechanization and rice seed sub-sectors.

For mechanization, CARD began support in January 2010 with the establishment of an advisory committee for formulating principles for mechanization support in Africa. Field research was conducted in Senegal, Ghana, Tanzania, and Uganda, and study sessions and opinion exchanges were facilitated. In February and November 2012, CARD hosted a workshop on mechanization in Nairobi, inviting NRDS taskforce members and CARD focal points from Senegal, Tanzania, Uganda, Rwanda, Madagascar, Cameroon, and Mali—essentially kick-starting mechanization strategy support in member countries.

With regard to rice seed, CARD launched the "Pilot Initiative for Improved Rice Seed Sector in CARD Countries" in 2013. 10 member countries<sup>14</sup> were initially selected as pilot countries, and this was later scaled up to remaining countries.<sup>15</sup>

The process and type of support provided by CARD mirror that detailed in the "NRDS process" section above.

#### "CARD-labeled projects"

At the onset of the CARD initiative, the only indicator established was an impact indicator: "Production volume of rice". However, as the implementation of NRDS progressed, there was an increasing need to clearly understand and demonstrate the contributions CARD is making towards member countries' rice production growth. Following the 5th CARD General Meeting in February 2013, the concept of "CARD-labeled projects" was introduced and the number, budget, coverage, and number of beneficiaries of "CARD-labeled projects" became output indicators for CARD.

According to the CARD Secretariat, a "CARD-labeled project" is broadly defined as a project that refers to the issues identified in the NRDS. Narrowly, it is defined as a project, the formulation of which was influenced by the NRDS, sub-sector strategies, and/or concept notes, developed with the support of CARD.

This in itself defines one of the activities of the CARD Secretariat, which is to assist CARD member countries to increase their number of CARD-labeled projects while at the same time stocktaking CARD-labeled projects.

<sup>&</sup>lt;sup>14</sup> Burkina Faso, Cameroon, Côte d'Ivoire, Ghana, Guinea, Madagascar, Nigeria, Senegal, Tanzania, and Uganda
<sup>15</sup> Benin, DRC, Ethiopia, Gambia, Kenya, Liberia, Mali, Mozambique, Rwanda, Sierra Leone, Togo, Zambia

The following sections describe the output, outcome, and impact of CARD at the country level in respective 23 countries.

# 4.2 Group 1: Cameroon

# 4.2.1. Context/background

# **Basic Information of the country**

Republic of Cameroon				
Exchange rate (2017) <sup>16</sup>	603.161 XA	AF=1USD		
Land <sup>17</sup>	475,440 sql	km		
Population (2016) <sup>18</sup>	24,360,803			
Climate <sup>19</sup>	Varies with	terrain from tropical		
	along coast	to semiarid and hot in		
Languages <sup>20</sup>	English, Fre	ench, 24 major African roups		
Ethnic Groups (2014 est.) <sup>21</sup>		Cameroon Highlander	rs, Eq	uatorial Bantu, Kirdi, Fulani,
		Northwestern Bantu, E	Eastern	Nigritic
Per capita GDP (2017) 22		1217.048 USD per capita		
Per capita GDP Growth rate	$(2017)^{23}$		3.7	%
Population growth rate (2016	6) <sup>24</sup>		2.58	%
Age composition of populati	on	0-14 years: 42.6%		
$(2016 \text{ est.})^{25}$		(male 5,228,047/femal	le 5,149	9,228)
		15-24 years: 19.55%		
		(male 2,393,598/femal		
		,	male 3	,762,054/female 3,718,266)
		55-64 years: 3.97%		
		(male 471,306/female		(2)
		65 years and over: 3.18		0)
	26	(male 360,386/female		<u> </u>
Population % between 15-54	years <sup>26</sup>		50.26	%

Oanda <a href="https://www.oanda.com/lang/ja/currency/converter/">https://www.oanda.com/lang/ja/currency/converter/</a> (31st July 2017)
 CIA (Central Intelligence Agency) "The World Factbook"
 Ibid.

 <sup>19</sup> Ibid.
 20 Ibid.
 21 Ibid.

<sup>&</sup>lt;sup>22</sup> IMF

<sup>&</sup>lt;sup>23</sup> Ibid.

<sup>&</sup>lt;sup>24</sup> CIA (Central Intelligence Agency) "The World Factbook" <sup>25</sup> Ibid.

<sup>&</sup>lt;sup>26</sup> Ibid.

Unemployment rate (both sex, age15+) (2016) <sup>27</sup>	4.6	%
FDI Inflow (2015) <sup>28</sup>	694	Million USD
Internet penetration (% of Individuals using the Internet) (2015) <sup>29</sup>	20.68	%
Mobile penetration (Mobile-cellular telephone subscriptions) (2015) <sup>30</sup>	71.85	%
Consumer Price Index growth (1960-2016) 31	2.06	

#### Information on the country's rice sector

#### Level of rice demand

Rice is the staple food for both rural and urban populations in Cameroon. The national demand for rice was estimated to be at 300,000 tons in 2009.<sup>32</sup> With increasing urbanization, rice consumption will increase accordingly both in the urban areas for ease of cooking, among others, and in the rural areas due to the aging populations there.<sup>33</sup> Nonetheless, the annual per capita consumption of rice remains below 30 kg per inhabitant on average, due to the diversity of staple foodstuff consumed in Cameroon.<sup>34</sup>

#### The importance of rice for the economy and food security

Agriculture is an important economic sector for Cameroon from the perspectives of employment and production, as well as a strategic crop for fighting hunger. The annual national production of rice was estimated to be approximately 100,000 tons of paddy grown on 14,000 ha of land at the time of NRDS finalization in 2009, while Cameroon has been spending large amount of money (more than 200 million dollars) per year on rice imports. Rice imports are growing despite the increase in national production.<sup>35</sup>

It was estimated that the number of people who were economically dependent on rice growing activities was 180,000.<sup>36</sup> Among them, about 145,000 farmers have been involved in producing rice, which were mainly exported to neighboring countries (Nigeria, Chad and CAR), with 27,000

<sup>31</sup> AFDB Socio Economic Database

<sup>&</sup>lt;sup>27</sup> ILO STAT (http://bit.ly/2oIwFux)

<sup>&</sup>lt;sup>28</sup> Worldbank World Development Indicators, 27/4/2017 update

<sup>&</sup>lt;sup>29</sup> ITU Country ICT Data (until 2015)

<sup>30</sup> Ibid.

<sup>&</sup>lt;sup>32</sup> National Strategy for Rice Growing in Cameroon – (Milling) III, March 2009.

<sup>&</sup>lt;sup>33</sup> The aging index (the number of persons 60 years old or over per hundred persons under age 15) in Cameroon was 13.0 in 2000 but is estimated to become 16.9 in 2025 and 45.2 in 2050. (United Nations Department of Economic and Social Affairs Population Division "World Population Ageing: 1950-2050", 2002)

<sup>&</sup>lt;sup>34</sup> Questionnaire for Country Focal Point (Ministry of Agriculture of Rural Development), Sep. 2017and National Strategy for Rice Growing in Cameroon – (Milling) III, March 2009.

<sup>35</sup> Ibid.

<sup>&</sup>lt;sup>36</sup> National Strategy for Rice Growing in Cameroon – (Milling) III, March 2009.

households and 3000 other players such as agricultural workers, business people, retailers, haulers, husking machine operators, suppliers of inputs and sellers of packaging material, among others.<sup>37</sup>

#### Positioning of rice development and NRDS within priority policies

Due to its importance as a consumer good and also an economic sector in Cameroon, rice is increasingly being mentioned in the documents and speeches of the President and other prominent figures as a priority trade area in which the State will have to invest. The CARD focal point is also in charge of CAADP, and therefore the connection between NRDS and the CAADP document is considered strong.

#### Authorization status of NRDS

The NRDS was validated in 2009. Many of the finished projects and the ongoing projects put in place since 2008 for rice development are based on the NRDS and thus that document has been referred to by the stakeholders.

### Existence of champions such as high-ranking ministry officials who support NRDS

Strong government commitment has been shown by creating a special unit for rice development and allocating additional budget in the sector. Indeed, due to the country's economic difficulties and agroecological opportunities, the highest authorities in the country have quoted that rice is the top crop to cultivate. Also the state has set up companies involved mainly in the production of rice or the exclusive control of rice producers or the management of rice-growing areas.

#### Government structure for NRDS implementation

The Chef de cellule des projet et program, Ministry of Agriculture and Rural Development (MINADER) is the focal point. MINADER is the lead agency for the implementation of the NRDS because it undertakes planning for government-related work and is responsible for agriculture development programs. However, the ministries in charge of research, economy, trade, small and medium-sized businesses and industries are involved in the said actions within a steering committee framework.

-

<sup>&</sup>lt;sup>37</sup> Ibid.

## 4.2.2. **Output**

## **Status of the NRDS process**

		Status	Support by CARD
Α	A-1 Formulation and launch	Done  • The NRDS was developed and approved in March 2009, which was led by the Ministry of Agriculture and Rural Development.	assistance through working weeks, including the provision of tools (NRDS
z	A-2 Gap analysis& prioritization and concept note	Priority areas were identified and the task force members have developed concept notes.	template and SIEM matrix) The CARD consultant gave assistance in developing concept notes.
NRDS	A-3 Lobbying for funding and project formulation	In progress  • Some projects are drawn up with development partners, and emerged including PRODERIP, FPRIA, FAO Rice, RICE C2D and other initiatives.	Assist the focal point in going to donors with concept notes as needed.
	A-4 Implementation	<ul> <li>There are 6 CARD-labeled projects in Cameroon.</li> <li>5 projects have been implemented and 1 projects are in the negotiation phase.</li> <li>The Rice desk, the Rice Steering Committee, and the Technical Committees are promoting implementation.</li> </ul>	The CARD consultant would visit the government for specific tasks as needed.
В	Rice seed strategy	In progress • The seed strategy was developed in 2013. • Concept notes are formulated.	The CARD consultant provided technical assistance with the development of seed strategy and concept notes.
C	lechanization strategy	<ul> <li>The focal point and task force have just finished drawing up the mechanization strategy, and they have developed concept notes. But the strategy was not approved yet.</li> <li>Projects in regard to mechanization are yet to be implemented.</li> </ul>	The CARD consultant provided technical assistance with the development of the mechanization strategy and concept notes.

Figure 12 : Status of NRDS Process in Cameroon

## List of CARD-labeled projects

These CARD-labelled projects are/were implemented in Cameroon according to the CARD Secretariat.

Table 4: List of CARD-labeled projects in Cameroon

Name of the Project		OII	Modali ty		(Sub- Sector)		Outputs/Activities
Project for Mechanized Complex Dept. for Irrigated Rice Cultivation of Centre Region in CMR	rural Commun	2014	Grant		Quality Improve ment		Training on the mechanization on rice cultivation is provided Equipment for mechanization is disseminated
Upland Rice Development of the Tropical Forest Zone in Cameroon (PRODERiP)	JICA	2011- 2016	Techni cal Cooper ation	million JPY	Dissemin	East and South region	1) Upland rice varieties and cultivation techniques for extension are identified by experiments in the project farm. 2) Various layers of government officers and extension officers for promotion of upland rice cultivation are trained. 3) Upland rice cultivation is promoted mainly in the pilot areas of the 3 regions through dissemination activities by key farmers, extension officers and staff of local office of MINADER. 4) Post-harvest techniques at the farm level are improved in the advanced pilot areas.
Enhancement of Nat Agriculture Extension Sces for Nat Food Security	KAFACI /Rural DVt Administ ration of Korea	2016	Grant		Technolo gy, Dissemin ation, Quality Improve ment		Training on rice technology cultivation and extension services are provided
Project for the Upland Rice and Irrigation Rice Development		2021	Cooper ation	million USD	Control, Access to Inputs	East, South and Northern west regions	(i) The production of high quality rice seed increased in the subject area; (ii) Farmers that grow and consume dry-land rice increased in the subject area: central, southern, and eastern state.; (iii) The irrigated hydroponics technology of farmers improved in UNVDA controlled irrigation development area; (iv) Harvesting of the rice for marketing and post-harvest processing technology will improve in UNVDA's controlled irrigation development area.
Component of the Agricultural Competitiveness Project (PACA): Study on the Suitability of Agricultural Equipment for Types of Crops and Agro-Ecological Zones		Compl eted			Technolo gy, Dissemin ation, Quality Improve ment		Agricultural mechanization is adapted to different crops
Training Center on Mechanization		phase	Techni cal Cooper ation		Quality Improve ment		Improvement of productivity, improvement of post-harvest techniques

#### **Intervention areas**

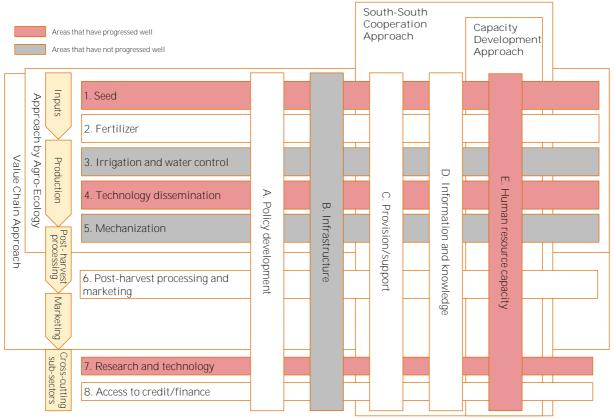


Figure 13: Intervention Areas in Cameroon

The government officials understand that the introduction of high yielding varieties resulted in the improvement of <u>1. Seed</u> production sector. Through various projects, <u>E. Human resource capacity</u> <u>development</u> was also provided for operators in seed selection and growth techniques. The capacity development was not limited to seed production. <u>4. Dissemination of good practices</u> was successfully conducted for outreach workers, farmers, and rice cultivation development planners.

However, <u>5. Mechanization</u> showed little progress, because the drawing-up of the mechanization strategy was set aside in favor of seed growth. That said, the CARD focal point and task force have just finished drawing up the mechanization strategy. Specific projects regarding mechanization are yet to be implemented. Also, the development of <u>B. Infrastructures</u> for <u>3. Irrigation and water control</u> is progressing less rapidly due to the heavy investments required for its financing.

#### **4.2.3. Outcome**

#### **Human resource development**

The CARD initiative has enabled capacity building for several national policy makers in the planning of rice development, seed production, paddy production and processing. In addition, outreach projects developed under the NRDS have made it possible to transfer this acquired knowledge from the officials of the Ministry of Agriculture to farmers at the grass-roots level.

Also, CARD's General Assembly meetings were an opportunity for African country representatives to exchange knowledge and insights with each other on developing rice cultivation.

#### Project formulation and implementation

#### Contributions to increase in rice sector projects funded by the government and donors

Before the NRDS, there were fewer rice projects. Today, there are some that have emerged such as the PRODERIP, FPRIA, FAO Rice, RICE C2D and other initiatives. The CARD initiative has made the support by development partners for projects possible.

#### Contributions to efficient, effective, and strategic project formulation

The process of NRDS development has helped the country focal point and task force in prioritizing interventions. When public resources are given as a subsidy to state-owned companies involved in the rice sector, the said country stakeholders will ensure that the activities financed are those that are NRDS priorities and that these are accounted for in the company records.

#### Contribution of the CARD focal point in promoting projects

The focal point is a stable position and this has led to the development of interpersonal relationships with the focal points of other institutions. The focal point's involvement in the general planning of national agricultural development has helped to include rice cultivation development in national policy and strategy documents, provide multiple training courses for executives within the framework of the CARD initiative. The focal point plays an important role in continuing to advocate for rice development.

#### Contributions to correlative improvements and timing adjustments between governments and donors

Although little collaboration exists among the ongoing rice projects in the country, the establishment of a specific and independent technical secretariat for the implementation of all matters relating to rice was a contribution to the correlative improvements.

## 4.2.4. Impact

## **Quantitative** impact

Table 5: Production, consumption, and self-sufficiency of rice in Cameroon

(1000MT)	2008	2009	2010	2011	2012	2013	2014	2015	2016	2017
Production of rice (paddy) FAO <sup>38</sup>	72	135	153	174	182	194	153	278	278	359
Production of rice (paddy) USDA <sup>39</sup>	71	135	152	175	183	194	203	203	183	183
Production of rice (milled) USDA <sup>40</sup>	45	85	96	110	115	122	128	115	115	115
Consumption of rice (milled) USDA <sup>41</sup>	345	385	446	510	640	672	628	615	635	655
Self-sufficiency of rice <sup>42</sup>	13.0%	22.1%	21.5%	21.6%	18.0%	18.2%	20.4%	18.7%	18.1%	17.6%

Table 6: Production targets of rice in NRDS

(1000MT)	2008	2018
Irrigation fed 43	50	165
Rain fed 44	30	698
Flooded Valley 45	20	105
Total	100	968

### Qualitative impact

Increased sensitization of the government, donors, and other stakeholders

The Secretariat has helped raise awareness around the challenges of rice development.

### 4.2.5. Success factors and challenges

#### **Success factors**

#### **■**Government

#### Government structure for implementation

The establishment of a streamlined and effective NRDS implementation structure which comprises the Rice Desk, the Rice Steering Committee, and the Technical Committees has contributed greatly to

<sup>&</sup>lt;sup>38</sup> FAO STAT database "Crops" (http://www.fao.org/faostat/en/#data/QC) 10/1/2018 update

<sup>&</sup>lt;sup>39</sup> Calculated based on United States Department of Agriculture (USDA) PSD online database "Grains" 8/10/2017 update

 $<sup>^{\</sup>rm 40}$  USDA PSD online database "Grains"  $\rm \tilde{8}/10/2017$  update

<sup>(</sup>https://apps.fas.usda.gov/psdonline/app/index.html#/app/downloads?tabName=default)  $^{41}$  lbid.

<sup>&</sup>lt;sup>42</sup> Calculated based on USDA PSD online database "Grains" 8/10/2017 update

<sup>43</sup> Supra note 32
44 Ibid.

<sup>45</sup> Ibid.

successful project formulation and implementation. In fact, the above structure is the Ugandan model which has been adopted by Madagascar and Ghana with some modification.

### Continuity of CARD focal point /taskforce/high-ranking officials

The national focal point is a stable position, and this has led to the development of interpersonal relationships with the focal points of other institutions.

#### **■**CARD Secretariat

#### Provision of personnel

The CARD Secretariat has a regular presence in the field, and with the support of its consultants, activities are being carried out well.

### Challenges

#### **■**Government

#### Financial resources

The CARD focal point stated that the government is well aware that rice is in great demand, but paradoxically does not provide the resources needed for its development. Also, advocacy for the allocation of more resources to implement the NRDS during the preparation of the ministry's budget has sometimes been seen to be a personal interest of the focal point.

## 4.3 Group1: Ghana

## 4.3.1. Context/background

## **Basic Information of the country**

Republic of Ghana					
Exchange rate (2017) <sup>46</sup>	4.17 GHS=1USD				
Land 47	238,533 sql	km			
Population (2016) 48	26,908,262	\			
Climate <sup>49</sup>	Tropical; w	arm and comparatively	Q.		
	dry along s	outheast coast; hot and			
	humid in so	outhwest; hot and dry			
	in north			The state of the s	
Languages <sup>50</sup>	English, As	ante, Ewe, Fante,			
	· ·	ng), Dagomba,			
		agarte (Dagaba),		a de la companya de l	
	Kokomba A	Akyem, Ga			
Ethnic Groups (2010 est.) 51		Akan, Mole-Dagbon, Ewe, Ga-Dangme, Gurma, Guar			
D : GDD (2015) 52		Grusi, Mande			
Per capita GDP (2017) 52	(a.a.t.=), 52	*		USD per capita	
Per capita GDP Growth rate	(2017) 33	5.8 %			
Population growth rate (2016	5) <sup>54</sup>		2.18	%	
Age composition of populati	on	0-14 years: 38.2%			
(2016 est.) <sup>55</sup>		(male 5,164,505/female 5,113,185)			
		15-24 years: 18.66%			
		(male 2,498,185/female 2,522,353)			
		25-54 years: 34.05%			
		(male 4,445,321/female 4,716,311)			
		55-64 years: 4.91%			
		(male 642,984/female 678,784)		(4)	
		65 years and over: 4.19%			
		(male 520,589/female 606,045)			
Population % between 15-54		52.71	%		
Unemployment rate (both set (2016) <sup>57</sup>	x, age15+)		5.9	%	

<sup>46</sup> Oanda https://www.oanda.com/lang/ja/currency/converter/ (31st July 2017)
47 CIA (Central Intelligence Agency) "The World Factbook"
48 Ibid.
49 Ibid.
50 Ibid.
51 Ibid.
52 IMF
53 Ibid.
54 CIA (Central Intelligence Agency) "The World Factbook"
55 Ibid.
56 Ibid.
57 ILO STAT (http://bit.ly/2oIwFux)
42.

FDI Inflow (2015) 58	3,192	Million USD
Internet penetration (% of Individuals using the Internet) (2015) <sup>59</sup>	23.48	%
Mobile penetration (Mobile-cellular telephone subscriptions) (2015) <sup>60</sup>	129.74	%
Consumer Price Index growth (1960-2016) <sup>61</sup>	7.92	

## Information on the country's rice sector

#### Level of rice demand

Cassava and maize used to be two major important crops, but rice has become the second-most important food staple after maize<sup>62</sup>. Rice consumption keeps increasing as a result of population growth, urbanization and changes in consumer habits. Per capita consumption has increased from 17.5 kg in 1999-2001 on average to 22.6 kg in 2002-2004 on average and about 35 kg in 2015-2016.<sup>63</sup> The same trend is expected to continue, and it was estimated that the figure reaches 63.0 kg by 2018.<sup>64</sup> In fact, rice is becoming a regular meal for Ghanaians. Most consumers are choosy and prefer long-grain perfumed rice with good taste and good appearance, and with whole grains.<sup>65</sup>

#### The importance of rice for the economy and food security

Rice has become the second most important food staple in the country. Rice is cultivated in Ghana both as a food crop and a cash crop. Since Ghana depends largely on imported rice to make up for the deficit in domestic rice supply, the government is trying to increase production in the country to match the growing demand. On the average, annual rice import is about 500,000 MT which represents about 50% of the consumption. 66 According to the CARD focal point, the import bill is currently in the range of USD 300-350 million annually which is a substantial loss of foreign currency. 67

## Donors' interest in rice development

There is increasing rice demand and with rice being one of the main food security crops in Ghana, most development partners including the government attaches a great importance to rice. Development partners working in rice sector include AfDB, WB, AFD, USAID, JICA, FAO, IFAD,

<sup>61</sup> AFDB Socio Economic Database

<sup>&</sup>lt;sup>58</sup> Worldbank World Development Indicators, 27/4/2017 update

<sup>&</sup>lt;sup>59</sup> ITU Country ICT Data (until 2015)

<sup>60</sup> Ibid.

<sup>&</sup>lt;sup>62</sup> Presentation of the inception report by the focal point at the training in JICA Tsukuba, Japan. Ghana Shared Growth and Development Agenda (GSGDA) II 2014-2017 emphasizes investment in the development of rice and maize. Furthermore, maize, rice, soybeans, sorghum and vegetables were selected as priority crops for the new campaign "Planting for Food and Jobs."

<sup>63</sup> Republic of Ghana, Ministry of Food and Agriculture, "National Rice Development Strategy", February 2009.

<sup>&</sup>lt;sup>64</sup> Oxford Business Group "Rice farming in Ghana changes with policy initiatives and production trends," (accessed 23/11/2017)

<sup>&</sup>lt;sup>65</sup> Presentation of the inception report by the focal point at the training in JICA Tsukuba, Japan.

<sup>66</sup> Calculated based on United States Department of Agriculture (USDA) PSD online database "Grains" 8/10/2017 update. (2008-2017)

<sup>&</sup>lt;sup>67</sup> An average of USD 200 million between early 1990s and 2004 (Ghana National Rice Development Strategy).

and Gesellschaft für Internationale Zusammenarbeit (GIZ)<sup>68</sup>. According to the focal point, FAO, AfDB and JICA were always participating in the meetings during working weeks for development of the first NRDS.

#### Positioning of rice development and NRDS within priority policies

The Ghana Shared Growth and Development Agenda (GSGDA) is the key document that donors use in international development in Ghana. For the agricultural sector, the Food and Agriculture Sector Development Policy (FASDEP) is the key policy, and the Medium Term Agriculture Sector Investment Plan (METASIP) is an action plan to implement the said policy. Agricultural projects are implemented based on these documents as well as other specific policies (NRDS, seed policy, mechanization policy). The METASIP which is the result of Ghana's participation in CAADP, is broken down by crops. The idea of CARD is incorporated into the section on rice in the METASIP and METASIP II.

### Authorization status of NRDS

The first NRDS was approved in 2009 and has been signed, but it remained as a document of the crop department within the Ministry. The revised document is undergoing the approval process of the ministry, and is expected to become a ministerial document by 2018.

The government believes that the NRDS has become the main reference document for all rice-related activities. However, some of the officials from SC local offices have expressed concern about the authority of NRDS. With master documents as FASDEP and MERASIP already existing, the NRDS might not be functioning as a master document among the development partners, unless the government ensures that the NRDS should be referred to by every development partner.

#### Existence of champions such as high-ranking ministry officials who support NRDS

There was a change in administration in 2017, and the new government launched a new initiative called "Planting for Food and Jobs". Under this initiative, the government decided that the priorities of five commodities, namely maize, rice, soya, sorghum, and vegetables. Under this initiative, the government is trying to spend large amount of money to support rice especially in the northern part of the country.

Also the former deputy minister participated in the validation workshop with stakeholders during the NRDS revision process, which indicated the commitment of the government.

<sup>&</sup>lt;sup>68</sup> Competitive African Rice Initiative (CARI)

#### Government structure for NRDS implementation

The CARD focal point is currently a Deputy Director of the Directorate of Crop Services, Ministry of Ministry of Food and Agriculture (MOFA) which is responsible for the development of commodity policies.

The National Rice Coordinating Committee is mentioned in the NRDS, but unfortunately it is not formed yet. That said, National Rice Task Force was established to see to the technical implementation of the strategy. The rice desk plays a role as the secretariat for committee meetings and the contact point in MOFA who communicates with government officers in different directorates.

# 4.3.2. Output Status of the NRDS process

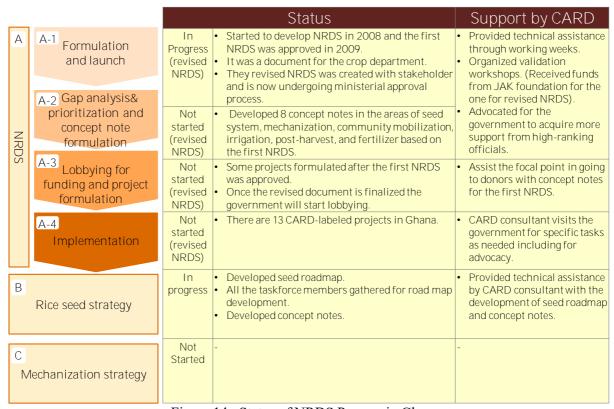


Figure 14: Status of NRDS Process in Ghana

## List of CARD-labeled projects

These CARD-labelled projects are/were implemented in Ghana according to the CARD Secretariat.

Table 7: List of CARD-labeled projects in Ghana

					Area of	Area of	
Name of the Project	Donor	Duration	Modality	Budget	Intervention (Sub-Sector)	Intervention (Geographic)	Outputs/Activities
NERICA Rice Development Project (NRDP)	AfDB	2005-2010	Loan	2.65 million USD	Seed	Northern, Middle & Volta	(i)Annual Income of 241,000 families is increased (ii) 54,000t of NERICA rice seeds are produced
The Study on Upper West Integrated Agricultural Development	ЛСА	2007-2010	Study	180 million JPY	Capacity Building, Extension	Upper West Region	(i) Agricultural productivity technology model that is eco-friendly and farmer-friendly is established. (ii) Diffusion system for technology model planar development is maintained. (iii) Human resources for technology diffusion for MoFA, provincial office extension workers, and farmer organization representatives trained.
Project for Sustainable Development of Rain-fed Lowland Rice Production in the Republic of Ghana	ЛСА	2009-2014	Technical Cooperati on	600 million JPY	Extension	Northern and Ashanti Region	<ul> <li>(i) Technical package of improved rain fed rice cultivation is developed.</li> <li>(ii) Improvement plan on agricultural business support system for rain-fed rice cultivation is found.</li> <li>(iii) Diffusion method for sustainable rain fed rice cultivation development is developed.</li> </ul>
Ghana Commercial Agriculture Project	WB & USAID	2012-2019	Loan & Grant	145 million USD	Value chain	Northern Ghana (SADA Zone) & Accra plains	Promoting inclusive commercial farming along selected commodity value chains
Rice Seed Support Programme	WAAP P/WAS P	2013-2017	Loan	60 million USD	Seed	Northern & Volta	Free CS is delivered to farmers
Rice Sector Support Project (RSSP)	AFD	2014-2016	Technical Cooperati on	17.13 million Euros	Water management	3 Northern Regions & Volta Region	5000ha of land in the 3 Northern Regions developed
Export Development & Agricultural Investment Funds (EDAIF) Sponsored Rice Project		2014-2016	Technical Cooperati on	20 million Euros	All sector	3 Northern Regions & Volta Region	About 10,000 farmers empowered to improve productivity
		2014-2017	Study		Water management	Northern & Ashanti Regions	Low-cost construction techniques are developed for micro reservoirs for a substantial increase in agricultural productivity

Africa							
Ghana Agricultural Sector Investment Program (GASIP)	IFAD	2015-2021	Technical Cooperati on	112 million USD	All sector	Whole country	Value Chain of various crops are developed
Financing the Development of Agriculture value chain	KFW	2015-	Loan	23 million Euros	Access to Finance	Whole country	Several off takers and out growers are empowered with finance
Sustainable development of Rain-fed Lowland Rice Production Project, PHASE TWO	ЛСА	2016 - 2021	Technical Cooperati on	500 million JPY	Extension	Northern and Ashanti Region	Technical package of improved rain-fed lowland rice developed, verification of methodology & extension procedure developed.  (i) Rice diffusion plan formulation and diffusion budget calculation skill of target group (MMDAs) is improved.  (ii) Trainings using diffusion guideline are implemented in target MMDAs.  (iii) Monitoring and evaluation skills on rice diffusion plan towards Regional Agriculture Department (RAD) and Districts Agriculture Department (DAD) is improved.  (iv) Diffusion guideline is revised.
Project for Enhancing Market-Based Agriculture by Smallholders and Private Sector Linkages in Kpong Irrigation Scheme	ЛСА	2015-2020	Technical Cooperati on	600 million JPY	Access to Market	kpong irrigation project	Several farmers linked to market for their produce. (i) GIDA's skill development plan for irrigated area management for KIS is formulated. (ii) Management skill of Osudoku Agricultural Association is strengthened. (iii) Productivity and profitability around rice cultivation is improved. (iv) Private enterprises that advance into KIS is increased.
Promoting Sustainable Increase in Rice Production and Productivity of Small and Medium Scale Farmers Through PPP	FAO	2016-	Technical Cooperati on	380 000 USD	Seed, Fertilizer, Post-harvest	North Tongu	(i) Institutional capacity and business model are built (ii) Improved rice production technology is adopted

#### **Intervention areas**

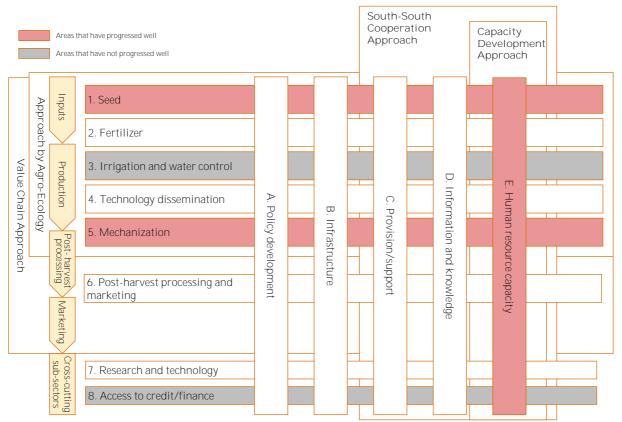


Figure 15: Intervention Areas in Ghana

The focal points considers that one of the areas that has progressed a lot is <u>1. Seed system (rice seed quality improvement, use and availability).</u> Improved seeds targeted for promotion under the strategy have been multiplied and supplied to farmers across the country. More so, standards have been developed for rice which has helped improve the quality of rice considerably.

The government sees progress to some extent in the field of <u>5. Mechanization</u>. Under the initiative of MOFA, eighty nine Agricultural Mechanization Service Centers (AMSEC) were established. Such centers are operated by private companies which provides cultivating services inclining machines rent. In Ghana, maintenance of machines is a huge challenge. Spare parts are not easily available, and maintenance skills are not enough. <u>E. Capacity building</u> is provided by experts in management and the maintenance of machines, which also led to support on rice development.

According to the focal point, more intervention is required for  $\underline{\delta}$ . Access to credit for farmers. The interest rate is high, and financial institutions including micro finance still think that there are a lot of risks in agriculture. As a result, farmers have limited access to equipment and farm power which

affects the areas cultivated, and leads to losses especially during harvesting.

Moreover, <u>3. Irrigation development and construction of water control structures</u> in rice valleys is difficult due to the lack of enough investment.

#### 4.3.3. Outcome

#### **Human resource development**

Capacity strengthening through training was very helpful. Researchers and policy makers had the opportunity of attending training programs organized by CARD. The CARD Secretariat were vigilant in training the appropriate persons at the national front to develop their skills. In this regard, the CARD Secretariat may approve the nominees for travel and also make sure that the persons write a country report prior to travelling to Japan for the training program. The training programs are comprehensive and tailored to the needs of the trainees, and it went a long way to develop the skills of rice researchers and policy makers.

One of the opportunities to learn from other member countries was the pre-conference seminar in Senegal on mechanization. After the training, the government sent a private-sector participant to Senegal to learn further, and this person started his business based on what he learned from Senegal.

#### **Project formulation and implementation**

## Contributions to increase in rice sector projects funded by the government and donors

In the government's current major program "Planting for Food and Jobs", a total amount involved is GHC 560 million which is equivalent of approximately USD 150 million, and the budgetary share of rice is about 40%. This may be the reflection of the increased importance of rice for the country. There have been some rice-related projects by donors that used the NRDS as the main document in regard to developing the projects. The strategies and concept notes developed were very good, but selling them to potential sponsors has not been aggressively done yet.

#### Contributions to efficient, effective, and strategic project formulation

Ghana had a national document in agriculture even before the NRDS was developed. But thanks to the NRDS, they now have clear ideas of how they want to move the rice sector forward in roadmaps as well as the level of progress based on NRDS. Rice is the only commodity that has a sub-sector strategy.

#### Contribution of the CARD focal point in promoting projects

The work of CARD focal point is very critical, because it served as the main link between countries and the CARD secretariat and also helped push the agenda of the strategy on all platforms made available. The focal point explains issues from CARD point of view to all the rice sector stakeholders. The issue is that the effort of focal point has not yet turned into financial support and formulation of projects by the government and development partners.

Contributions to correlative improvements and timing adjustments between governments and donors Although specific examples were not mentioned, it seems that there has been increased correlation between rice projects in general.

## 4.3.4. **Impact Quantitative impact**

Table 8: Production, consumption, and self-sufficiency of rice in Ghana

(1000MT)	2008	2009	2010	2011	2012	2013	2014	2015	2016	2017
Production of rice (paddy) FAO <sup>69</sup>	302	391	492	464	481	570	604	641	688	N/A
Production of rice (paddy) USDA <sup>70</sup>	302	392	492	463	482	570	603	500	660	650
Production of rice (milled) USDA <sup>71</sup>	181	235	295	278	289	342	362	385	396	390
Consumption of rice (milled) USDA <sup>72</sup>	486	600	790	875	950	965	965	995	1020	1060
Self-sufficiency of rice <sup>73</sup>	37.2%	39.2%	37.3%	31.8%	30.4%	35.4%	37.5%	38.7%	38.8%	36.8%

Table 9: Production targets of rice in NRDS

(1000MT)	2008	2018
Irrigation fed <sup>74</sup>	76	189
Rain fed highland <sup>75</sup>	11	113
Rain fed lowland <sup>76</sup>	230	1050
Total	317	1,343

<sup>&</sup>lt;sup>69</sup> FAO STAT database "Crops" (http://www.fao.org/faostat/en/#data/QC) 10/1/2018 update

<sup>&</sup>lt;sup>70</sup> Calculated based on United States Department of Agriculture (USDA) PSD online database "Grains" 8/10/2017 update

 $<sup>^{71}</sup>$  USDA PSD online database "Grains" 8/10/2017 update

<sup>(</sup>https://apps.fas.usda.gov/psdonline/app/index.html#/app/downloads?tabName=default)  $^{72}$  lbid.

 $<sup>^{73}</sup>$  Calculated based on USDA PSD online database "Grains"  $8/10/2017\ update$ 

<sup>&</sup>lt;sup>74</sup> Supra note 63.

<sup>75</sup> Ibid.

<sup>&</sup>lt;sup>76</sup> Ibid.

#### 4.3.5. Success factors and challenges

#### **Success factors**

### **■**Government

#### Continuity of CARD focal point /taskforce/high-ranking officials

For Ghana, the same government officials have been engaging in the CARD activities from the beginning. Further, for some of the SC local offices, a contact person for rice development projects is a former government official of MOFA or those who participated in the validation process of the first NRDS. As the taskforce members who were directly involved in the NRDS development are still working in the field of rice development in Ghana, the awareness of CRAD among stakeholders is quite high.

### Ownership and support from high-level government officials

Partially due to the support by the Secretariat, the revised NRDS was able to obtain support from the government, especially from the former deputy minister. He was active in promoting the NRDS and invited media to raise awareness of other stakeholders as well.

#### ■CARD Secretariat

### Advocacy for government high-officials

The CARD Secretariat supported the government to explain about CARD activities to the high-level officials of the ministry. The advocacy of the Secretariat has contributed to the increased commitment by the government, and it also resulted in the former deputy minister participating in the validation workshop of the revised NRDS.

#### ■SC members

#### JICA's support

The JICA expert was dispatched to Ghana. The expert was responsible for and contributed to project formulation (including negotiation with other development partners), the promotion of NRDS implementation, and the establishment of an information-sharing structure among different projects.

## Challenges

#### **■**Government

#### Authority of the NRDS

An official of the SC members mentioned the difficulty of formulating projects based on the NRDS, considering that FASDEP and METASIP have been in place since even before NRDS was developed. In order to formulate projects, adding the NRDS to METASIP would be more realistic, but this

process would be challenging.

#### Financial resources

Financing the activities is a challenge. When there were projects related to rice, there was room for funding support via such exiting projects. Otherwise, the government sometimes cannot afford organizing workshops for stakeholders on their own, and thus information sharing has not been working well.

#### ■SC members and partner organizations

### Inclusion in organization's development assistance strategy/policy

Officials at both government and SC local offices mentioned that rice strategy should be included into the strategies of the SC headquarters. Currently, different development partners have their own strategies. If they do not have a rice agenda in their own strategy in the first place, they cannot follow the NRDS. CARD can conduct lobbying at the HQ level to influence the development partners' project formulation at the country level.

#### Communication between the SC member representative and SC local office

CARD should be well included in the system of SC members in terms of information sharing. When an officer at SC local office had inquiries about rice development, he directly contacted the Secretariat, as he happened to know whom to talk to. Basically, unless he or she communicates from the side of local offices, information is not shared from the HQ.

#### Awareness of CARD

The Ghanaian government has difficulty in fundraising. One of the reasons is the low level of awareness among development partners. As mentioned, there are donors who are interested in rice development, but they may not be too cognizant of the NRDS.

#### Roles of SC members

The unclear roles of the SC members hinder them from taking leadership in promoting project implementation and donor coordination at the country level.

## 4.4 Group 1: Guinea

## 4.4.1. Context/background

## **Basic country information**

Republic of Guinea	
Exchange rate (2017) <sup>77</sup>	9,154.69 GNF=1USD
Land <sup>78</sup>	245,857 sqkm
Population (2016) 79	12,093,349
Climate <sup>80</sup>	Gently hot and
	humid; ;monsoonal-type rainy
	season (June to November) with
	southwesterly winds; dry season
	(December to May) with
	northeasterly harmattan winds
Languages <sup>81</sup>	French



Ethnic Groups (2012 est.) 82	Fulani (Peul), Malinke, Soussou, Guerze, Kissi, Toma				
Per capita GDP (2017) 83	534.794	USD per capita			
Per capita GDP Growth rate (2017) 84	4.3	%			
Population growth rate (2016) 85	2.62	%			
Age composition of population	0-14 years: 41.7%				
$(2016 \text{ est.})^{86}$	(male 2,547,037/female 2,49	5,495)			
	15-24 years: 19.67%				
	(male 1,200,618/female 1,177,633)				
	25-54 years: 30.52%				
	(male 1,851,200/female 1,839,952)				
	55-64 years: 4.46%				
	(male 258,455/female 281,497)				
	65 years and over: 3.65%				
	(male 195,054/female 246,408)				
Population % between 15-54 years <sup>87</sup>	50.19	%			
Unemployment rate (both sex, age15+)	6.8	%			
$(2016)^{88}$	0.0	70			
FDI Inflow (2015) 89	85	Million USD			

<sup>77</sup> Oanda https://www.oanda.com/lang/ja/currency/converter/ (31st July 2017)
78 CIA (Central Intelligence Agency) "The World Factbook"
79 Ibid.
80 Ibid.
81 Ibid.
82 Ibid.
83 IMF
84 Ibid.
85 CIA (Central Intelligence Agency) "The World Factbook"

Ibid.
 CIA (Central Intelligence Agency) "The World Factbook"
 Ibid.
 Ibid.
 ILO STAT (http://bit.ly/2oIwFux)
 Worldbank World Development Indicators, 27/4/2017 update

Internet penetration (% of Individuals	4.70	0/0
using the Internet) (2015) 90		70
Mobile penetration (Mobile-cellular	87.17	0/0
telephone subscriptions) (2015) <sup>91</sup>	37.17	70
Consumer Price Index growth	8.80	
(1960-2016) <sup>92</sup>	0.00	

#### Information on the country's rice sector

#### Level of rice demand

Rice is the staple food for the local population in Guinea, contributing to 35-40% of daily calories and 65% of cereal demand, 93 and complemented by maize and cassava. Per capita consumption rose from 70kg/year in 1989 to about 90kg/year in 1995 and 100kg/year in 2008. 94 It is reported that generally local parboiled rice and imported white rice constitute most of the rice supply and are preferred by consumers. Demand is met through a mix of local production and substantial imports from the international market. 95

#### The importance of rice for the economy and food security

Rice is a strategic and politically important subsector in Guinea. During the 2014/2015 crop season, rice cultivation occupied 1,690,869 hectares, representing 47% of all cultivated areas in Guinea. <sup>96</sup> In terms of volume, rice accounts for half of the cereal production in Guinea and is the principal agricultural activity for Guinean farmers. <sup>97</sup> Rice's contribution to the GDP is said to be about 6.2%, or around 320.3 billion Guinean Francs (2008). <sup>98</sup> While demand for other staples like maize, cassava, and groundnut can be met through domestic supply, rice has a self-sufficiency rate of about 73% (2010-2014 average) and is the cause of the high import food bill for Guinea.

#### Donors' interest in rice development

It seems that the agricultural sector, including the rice sub-sector has not been the focus for donors at least in recent years. This can be attributed to the Ebola virus outbreak, which caused donors to concentrate more on the health sector. However, with the declaration of end of the Ebola epidemic in 2016, a focus shift is expected. AFD (Agence Française de Développement), FAO, IFAD, USAID, and World Bank are the primary donors with an interest in agriculture and rice sub-sector.

92 AFDB Socio Economic Database

97 Ibid.

<sup>90</sup> ITU Country ICT Data (until 2015)

<sup>91</sup> Ibid.

<sup>93</sup> Chemonics International, "Guinea Staple Food Market Fundamentals, March 2017", Marc 2017

<sup>94</sup> Republic of Guinea Ministry of Agriculture and Livestock, "National Strategy for the Development of Rice Growing", April 2009

<sup>95</sup> Chemonics International, "Guinea Staple Food Market Fundamentals, March 2017", Marc 2017

<sup>96</sup> Ibid.

<sup>98</sup> Ibid.

### Positioning of rice development and NRDS within priority policies

Rice development has long been considered the mainstay of growth in Guinea's economic and social development strategies. NRDS and the concept notes developed for the NRDS are integrated into the National Agriculture and Food Security Investment Plan (PNIASA) that was developed under the CAADP framework. The country is currently in the process of drafting the 2<sup>nd</sup> version of the PNIASA, namely the PNIASAN 2018-2025, and the NRDS will continue to be positioned here as a strategic arm for improving food security and driving economic and social development.

#### Authorization status of NRDS

The NRDS was developed and approved by the Ministry of Agriculture and Livestock (MAE) in 2009, and the rice seed strategy was similarly approved by the MAE in 2014. However, it seems the strategies have not been not well-disseminated within and outside the Ministry, and it is doubtful that the strategies function as the point of reference for rice-related project formulation as initially envisaged.

### Existence of champions such as high-ranking ministry officials who support NRDS

While the CARD focal point and the CARD Consultant commented on the support of high-level officials for the CARD focal point, apparently the Director General did not know much about CARD/NRDS while the Minister of MAE and the President's Office did not know anything about CARD/NRDS. Therefore, it is difficult to conclude that the NRDS enjoys support of high-ranking officials.

#### Government structure for NRDS implementation

The coordinator for an FAO-funded project at the Strategic Development Office (BSD) of MAE serves as the CARD focal point.

There is no specific structure for the implementation of the NRDS and rice seed strategy. The National Directorate of Agriculture is in charge of implementing all the strategies, including those developed under the CARD initiative. There is no specific unit handling rice in this directorate - the production division under the production department manages rice along with other crops. The BSD's role in the implementation stage is to monitor the implementation. The monitoring unit is an independent unit within BSD and does not coordinate with the focal point or taskforce specifically.

## 4.4.2. **Output**

## Status of the NRDS process

			Status	Support by CARD
A	A-1 Formulation and launch  A-2 Gap analysis&	Done	<ul> <li>The NRDS was developed and approved by the Ministry of Agriculture and Livestock (MAE) in 2009.</li> <li>Validation meeting attracted about 500 stakeholders of the rice value chain.</li> <li>NRDS evaluation is underway.</li> </ul>	Provided technical assistance such as provision of tools, including NRDS template and SIEM matrix, and other required information. CARD Consultant provided advice,
NRDS	prioritization and concept note formulation	Done	<ul> <li>Developed 4 concept notes, which were integrated into the PNIASA, developed under the framework of CAADP.</li> </ul>	discussion facilitation, and monitoring support both remotely and during on-site "Working Weeks".
Š	A-3 Lobbying for funding and project formulation	In progress	<ul> <li>The CARD focal point, along with CARD Consultant pays a visit to donors about once a year. Otherwise, concept note are shared on request-basis.</li> <li>Although it was indirect lobbying, in 2011, there was also a business meeting for PNISA where all the donors were present.</li> </ul>	Assisted in developing communication plan, accompanied them to visit donors.
	Implementation	In progress	<ul> <li>There are 7 CARD labeled projects in Guinea, which were inspired by NRDS.</li> <li>One was funded solely by Guinea's national budget.</li> <li>Implementation is limited due to the lack of funds.</li> </ul>	Oversee implementation through visiting CARD Consultant.
В	Rice seed strategy	Done	<ul> <li>Rice seed strategy was formulated and approved by MAE in 2014.</li> <li>4 concept notes were developed.</li> </ul>	Provided technical assistance and venue for focused discussion in developing rice seed strategy and concept notes.
C M	echanization strategy	In progress	<ul> <li>Guinea is starting mechanization strategy development.</li> <li>The first workshop is scheduled for November 2017.</li> </ul>	Due to commence.

Figure 16: Status of NRDS Process in Guinea

## List of CARD-labeled projects

These CARD-labelled projects are/were implemented in Guinea according to the CARD Secretariat.

Table 10: List of CARD-labeled projects in Guinea

Name of Project	Donor	Durati on	Modal ity	Budget	Area of Intervention (Sub-Sector)	Area of Intervention (Geographic)	Outputs/Activities
Tripartite	South	2007-	Grant	3	Production,	Boké ,Boffa	1.Support professional organizations and the
Project to	Africa	2016		million	Post-Harvest	and Kindia	emergence of inter professional organizations
Improve Rice				EUR	Processing,		in Lower Guinea
/Vegetable					Marketing		2.Develop technical guidelines for sustainable
Production							rice production while preserving the main
							functions of the mangrove ecosystem
							3. Strengthen capacities at the downstream of
							the value chain through training of processing
							operators
Study and	JICA	2008-		370	Capacity	Central and	1. Master Plan and Action Plan elaborated.
Planning for				million	Development	Highland	2. Through the implementation of this study
Sustainable			t study	JPY		Guinea	the organizational capacity of Ministry of
Rural							Agriculture and other organizations concerned
Development							is strengthened at different levels.
Koundian	Nation	2015-	Gover	97	Irrigation	Mandiana	Development of 1,000 ha of irrigation schemes
Plain	al	2017	nment	billion			
Development	Develo		invest	GNF			

Project	pment Budget (BND)		ment budget				
Partnership for Sustainable Rice Systems Development in Sub-Saharan Africa (Guinea)	ela/FA O	2016- 2018	Grant	420,000 USD	Production, Post-Harvest Processing, Marketing	Boké, Boffa,Siguiri, Mandiana and Beyla	Rice research: production, harvest, post- harvest, marketing
Project to Support Rice Development in Lower Guinea	AFD	2017-2021	Loan	18 million EUR	Production, Post-Harvest Processing, Marketing	Boké and Boffa	1. Rehabilitate and construct water control infrastructure in the plains 2. Improve technical routes and intensification of rice and vegetable production through demonstrations, training and implementation of CEP (valorization of the expertise of Vietnamese /CSS and local assets), production of improved seeds and organization of input demand /supply 3. Strengthen the capacities of the rice value chain players and valorize rice and vegetable production by supporting the structuring of producer organizations and the promotion of inter-producer organization trade, training in processing /storage techniques and marketing techniques 4. Reinforcement of the capacities of support and management of the actors of support, through the development of the communication in order to ensure a better visibility
West Africa Agricultural Productivity Program (WAAPP) Support Project (1st phase)	WB	2010- 2015	Loan	9 million USD	Research, Productivity Improvement, Production, Post-Harvest Processing	Whole country	Enable conditions for regional cooperation in improved technologies generation and dissemination     Establish national centres of specialization     Fund demand-driven technology generation and adoption     Capacity building of institutions involved in the implementation of the project
West Africa Agricultural Productivity Program (WAAPP) Support Project- Additional Financing	WB	2017- 2019	Loan	23 million USD	Research, Productivity Improvement, Production, Post-Harvest Processing	Whole country	

#### **Intervention areas**

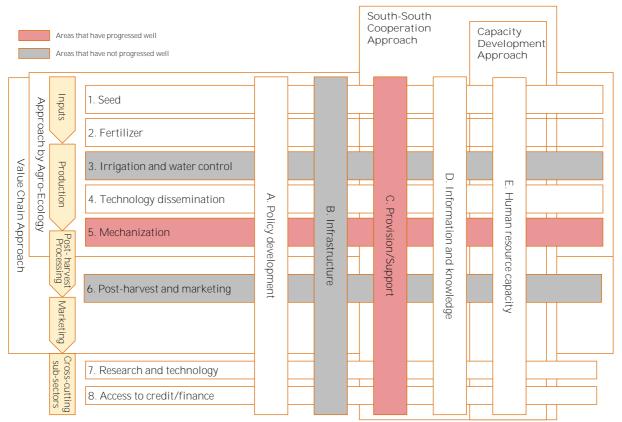


Figure 17: Intervention Areas in Guinea

According to the CARD focal point, progress in <u>5.Mechanization</u> was observed mainly in cultivation and processing like harvesting machines, parboiling, and mills. Interventions were made in terms of <u>C. Provision/Support</u>, such as buying and distributing equipment like parboiled equipment to producer organizations and subsidizing other equipment for end users like farmer producer organizations under the government-funded program.

On the other hand, limited progress was made in improving 6. <u>Access to market</u> in terms of <u>B. Infrastructure</u>. Insufficient road network and connectivity with producers hamper the aggregation of production and access to market. Further, the development of <u>3. Irrigation and water control</u> saw limited progress, and according to the CARD focal point, this is the main reason for the lack of progress in yield improvement.

#### **4.4.3. Outcome**

### **Human resource development**

For policy makers, a number of training sessions have been organized in Japan and third countries. The past participant (CARD focal point) noted that the takeaways were in strategy/policy/project formulation as well as in rice farming in general. Although there seem to be no formal system for knowledge transfer, the CARD focal point later shared the learnings, know-how and feedback to the technical departments and to others within BSD.

Furthermore, he also mentioned that the NRDS process has by itself been a capacity development process.

#### Project formulation and implementation

### Contributions to increase in rice sector projects funded by the government and donors

According to the CARD focal point, the current budgetary allocation for agriculture is estimated to be about 4% of the national budget, of which only 2.5% is estimated to have been disbursed. This falls short of the commitment made at the AU 2003 Maputo Declaration on Agriculture and Food Security and has not changed since 2013, according to the CARD focal point. The government once financed a program for the rice sector, but since then it has not allocated anything for the purpose of implementing the concept notes. For the donors, the government could not provide a clear answer as to whether there has been an increase in funding or the number of projects.

#### Contributions to efficient, effective, and strategic project formulation

According to the CARD focal point, many of the CARD-labeled projects were inspired by the concept notes that were developed with CARD support. In this sense, the clarification of country needs and awareness of current resources through the NRDS process can be said to have positively contributed to strategic project formulation.

#### Contribution of the CARD focal point in promoting projects

Through the interviews, it could not be gauged that the CARD focal point played an active role in promoting rice-related projects. The CARD focal point visited donor offices with the CARD Consultant who comes to Guinea at least once a year, and while he has shared concept notes with donors if requested, there was no other specific initiative taken by him.

Contributions to correlative improvements and timing adjustments between governments and donors

There was no mention of improved donor/government coordination in the rice sub-sector in Guinea as

a result of CARD initiative framework. In fact, both the government and donors mentioned about the general lack of coordination in the agricultural sector and likewise in the rice sub-sector.

#### 4.4.4. **Impact**

## Quantitative impact

Table 11: Production, consumption, and self-sufficiency of rice in Guinea

(1000MT)	2008	2009	2010	2011	2012	2013	2014	2015	2016	2017
Production of rice (paddy) FAO <sup>99</sup>	1,534	1,456	1,614	1,793	1,919	2,053	1,971	1,971	1,983	N/A
Production of rice (paddy) USDA <sup>100</sup>	1,533	1,456	1,500	1,670	1,920	2,053	1,971	2,000	2,174	2,100
Production of rice (milled) USDA <sup>101</sup>	1,012	961	990	1,102	1,267	1,355	1,301	1,351	1,435	1,386
Consumption of rice (milled) USDA <sup>102</sup>	1,212	1,231	1,255	1,377	1,512	1,700	1,750	1,900	1,950	2,000
Self-sufficiency of rice <sup>103</sup>	83.5%	78.1%	78.9%	80.0%	83.8%	79.7%	74.3%	71.1%	73.6%	69.3%

Table 12: Production targets of rice in NRDS

(1000MT)	2008	2018
Alluvial plain/Mangrove 104	445	595
Highland <sup>105</sup>	595	1000
Lowland 106	166	80
Total	1,206	2,726

## Qualitative impact

## Sensitization

According to the former CARD focal point, CARD should be credited for the current positioning/image of rice in Guinea through its support for rice strategy elaboration.

<sup>99</sup> FAO STAT database "Crops" (http://www.fao.org/faostat/en/#data/QC) 10/1/2018 update

<sup>100</sup> Calculated based on United States Department of Agriculture (USDA) PSD online database "Grains" 8/10/2017 update

<sup>101</sup> USDA PSD online database "Grains" 8/10/2017 update

<sup>(</sup>https://apps.fas.usda.gov/psdonline/app/index.html#/app/downloads?tabName=default)  $^{102}$  lbid.

<sup>&</sup>lt;sup>103</sup> Calculated based on USDA PSD online database "Grains" 8/10/2017 update

Supra note 94. lbid.

<sup>&</sup>lt;sup>106</sup> Ibid.

#### 4.4.5. Success factors and challenges

#### **Success factors**

### **■**Government

#### The importance of rice for the national economy and/or food security

Rice is by far the main staple food in Guinea and has been recognized as a strategic and politically important crop long before CARD initiative began. It is also the only staple crop whose demand cannot be met by domestic production and is a major strain on the country's food import. In this sense, Guinea could closely relate to the pain-points (problems) and objectives recognized in the CARD initiative.

#### Assignment of appropriate unit

In Guinea, the CARD focal point is a personnel from BSD at MAE. This office is the entry-point for all donors, and it is responsible for devising national plans and strategies for the agricultural sector. Further, it has very easy access to the Minister and is very well placed to receive CARD support.

### Continuity of CARD focal point/task force

Although the CARD focal point changed 3 times in Guinea during the course of the Initiative, the current CARD focal point has assisted the former CARD focal point from the beginning and there has been no loss of institutional knowledge due to the changes.

### **■**CARD Secretariat

### Methodology

The CARD focal point pointed out the efficacy of the methodology adopted by CARD in strategy formulation. Whereas in many cases CARD Consultants are hired to write a strategy, CARD has emphasized forming a taskforce, and having the taskforce develop the strategies. This ensured the retention of ownership, at least by the taskforce members.

#### Challenges

#### **■**Government

## Financial resources

Due to having a small fiscal basis, the MAE has limited financial resources for implementing the NRDS and rice seed strategy by themselves. According to the focal point, the Ministry is currently only given a campaign budget for the rice sector. This is further exacerbated by constraints on donor fund mobilization, as financial partners determine their investment capacity based on the country's governance. Unfortunately Guinea's performance limits the financial partners' investment appetite.

#### Number and capacity of government officials

Several stakeholders have mentioned that public administration, clearly marked systems and coordination, and individual staff capacity are all weak in Guinea. The MAE is understaffed and the government officials are not well trained. The technical competence of the technicians as well as project formulation capacity of BSD staff is low. Even at the national research institute, only 50% of the staff have Masters and PhDs. Further, according to several respondents, there has been no recruitment at MAE for the last 5 years and with a large cohort expected to retire in the near future, this could be an even deeper constraint for strategy implementation in the future.

It also seems that there was lack of initiative taken by the CARD focal point in promoting CARD/NRDS. The CARD focal point is also the coordinator for a Venezuela-funded and FAO-implemented project, but he has not even shared about CARD with FAO officials. Another stakeholder mentioned that although the CARD focal point/CARD Consultant visited their office for discussions on concept note, no follow-up was done after that. Furthermore, although FAO assisted the government in developing the national seed policy for the agricultural sector in 2013, the government were not shared the existing strategy/policy documents developed for the rice-seed sector that were supported by CARD, hence the said existing strategy/policy documents were not incorporated into the government's national seed policy for the agricultural sector.

#### Incentive for rice development promotion

Salaries are too low for civil servants, and there are no dedicated personnel who have the incentive to promote rice development, leading to a lack of accountability.

### Ownership and support from high-level government officials

Ownership from high-level government officials seems to have been limited as apparently the Director General of MAE did not know much about CARD/NRDS while the Minister and the President's Office did not know anything about CARD/NRDS. A possible reason for this could be the political instability of the country and hence the high turnover of officials at the MAE. Another could be the lack of coordination between MAE and the President's Office, which is detrimental in a country where the President's Office is strong. This situation may change, however, as with the recent structural change, the MAE is now placed directly under the President's Office, and a new Minister has been assigned.

#### Government structure for implementation

There is no specific structure for the implementation of the NRDS and rice seed strategy. Further,

there is no linkage created between those involved in strategy planning, strategy implementation, and monitoring and evaluation, and hence the strategy is not followed-through and action is not taken.

### Authority/level of CARD focal point

Although the CARD focal point is selected from a strategic unit (BSD), he is not placed high enough in the hierarchy to influence any decision or lobby for any decision/activity. He is also not holding any important portfolio in his office (he is in-charge of Venezuela funded/FAO implemented project: "Partenariat pour le Dévelopment de Systèmes Rizicoles Durables en Afrique Sub-Saharienne").

#### ■CARD Secretariat

#### Communication

Some SC local office stakeholders mentioned about the lack or infrequency of communication with the CARD Secretariat. They would like to have more opportunities for information exchange, specifically debriefing sessions or reports from CARD to Guinea so that they can better support the Initiative.

#### ■SC members and Partner Organizations

#### Awareness of CARD

There is lack of knowledge regarding CARD's specific objectives, activities, and role among most of the SC local offices as the CARD follow-up was conducted predominantly at a high level. A stakeholder has even mentioned that perhaps he may have come across the name somewhere but because he believed that there was no implication for the stakeholders, he did not take any note of it.

#### Communication between the SC member representative and SC local office

A general disconnect between the HQ-level SC member participating in the SC and the SC local office was also observed, leading to lack of follow-up on the Initiative by the SC local office.

## Donor presence and office functions

Some of the SC members have a limited presence in Guinea. JICA has no local office, and the AfDB office is only just being set up (the set up began 4 years ago but the Ebola crisis has disrupted the schedules/plans).

#### Inclusion in organization's development assistance strategy/policy

For a few of the SC members such as JICA and AfDB, agriculture was not the priority sector until very recently.

For JICA, this decision was made considering the overall budget for Guinea, the priority level of the sector, and safety concerns in the country. The Japanese government's Country Assistance Policy has placed priority on Health, Education and Infrastructure in Guinea. Food Security (which Agriculture and Fishery fall under) was the 3<sup>rd</sup> priority area and even then, cooperation mainly focused on the fishery sector

AfDB have not had agricultural projects in Guinea since 2009 when their project on agriculture and rural roads was cancelled due to project and fund mismanagement. Since then, AfDB has shifted their strategic focus to energy, infrastructure development, transport, road construction, mining, water and sanitation, among others.

Both organizations are now changing their focus with the pro-agriculture current President of Guinea.

#### **■**Other

#### External factors

The Ebola virus epidemic (2013-2016) hampered the implementation of the NRDS as development partners scaled back their operations and mainly concentrated on the health sector during this period. JICA dispatched a policy advisor to MAE in 2013, but due to the Ebola crisis, the advisor had to curtail his/her assignment after a few months. They also had a research project from 2008 to 2012 for rural development but it could not be scaled up sufficiently, partly due to the Ebola outbreak.

#### Private-sector participation

The limited involvement of private sector is one of the reasons for the underperformance of the sector and the limited implementation of the NRDS.

## 4.5 Group 1: Kenya

## 4.5.1. Context/background

## **Basic Information of the country**

Republic of Kenya	
Exchange rate (2017) <sup>107</sup>	101.41 KES=1USD
Land 108	580,367 sqkm
Population (2016) 109	46,790,758
Climate <sup>110</sup>	Varies from tropical along coast to arid in interior
Languages <sup>111</sup>	English, Kiswahili
T.1 1 C (2014 ) 1	12 771 7 7 7



Ethnic Groups (2014 est.) 112	Kikuyu, Luhya, Luo, Kalenjin, Kamba, Kisii, Meru				
Per capita GDP (2017) 113	1607.116	USD per capita			
Per capita GDP Growth rate (2017) 114	5.3	%			
Population growth rate (2016) 115	1.81	%			
Age composition of population	0-14 years: 40.87%				
$(2016 \text{ est.})^{116}$	(male 9,592,017/female 9,533	2,032)			
	15-24 years: 18.83%				
	(male 4,398,554/female 4,411,586)				
	25-54 years: 33.54%	ears: 33.54%			
	(male 7,938,111/female 7,753	5,128)			
	55-64 years: 3.84%				
	(male 819,665/female 976,86	52)			
	65 years and over: 2.92%				
	(male 590,961/female 775,84	12)			
Population % between 15-54 years <sup>117</sup>	52.37	%			
Unemployment rate (both sex, age15+) (2016) <sup>118</sup>	10.8	%			
FDI Inflow (2015) 119	1,437	Million USD			
12111110W (2013)	1,437	MILLION OSD			

<sup>107</sup> Oanda https://www.oanda.com/lang/ja/currency/converter/ (31st July 2017)
108 CIA (Central Intelligence Agency) "The World Factbook"
109 Ibid.
110 Ibid.
111 Ibid.
112 Ibid.
113 IMF
114 Ibid.
115 CIA (Central Intelligence Agency) "The World Factbook"
116 Ibid.

<sup>116</sup> Ibid.
117 Ibid.
118 ILO STAT (http://bit.ly/2oIwFux)
119 Worldbank World Development Indicators, 27/4/2017 update

Internet penetration (% of Individuals using the Internet) (2015) 120	45.62	%
Mobile penetration (Mobile-cellular telephone subscriptions) (2015) <sup>121</sup>	80.68	%
Consumer Price Index growth (1960-2016) 122	5.20	

#### Information on the country's rice sector

#### Level of rice demand

Rice is the third most important cereal after maize and wheat. <sup>123</sup> Rice used to receive no or little attention and was referred to as orphan crop, but now a lot of attention has been given to it. Consumption has been increasing rapidly, which was mainly driven by rapid urbanization and the changing eating habits especially by the youth. The per capita consumption of rice is one of the highest for food crops, and national consumption has increased from 300,000 MT yearly in 2008 to 540,000 MT in 2013. <sup>124</sup>

### The importance of rice for the economy and food security

Rice has been identified along with maize and Irish potatoes which can address problems related to national food and nutritional security. Rice is also treated by government as both subsistence and cash crop to farmers. This has led to the increase in its production from 73,141 MT yearly in 2008 to 129,000 MT in 2013. It is grown mainly by small-scale farmers in the major rice irrigation schemes in Central, Nyanza and Western regions. About 89% of the rice grown in Kenya is from irrigation schemes while the remaining 11% is rain-fed production. Despite the growth, national production is still low and almost 80% of the rice requirements is fulfilled with imported rice. Rice is regarded as a potential crop for wealth and employment creation that can spur industrialization.

#### Donors' interest in rice development

Although the government established a Task Force consisting of key stakeholders for project formulation, these stakeholders have not yet been allocated funds for NRDS implementation. Other than JICA, Kenya does not have strong development partners for development of its rice sector.

## Positioning of rice development and NRDS within priority policies

122 AFDB Socio Economic Database

<sup>120</sup> ITU Country ICT Data (until 2015)

<sup>121</sup> Ibid.

<sup>&</sup>lt;sup>123</sup> Republic of Kenya, Ministry of Agriculture, Livestock and Fisheries, "National Rice Development Strategy 2008-2018", revised 2014

<sup>124</sup> Ibid.

<sup>&</sup>lt;sup>125</sup> Ibid.

<sup>&</sup>lt;sup>126</sup> Ibid.

<sup>&</sup>lt;sup>127</sup> Ibid.

The Government prioritized rice for promotion in order to address food security and poverty reduction. The NRDS was developed in tandem with Vision 2030, the country's long-term development policy, as well as, the Agricultural Sector Development Strategy (ASDS) that was developed as the sector's response to implement Kenya Vision 2030, and the Ministry of Agriculture's Strategic Plan 2008-2012. Medium-Term Investment Plan: 2013–2017 which is based on ASDS also identifies that rice is one of the priority commodity sub-sectors.

### Authorization status of NRDS

NRDS was developed and approved by the Principal Secretary (PS) in 2008, and the revised NRDS was approved in 2013. More importantly, PS gave approval to upgrade the Rice Promotion Unit (RIPU) into Rice Promotion Program (RIPP). As not many development partners have formulated projects on rice development, the document may not be recognized as the point of reference for rice-related project at this moment.

### Existence of champions such as high-ranking ministry officials who support NRDS

Initially the government was not supportive of rice development. But after CARD started, the government now sees the importance of rice. For example, it is reported that the president paid 100 million Ksh for rice<sup>128</sup> growers' debt so that farmers can consolidate rice production.

## Government structure for NRDS implementation

The head of Rice Promotion Program, Ministry of Agriculture, Livestock and Fisheries is the focal point.

The government formed the Rice Promotion Unit (RIPU) which consists of government officials. The unit takes care of the day-to-day implementation of NRDS. In the beginning there were two officers in the team, but as the importance of rice for the government became higher, more staff members were assigned that made the team expand to five people in 2011, with experts on rice seed, mechanization, agribusiness, etc. RIPU became the Rice Promotion Program (RIPP) in early 2017 which allowed the government to allocate a budget for rice.

The National Rice Stakeholders forum and Technical Committee were established to streamline the NRDS process. The National Rice Stakeholders forum includes every stakeholder in rice sector including millers and farmers' representatives which not only have professional farmers but also other actors. Meanwhile, taskforce members who were involved in NRDS development were moved to the

6

 $<sup>^{128}</sup>$  Business Daily "Sh100m debt Kirinyaga farmers owe NIB waived" (2017) accessed Nov 20 2017) l

National Rice Technical Committee (NRTC). The Committee meets every 3 months and its members include farmers' organizations as well as JICA and other donors including JICA advisors who were dispatched to the ministry. The Technical Committee has a secretary at Maseno University, and the chair is from the university as well.

# 4.5.2. Output Status of the NRDS process

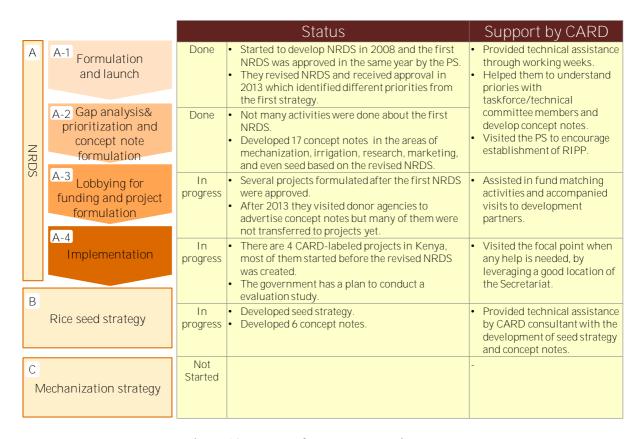


Figure 18: Status of NRDS Process in Kenya

## List of CARD-labeled projects

These CARD-labelled projects are/were implemented in Kenya according to the CARD Secretariat.

Table 13: List of CARD-labeled projects in Kenya

					Area of	Area of	
Name of the Project	Donor	Duratio n	Modalit y	Budget	Intervention (Sub-Sector)	Intervention (Geographic)	Outputs/Activities
Mwea Irrigation Development Project	JICA	2010- 2018	ODA Loan	13,178 million JPY	Infrastructure, Irrigation	Mwea	(i) Improve irrigation facilities to provide a stable supply of water for cultivation (ii) Expand the total cultivated area from 7,860 Ha to 16,920 Ha
Rice-Based and Market- Oriented Agriculture Promotion Project (RiceMAPP)	ЛСА	2012- 2017	l Coopera tion	530 million JPY	Production, Extension, Infrastructure	Mwea	(i)Profitable rice-based farming system is proposed and developed. (ii) The basis of water management system is enhanced for developing profitable rice-based farming system. (iii) The basis of production and post-harvest system are enhanced for developing profitable rice-based farming system. (iv) The farming system developed is practiced by farmers in Mwea Irrigation Scheme. (v) The market-oriented approach is adopted by relevant governmental organizations.
The Project on Rice Research for Tailor- Made Breeding and Cultivation Technology Development in Kenya	ЛСА	2013- 2018	SATREP S	336 million USD	Research, Capacity Building	Mwea	(i) Establish a basic system for rice varieties development (ii) Build capacity of rice research scientists (iii) Develop varieties that are adaptable to the biotic and abiotic stresses (drought, cold, blast) in the country
Partnership For Sustainable Rice Systems Development In Sub- Saharan Africa	FAO, Bolivari an Republic of Venezue la	2016- 2017	Grant	5 million USD (9 countries)	Seed, Post- Harvest Processing, Access to Markets	Whole country	(i) Promotion of best practices (ii) Business models along rice value chain (iii) Exchange of technologies between countries (iv) Awareness creation on post- harvest handling (v) In-country evaluation of implementation of NRDS

#### **Intervention areas**

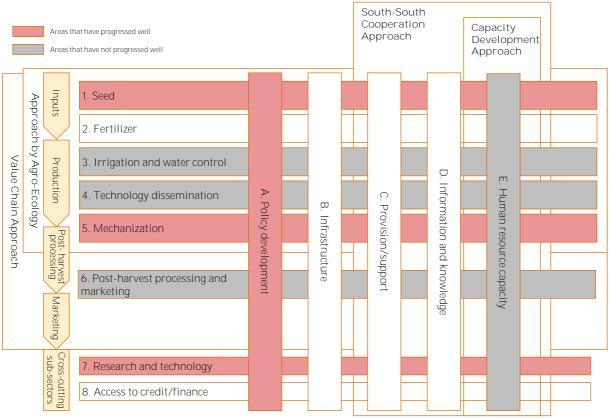


Figure 192: Intervention Areas in Kenya

1. The rice seed system is now in place, and the CARD focal point considers that this area has shown good progress. A. seed strategy has been developed, and the preparation for Phase II of RiceMAPP project has contributed to the progress. At the same time, 7. Research has shown good progress as well, since high-yielding varieties that have tolerance to biotic and abiotic stresses were developed. Also, 5. Mechanization of the major rice growing schemes is underway, especially in regard to the use of combine harvesters, rippers, and weeders. Such equipment have been embraced by farmers.

Meanwhile, <u>6. Marketing</u> has suffered from an uncontrolled influx of cheap imports at the time when farmer produce are available. The area of value addition in both grain and by-products has been slow. The farmers' ability to gain access to certified seeds still remains unexploited. Also stakeholders are not trained adequately. Thus, the <u>E. Capacity building</u> of farmers and farmer institutions is necessary to raise awareness on improved rice seeds, and increase technical knowhow.

In relation to the capacity development, <u>4. Extension or technology dissemination</u> is also considered to require improvement by the government. The government's decentralized structure hinders the smooth provision of extension services. Although the priority of extension and funding are low at the

county level, the central government cannot have enough influence on the counties to improve the situation of extension.

Other challenges include expansion of <u>3. Irrigation</u> to increase areas under rice production. Funding is the main limitation, as the irrigation infrastructure is capital-intensive and hence requires a lot of investment.

#### 4.5.3. Outcome

## **Human resource development**

There were training and workshops which were organized by CARD with support from the SC members. Also, CARD has assisted the Technical Committees through exposers and interaction with CARD Consultants during the rice technical week meetings. These opportunities have contributed positively towards the achievement of the objectives. Policy makers in particular have benefited, because by learning about the experiences of other participating countries in Africa, they were able to notice the shortcomings of some areas in the strategy. For example, the mechanization offices realized that they lack capacity in testing machinery on the ground. Now they think about establishing institutions that can test machinery.

#### Project formulation and implementation

## Contributions to increase in rice sector projects funded by the government and donors

According to government officials, there was no direct correlation between the two, although the existence of the NRDS has provided an institutional framework that allowed for financial intervention in the rice subsectors. In fact, the Ministry established the Rice Promotion Unit which later turned into the Rice Promotion Program.

Donors were able to pick different aspects of the rice subsector development based on NRDS priorities. However in terms of funding, major projects formulated so far were by JICA, such as RiceMAPP, SATREPS, NERICA Sustainable Dissemination Project and PADA projects by the government of Venezuela through the FAO.

## Contributions to efficient, effective, and strategic project formulation

With CARD's guidance, the task force members came together to decide on the priority areas, and they came up with the concept note. CARD brought a new awakening in that the government and partners were able to now focus clearly on the priorities identified. Although project formulation and implementation have yet to start for many other development partners, all projects in the sector are supposed to be based on the NRDS which are expected to be a good guide.

## Contribution of the CARD focal point in promoting projects

The CARD focal point has contributed to better and well-focused planning for the sector as well as the implementation of the activities. Among others, the creation of the RIPU as the focal point as well as the approval by the government on the RIPP were key contributions that were highly appraised.

Contributions to correlative improvements and timing adjustments between governments and donors In the interviews, specific examples of collaboration among rice projects were not mentioned, supposedly because not many donors were involved in rice development projects. However, it is assumed that the Technical Committee will play a role in promoting coordination and timing adjustments.

## 4.5.4. Impact

## Quantitative impact

Table 14: Production, consumption, and self-sufficiency of rice in Kenya

(1000MT)	2008	2009	2010	2011	2012	2013	2014	2015	2016	2017
Production of rice (paddy) FAO <sup>129</sup>	22	42	86	111	138	125	112	116	118	N/A
Production of rice (paddy) USDA <sup>130</sup>	23	42	86	111	123	147	155	150	106	152
Production of rice (milled) USDA <sup>131</sup>	15	28	57	73	91	83	74	90	70	100
Consumption of rice (milled) USDA <sup>132</sup>	314	340	390	440	465	510	535	570	590	610
Self-sufficiency of rice <sup>133</sup>	4.8%	8.2%	14.6%	16.6%	19.6%	16.3%	13.8%	15.8%	11.9%	16.4%

Table 15: Production targets of rice in NRDS

(1000MT)	2008	2018
Irrigation fed 134	59	146
Rain fed highland 135	6	15
Rain fed lowland 136	9	18
Total	52	179

<sup>&</sup>lt;sup>129</sup> FAO STAT database "Crops" (http://www.fao.org/faostat/en/#data/QC) 10/1/2018 update

<sup>130</sup> Calculated based on United States Department of Agriculture (USDA) PSD online database "Grains" 8/10/2017 update

<sup>131</sup> USDA PSD online database "Grains" 8/10/2017 update

<sup>(</sup>https://apps.fas.usda.gov/psdonline/app/index.html#/app/downloads?tabName=default)  $^{132}$  Ibid.

<sup>&</sup>lt;sup>133</sup> Calculated based on USDA PSD online database "Grains" 8/10/2017 update

 $<sup>^{\</sup>rm 134}$  Refer to the NRDS

 $<sup>^{135}</sup>$  Refer to the NRDS

<sup>136</sup> Refer to the NRDS

## Qualitative impact

## Establishment of the RIPU and RIPP

The RIPU was established in order to follow the CARD activities after the Kenya joined the initiative. In 2017, the RIPU was remodeled into the RIPP with the support of CARD. CARD was helpful in visiting the PS to influence policy as well as to explain the activities of CARD and the necessity of creating the Program. Therefore, the PS approved the establishment of the RIPP. As a result of remodeling, the Program now has a budget allocation, and more staff members have been posted. Moreover, they have annual work plans which clarified that their mission is to increase production, productivity, and activities in the rice sector.

### Increased commitment to rice sector development on the part of policy makers

Initially the government was not supportive of rice. The multi-sectoral approach was a novel idea that led to some quick wins and increased attention on rice by the government whereas it previously saw rice along with maize and Irish potatoes one of the three key food and nutritional security crops. After CARD started, the ministry's management has come to prioritize the challenges that the rice sector is facing.

Also, the Secretariat had a meeting with the Ministry, requested by the Kenyan Cabinet Secretary to understand the business environment and issues for private stakeholders in rice sector in Kenya.

## Increased interest in becoming a member of Africa Rice

The government has realized the importance of rice in the country, which made them think about becoming a member of AfricaRice.

# 4.5.5. Success factors and challenges Success factors

#### **■**Government

#### Ownership and support from high-level government officials

The approval by PS was the key to facilitating CARD activities in the country. Thanks to the support from PS and establishment of RIPP, the government has allocated human and financial resources to implement the NRDS.

#### Government structure for implementation

The RIPU was remodeled to conform to the program. As a result, they are able to retain their staff and also strengthen material and financial resources to make the NRDS process work.

#### ■Secretariat

#### Communication

Whenever the government needs any help, the CARD Secretariat's assistance would be available. The fact that the Secretariat is located in Kenya may have facilitated frequent communication between the Secretariat and the CARD focal point.

## Advocacy for government high-officials

As mentioned earlier, CARD was helpful in advocacy for the PS. The Secretariat's visits to PC led to the establishment of the RIPP, as well as the increased commitment.

## Challenges

#### **■**Government

## Number and capacity of government officials

Although a reasonable amount of human resources was allocated, the marketing skill of CARD focal point is limited. The focal point considers that they have difficulty in gaining the understanding of development partners and formulating more projects.

## Financial resources

The budgetary allocation for RIPU/RIPP has never been enough to attract development partners for funding.

#### ■ Secretariat

#### Provision of personnel

The CARD secretariat should have more consultants on the ground for the successful implementation of NRDS. The Kenyan government has obtained necessary assistance from the Secretariat, but when the Secretariat is occupied with supporting other countries, the government would be required to consider that availability of the Secretariat and know the right timing to request for support.

## ■SC members and partner organizations

## <u>Inclusion in organization's development assistance strategy/policy</u>

Support to fund matching activities can be also provided at the regional level among SC members. CARD may be able to identify the donors who are interested in rice promotion from their development assistance strategy/policy.

#### **■**Others

## Private-sector involvement

The involvement of the private sector which includes farmers and other stakeholders should be enhanced. As the example of machinery showed, if the private sector participates in the discussion, they will start working and expanding the sector independently, but as of now, the development of the rice sector still heavily relies on the intervention on the government.

## Availability of reliable statistics and evaluation of progress

They need baseline data when starting the Initiative, so that they would be able to measure the impact. The RIPP is trying to collect data with the support from FAO, but more support is necessary.

# 4.6 Group 1: Madagascar

## 4.6.1. Context/background

## **Basic country information**

Republic of Madagascar						
Exchange rate (2017) <sup>137</sup>	2,899.40 M	IGA = 1USD				
Land 138	587,041 sq	km				
Population (2016) <sup>139</sup>	24,430,325		The state of the s			
Climate <sup>140</sup>	Tropical a inland, arid	long coast, temperate in south				
Languages <sup>141</sup>	French, Ma	llagasy, English				
Ethnic groups (2014 est.) 142		Malayo-Indonesian (Merina and related Betsileo), Cotiers (mixed African, Malayo-Indonesian, and Arab ancestry—Betsimisaraka, Tsimihety, Antaisaka, Sakalava), French, Indian, Creole, Comoran				
Per capita GDP (2017) 143		404.937 USD per capita				
Per capita GDP Growth rate (	2017) 144	4.5 %				
Population growth rate (2016)		2.54 %				
Age composition of population	n	0-14 years: 40.17%				
$(2016 \text{ est.})^{146}$		(male 4,947,260/femal	le 4,865,379)			
		15-24 years: 20.44%				
			(male 2,503,395/female 2,489,482)			
		25-54 years: 31.83%				
		(male 3,889,063/female 3,887,633)				
		55-64 years: 4.31%				
		(male 511,336/female 540,868)				
		65 years and over: 3.26%				
		(male 360,520/female				
Population % between 15-54	years <sup>147</sup>		52.27 %			

<sup>137</sup> Oanda, https://www.oanda.com/lang/ja/currency/converter/ (31st July 2017)
138 CIA (Central Intelligence Agency), "The World Factbook"
139 Ibid.
140 Ibid.
141 Ibid.
142 Ibid.
144 Ibid.
145 CIA (Central Intelligence Agency) "The World Factbook"

Hold.
 CIA (Central Intelligence Agency) "The World Factbook"
 Ide Ibid.
 Ibid.

Unemployment rate (both sexes; aged	2.3	%
$15+)(2016)^{148}$		
FDI inflow (2015) <sup>149</sup>	517	Million USD
Internet penetration (percentage of	4.17	%
individuals using the Internet) (2015) <sup>150</sup>		
Mobile penetration (mobile-cellular	44.12	%
telephone subscriptions) (2015) <sup>151</sup>		
Consumer Price Index growth	7.83	
$(1960-2016)^{152}$		

## Information on the country's rice sector

#### Level of rice demand

Rice is the staple food for the majority of people in Madagascar, and it is its principal subsistence crop. The average consumption of rice was estimated to be 165 kg/capita/year in the early 1970s, decreasing to 113.6 kg/capita/year in 2005, then to 97 kg/capita/year in 2010. However, considering that the recent decrease is believed to have resulted from a decline in production during the political crisis in 2009-2014, consumption is expected to increase as supply increases. Coupled with an annual population growth of 2.8% and plans for export, rice demand is expected to be on an upward trajectory. 155

## The importance of rice for the economy and food security

Rice is the No. 1 crop in terms of acreage and volume. In 2012, 4,737,965 tons of rice were produced, occupying 60% of cultivated land. 156 Furthermore, 85% of crop growers were rice growers. 157 Ricegrowing is also the country's principal economic activity, contributing to 43% of agricultural GDP and to 12% of total GDP. 158 Given this contribution, rice serves as a barometer for both agricultural and economic growth. Furthermore, it functions as a price barometer for other agricultural products, including staple products.

Madagascar is still a net importer of rice, importing 274,000 tons of rice in 2015, and uses its foreign currency reserves for that purpose.<sup>159</sup> Their NRDS proposes a production increase, which will allow

<sup>148</sup>ILO STAT (http://bit.ly/2oIwFux)

<sup>149</sup> Worldbank World Development Indicators, 27/4/2017 update

<sup>&</sup>lt;sup>150</sup>ITU Country ICT Data (until 2015)

<sup>151</sup> Ibid.

<sup>&</sup>lt;sup>152</sup>AFDB Socio Economic Database

<sup>153</sup> Ministere Aupres de la Presidence en Charge de l'Agriculure et de l'Elevage, "Strategie Nationale de Developpement Rizicole (SNDR) 2016", February 2017

<sup>154</sup>Ibid.

<sup>155</sup> Ibid.

<sup>&</sup>lt;sup>156</sup>Rakotoson Philibert, "THE CARD/NRDS/CAADPP PROCESS IN MADAGASCAR", undated presentation material

<sup>157</sup>Ibid.

<sup>158</sup> Ibid.

<sup>159</sup>Ministere Aupres de la Presidence en Charge de l'Agriculure et de l'Elevage, "Strategie Nationale de Developpement Rizicole (SNDR)

Madagascar to achieve self-sufficiency and to become a net exporter of rice, mainly to the rest of Africa.

## Donors' interest in rice development

Japan is regarded as the leader in rice development assistance in Madagascar and has also been leading the agriculture sector donor coordination platform (GBER) since May 2015. However, other donors such as the WB, IFAD, and AfDB are also keen to be involved in this sector and have been funding rice-related projects for some time. It is also worth noting that for some of these donors, rice is a component of their project rather than being the only focus.

## Positioning of rice development and NRDS within priority policies

Rice is recognized as the most important crop in Madagascar. By the time the CARD initiative began, the country already had a "Policy Letter for the Development of Rice Growing until 2010", reflecting its importance in the agriculture sector. NRDS is positioned as part of the National Plan for Investment in Agriculture, Livestock, and Fisheries (PNIAE), which was developed under the CAADP initiative. It is the only crop with a specific strategy in this government plan.

#### Authorization status of NRDS

Both the initial and the revised NRDS of Madagascar have been approved by the Ministry of Agriculture and Livestock (MPAE) and validated by stakeholders. The revised NRDS is currently in the process of cabinet approval. The NRDS and sub-sector strategies now function as the point of reference for both the MPAE and for donors in developing rice-related projects.

## Existence of champions such as high-ranking ministry officials who support NRDS

Top management support for NRDS formulation and implementation was observed to be strong. The current Minister of Agriculture and Livestock demonstrated leadership through direct involvement in editing some parts of the revised NRDS. Similarly, although CARD is not specifically part of his Terms of Reference (TOR), the Secretary-General keenly assisted in the NRDS development process, providing guidance, focus and monitoring deadlines.

#### Government structure for NRDS implementation

The Rice Development Promotion Department (DPDR), a department directly attached to the Director General for Agriculture under the MPAE, is responsible for the promotion and coordination of rice development in Madagascar at both central and regional government levels. This department is

mandated with the implementation of NRDS. Eleven staff have been allocated to this department, and the director of DPDR serves as the CARD focal point.

For oversight, a platform for consultation on the management of the rice sector (PCP-Riz), which was set up in 2005 and attached to the Prime Minister's office because of its inter-ministerial composition, is expected to assume a key role in monitoring the implementation of the NRDS. This is a multistakeholder platform that aims to strengthen collaboration between the public and private sectors. As the platform has not been active, the revised NRDS advocates its revitalization. The DPDR provides secretariat support to the PCP-Riz.

Furthermore, at the regional level, each Regional Director (DRAE) is expected to provide leadership for implementation of the NRDS in their respective regions. There is a regional equivalent of PCP-Riz that serves as the platform for coordination and collaboration between the relevant ministries and other stakeholders at the regional level.

## 4.6.2. **Output**

## Status of the NRDS process

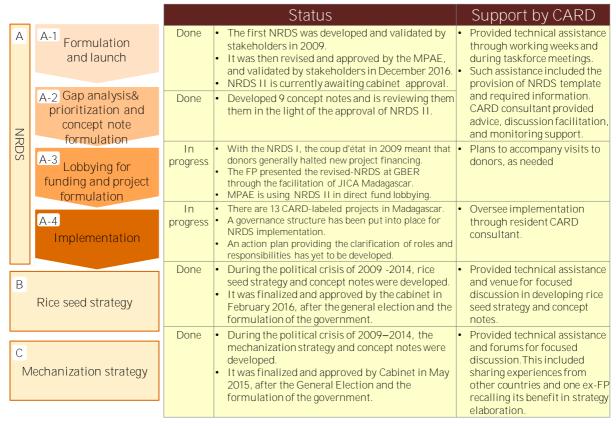


Figure 20: Status of NRDS Process in Madagascar

## List of CARD-labeled projects

These CARD-labelled projects are/were implemented in Madagascar according to the CARD Secretariat.

Table 16: List of CARD-labeled projects in Madagascar

Name of the Project	Donor	Duratio n	Modalit y	Budget	Area of Intervention (Sub-Sector)	Area of Intervention (Geographic)	Outputs/Activities
Project for Rice	JICA	2009-	Technica	800	Productivity	Alaotra-	1. Integrated technical packages for
Productivity		2015	1	million	Improvement,	Mangoro,	rice productivity improvement are
Improvement in			cooperat	Yen	Extension	Bongolava,	developed through the project. 2.
Central			ion			Analamanga,	Seed multiplication and distribution
Highland						Itasy,	systems are promoted under the
(PAPRiz)						Vakinakaratra	Project. 3. Linkage among
							stakeholders in the focal Regions is
							strengthened. 4. Technical
							instruction materials are created for
							disseminating integrated technical
							packages.
Support for	IFAD	2009-	Loan	42 million	Irrigation,	Regions of	
Strengthening		2019		USD	Extension,	Anosy,	
Organizations					Access to	Androy, haute	

and Agricultural Production (AROPA)  Project for the Rice Development Centers (Ambohibary and Ankazomiriotra	AfricaRi ce	2013- 2020	Grant		Credit, Organization of Producers  Irrigation and Water Control, Access to Inputs, Quality Improvement, Marketing	Matsiatra, ihorombe, Amoron'i Mania Highlands of the Vakinakaratra region in the central zone	Integrated rice cultivation
centers) Policy and Human Resources Development (PHRD)	WB/Gvt of Japan		Loan	12 million USD	Seed	Regions of Itasy, Boeny, Alaotra Mangoro	Improved yield, rice production
Inventory Project of Rural Roads Serving Rice-growing basins	WB	2015- 2016	Loan		Access to Inputs, Marketing	National	Integrated rice cultivation
	ЛСА	2015- 2020	Technica 1 cooperat ion	million	Productivity Improvement, Extension, Environmental Protection	Alaotra- Mangoro, Bongolava, Analamanga, Itasy, Vakinakaratra, and one new region	(i) Development of a framework for national dissemination of rice farming techniques; (ii) Dissemination of rice farming techniques to the newly targeted region; (iii) Further dissemination of rice farming techniques in the Central Highlands; (iv) Dissemination of environmental protection
the Irrigation System Rehabilitation Project in Southwest Lake Alaotra (the Detailed Concept)	ЛСА	2016- 2018	Grant	106 million Yen	Irrigation	No information	No information
Project to Support Development in the Menabe and Melaky Regions – Phase II (AD2M 2)	IFAD	2016- 2022	Loan		Infrastructure, Quality Improvement, Access to Market	Melaky and Menabe Regions	Improved water management. Access to market. Improved yield and productivity
PEPBM Component (PRBM2): Irrigation Component - Agricultural Equipment Lease	AfDB	2017- 2021	Loan	61.4 million USD	Access to Credit, Quality Improvement	District Morombe. Bas Mangoky	Improved water management. Dissemination of adapted mechanization equipment : rental and service
Component PROJER2: Agricultural Equipment Lease	AfDB		Loan		Access to Credit, Quality Improvement		Leasing and rental of adapted mechanization equipment
The Project for Breakthrough in Nutrient Use Efficiency for Rice by Genetic	JICA	2017- 2022	SATREP S	400 million Yen	Research, Productivity Improvement, Extension	Antananarivo, Analamanga region, Vakinakaratra region,	(i) Identification of field distribution and nutrient deficiency for rice cultivation; (ii) Development of varieties with superior nutrient absorption and usage effectivity;

Improvement and Fertility Sensing Techniques in Africa						Mangoro region	(iii) Development of a production system for rice with superior nutrition absorption and usage effectivity; (iv) Impact assessment of the developed technology; (v) Dissemination of the developed technology
The Project for	JICA	2017-	Grant	3.048	Irrigation	Irrigation	
Rehabilitation of		2023		billion Yen		district PC23	
Irrigation						southwest of	
System in						Alaotra Lake	
South-West of						and the upper	
Alaotra Lake						basin	
Programme	IFAD	2018-	Loan	250			
DEFIS		2027		million			
				USD			

## **Intervention areas** South-South Cooperation Capacity Areas that have progressed well Approach Development Areas that have not progressed well Approach Inputs 1. Seed Approach by Agro-Ecology 2. Fertilizer Value Chain Approach 3. Irrigation and water control Production $\Box$ Information and knowledge Human resource capacity A. Policy development 4. Technology dissemination Provision/support Infrastructure 5. Mechanization Post-harvest processing 6. Post-harvest processing and marketing Marketing Cross-cutting sub-sectors 7. Research and technology 8. Access to credit/finance

Figure 213: Intervention Areas in Madagascar

According to the CARD focal point, the areas of <u>1. Seed</u>, <u>5. Mechanization</u>, and <u>7. Research and technology</u> have shown progress. <u>A. Policies development</u> has progressed with NRDS and rice seed and mechanization strategy elaboration and articulation, and during this process there has also been <u>D. Information and knowledge</u> sharing. <u>Technical assistance</u> as well as training have been provided with donor support, which contributed to enhancements in <u>E. Human resource capacity</u> and technical

backstopping. Producers are increasingly using certified seeds and the government has been involved in research in seed quality improvements. Furthermore, some new donor projects have included seed and mechanization (production-level) aspects in order to implement the two sector strategies.

<u>The area of *B. Infrastructure*</u> remains weak for many parts of the value-chain, including a lack of rice seed storage, research laboratories, and test and control centers for mechanized equipment. Limited resources have been directed to these areas. In addition, the <u>6. Post-harvest and marketing</u> aspect has seen little progress.

#### 4.6.3. **Outcome**

#### **Human resource development**

For policy makers, a number of training sessions targeting taskforce members have been organized in Japan and third countries. The technical advice and experience and information sharing at these sessions have contributed to the policy-making and policy-implementation capabilities of participants. The Secretary-General of the MPAE also visited Uganda in order to learn about the implementation structure of a commodity-focused strategy. This learning was beneficial in enhancing the implementation capabilities of policy makers within MPAE.

Furthermore, some policy makers mentioned that the NRDS and sub-sector strategy elaboration process (focused discussions at taskforce meetings and working weeks, articulation of ideas in writing) in themselves have been beneficial for the clarification of timing, budget, and priority areas and have empowered them to strategically communicate with the donors and the government.

#### Project formulation and implementation

#### Contributions to increase in rice sector projects funded by the government and donors

With the first NRDS, implementation was limited due to the political crisis of 2009-2014 as investors, including donors, halted project financing in the new, unstable environment. However, current discussions regarding prospective projects give hope for an increase in financing going forward.

## Contributions to efficient, effective, and strategic project formulation

The NRDS and sub-sector strategies now function as the point of reference for both the MPAE and donors in developing rice-related projects. A couple of donor projects currently being developed sought guidance from the NRDS in order to ensure alignment with the Malagasy government's intentions, which are now clear as a result of their explicit articulation.

#### Contribution of the CARD focal point in promoting projects

The CARD focal point functions as the nexus of rice development promotion in Madagascar and provides a clear point of contact for both the government and donors. Equally important is that the focal point is specifically assigned to the rice sector and has dedicated staff who have clear incentives to work for the promotion of rice development.

Contributions to correlative improvements and timing adjustments between governments and donors NRDS and sector strategy formulation have prompted discussions regarding rice sector development amongst donors, and with the establishment of the DPDR, improved correlations and timing adjustments can be expected.

#### 4.6.4. **Impact**

## Quantitative impact

Table 17: Production, consumption, and self-sufficiency of rice in Madagascar

(1000MT)	2008	2009	2010	2011	2012	2013	2014	2015	2016	2017
Production of rice (paddy) FAO <sup>160</sup>	3,914	4,540	4,738	4,300	4,551	3,611	3,978	3,722	3,816	N/A
Production of rice (paddy) USDA <sup>161</sup>	3,914	4,541	4,738	4,300	4,552	3,611	3,978	3,700	3,816	3,200
Production of rice (milled) USDA <sup>162</sup>	2,505	2,906	3,032	2,752	2,913	2,311	2,546	2,382	2,442	2,048
Consumption of rice (milled) USDA <sup>163</sup>	2,615	3,016	3,172	2,902	3,133	2,871	2,746	2,562	2,717	2,548
Self-sufficiency of rice <sup>164</sup>	95.8%	96.4%	95.6%	94.8%	93.0%	80.5%	92.7%	93.0%	89.9%	80.4%

Table 18: Production targets for rice in the NRDS

(1000 MT)	2008	2018
Rain-fed <sup>165</sup>	554	1,800
High season <sup>166</sup>	3,532	7,150
Off-season <sup>167</sup>	828	3,150
Total	4,914	12,100

<sup>&</sup>lt;sup>160</sup> FAO STAT database "Crops" (http://www.fao.org/faostat/en/#data/QC) 10/1/2018 update

<sup>&</sup>lt;sup>161</sup> Calculated based on United States Department of Agriculture (USDA) PSD online database "Grains" 8/10/2017 update

<sup>162</sup> USDA PSD online database "Grains" 8/10/2017 update

<sup>&</sup>lt;sup>164</sup> Calculated based on USDA PSD online database "Grains" 8/10/2017 update

<sup>165</sup> Supra note 153.
166 Ibid.

<sup>&</sup>lt;sup>167</sup> Ibid.

## Qualitative impact

#### Establishment of the DPDR

The DPDR was established under the MPAE in April 2016 through a ministry reorganization that saw the Ministry of Agriculture merging with the Ministry of Livestock. The responsibility for CARD-related activities shifted from the Rural Engineering Department (overseeing irrigation, etc.) to this new department, with the director of the DPDR serving as the CARD FP. The establishment of this department clarified the principal responsibility for rice development and promotion within the country. While both the CARD Consultant and JICA experts had encouraged the department's establishment, it was ultimately the Ministry's decision which was influenced by the experience-sharing from Uganda's rice desk, and is a reflection of the Ministry's commitment to rice sector development.

### Increased commitment to rice sector development on the part of policy makers

Several of the stakeholders' accounts suggested increased commitment. For example, within the NRDS II formulation process, taskforce members owned the research and drafting processes. Furthermore, the Minister of Agriculture and Livestock displayed strong leadership and commitment during the formulation period, drafting some parts of the NRDS II by himself.

## Application to other rice sub-sector strategy formulation

Seeing the benefits of the NRDS and rice seed and mechanization strategy formulation, the MPAE started to develop a sub-sector strategy on extension on its own accord. The MPAE is currently seeking CARD support for this.

#### Application to other strategy formulation

CARD's approach to developing NRDS (e.g. working weeks for focused discussion) was applied in articulating the CAADP investment plan. This application was facilitated by the focal point for CARD and CAADP, as the focal point for both initiatives were the same person at the time.

#### Application in the health sector

Recognizing the benefits to rice sector development, the Ministry of Health decided to adopt the SIEM matrix approach used by CARD for 1) mapping the health sector and determining the main leverages in the sector, 2) reviewing existing interventions, 3) gap analysis, and 4) prioritizing interventions, in order to enable strategic lobbying for sector funding.

## Facilitation of the establishment of an AfricaRice office in Madagascar

According to the former Permanent Secretary of MPAE and the CARD Consultant, the establishment of an AfricaRice country office in Madagascar was indirectly influenced by CARD's promotion of the rice sector in that country. In inviting the establishment of this office, the government clearly had in mind the roles AfricaRice would be able to play in the implementation of NRDS.

# 4.6.5. Success factors and challenges Success factors

#### **■**Government

## The importance of rice for the national economy and/or food security

Rice was already identified as the No. 1 strategic crop in Madagascar by the time the CARD initiative began. Madagascar hopes to reduce the burden on foreign exchange caused by rice imports and envisions exporting rice to other African countries.

## Number and capacity of government officials

Madagascar was successful in nominating focal points with strong coordination skills as well as the ability to identify appropriate members for the taskforce and manage them. Positive feedback concerning past focal points (limited to the current one as he is still new to his role) was shared in regard to the assignment of roles and responsibilities among taskforce members, the monitoring of progress, and feedback-sharing from the CARD General Meeting with taskforce members. The taskforce members themselves worked very hard to prepare the strategies and concept notes despite the political crisis of 2009-2014, looking beyond the immediate problem of international aid suspension and preparing for the future.

## Ownership and support from high-level government officials

As previously mentioned, leadership was demonstrated by the Minister and the Secretary-General. This not only facilitates work within the MPAE but is also beneficial in influencing other related ministries.

#### ■CARD Secretariat

#### Provision of personnel

In Madagascar there is a resident CARD Consultant who is a local and an ex-government official. The CARD Consultant is a former governor of a region and a former Deputy Minister for Agriculture in the central government. As such, he is influential within MPAE and in the agriculture sector in general. Further, his residency in Madagascar affords the consultant the ability to provide support on a more frequent and ad-hoc/informal basis either through his own initiative or through requests from

local stakeholders.

#### ■SC members and Partner Organizations

#### JICA's support

JICA Madagascar took the initiative in facilitating an opportunity for the focal point to introduce CARD/NRDS at a GBER meeting. Further, although these have not yet been realized, JICA Madagascar is speaking with other donors, seeking possible partnerships in rice projects, as well as encouraging them to conduct workshops together on topics of mutual interest, such as the rice value chain. In the absence of an organized system of SC member coordination at the country level, such support by JICA Madagascar is contributing to the promotion of CARD and facilitating coordination among donors on the ground.

Furthermore, the JICA experts' involvement has been instrumental. The Technical Advisor, who is attached to the Minister of Agriculture and Livestock is a member of the NRDS taskforce and is closely supporting the policy formulation and capacity building of policy makers. In the past, he has also used some of his own budget to finance the NRDS printing costs for distribution at stakeholder validation meetings. Further, JICA's rice project, PAPRIZ, has three JICA experts embedded in the MPAE who provide technical input in the policy formulation and implementation phases.

## Challenges

#### **■**Government

## Financial resources

With a small fiscal basis, the MPAE has limited financial resources for implementing the NRDS by themselves. Furthermore, there are constraints on donor fund mobilization. Some of the reasons discussed were: 1) some donors are looking for a more integrated approach or concept notes covering multiple sectors within agriculture, multiple sub-sectors of the rice value chain, and the enabling environment; 2) donors have their own strategies based on their own interests; and 3) donors are only slowly regaining their confidence in the government (donors are concerned about the governance and project management capacity of the government).

## Number and capacity of government officials

The DPDR requires an increased number of personnel as well as capacity in donor coordination and project management, posing implementation challenges.

## Action plan for NRDS implementation

An action plan for NRDS implementation is yet to be made; such a plan would clearly have to delineate the roles and responsibilities of each stakeholder.

#### ■SC members and Partner Organizations

#### Awareness of CARD

There is lack of knowledge regarding CARD's specific objectives, activities, and role among some of the SC local offices, as the CARD follow-up was conducted predominantly at the high level.

Even among those with knowledge, there were some who commented on the lack of information and lack of knowledge in regard to where to access CARD's institutional knowledge (e.g., good practices, lessons learned).

#### Communication between the SC member representative and SC local office

A general disconnect between the HQ-level SC member participating in the SC and the SC local office was also observed.

#### **■**Other

#### Availability of reliable statistics and evaluation of progress

The last agricultural census was conducted in 2004, so the statistics used for the NRDS elaboration and articulation are regarded as unreliable, posing a challenge for implementation. However, it is equally true that the revision of NRDS sparked such discussions and has been a contributing factor in the current talks for conducting an agricultural census—a positive development, if it is realized.

# 4.7 Group 1: Mali

#### Context/background 4.7.1.

## **Basic Information of the country**

Republic of Mali					
Exchange rate (2017) <sup>168</sup>	601.999 XC	DF=1USD			
Land 169	1,240,192 s	qkm			
Population (2016) 170	17,467,108				
Climate <sup>171</sup>	Subtropical	to arid; hot and dry	Or		
	(February to	o June); rainy, humid,		and the state of t	
	and mild (J	une to November);			
	cool and dr	y (November to		Fry 2	
	February)				
Languages <sup>172</sup>	French, Bar	mbara,			
	Peul/Foulfo	oulbe, Dogon,			
		ninke, Malinke,			
		erma, Minianka,			
	•	Senoufo, Bobo			
Ethnic Groups (2012-13 est.)	173	Bambara, Fulani (Peul), Sarakole, Senufo, Dogon, Malinke,			
		Bobo, Songhai, Tuareg, Malian, and from number of			
		Economic Community of West African States			
Per capita GDP (2017) 174		82	6.509	USD per capita	
Per capita GDP Growth rate	,		5.2	%	
Population growth rate (2016	(i) 176		2.96	%	
Age composition of population	on	0-14 years: 47.27%			
$(2016 \text{ est.})^{177}$		(male 4,145,290/female 4,110,642)			
		15-24 years: 19.19%			
		(male 1,601,474/female 1,751,161) 25-54 years: 26.82%			
		(male 2,173,415/female 2,511,844)			
		55-64 years: 3.76%		,	
		(male 327,923/female		(6)	
		65 years and over: 2.95%		4)	
Population % between 15-54 years <sup>178</sup>		(male 257,519/female	258,54 46.01	<sup>9</sup> / <sub>0</sub>	
Unemployment rate (both sex	•				
$(2016)^{179}$	i, age 15 1		8.1	%	

<sup>168</sup> Oanda https://www.oanda.com/lang/ja/currency/converter/ (31st July 2017)
169 CIA (Central Intelligence Agency) "The World Factbook"
170 Ibid.
171 Ibid.
172 Ibid.
173 Ibid.
174 IMF
175 Ibid.
176 CIA (Central Intelligence Agency) "The World Factbook"

<sup>176</sup> CIA (Central Intelligence Agency) "The World Factbook"
177 Ibid.
178 Ibid.
179 ILO STAT (http://bit.ly/2oIwFux)

FDI Inflow (2015) 180	153	Million USD
Internet penetration (% of Individuals using the Internet) (2015) <sup>181</sup>	10.34	%
Mobile penetration (Mobile-cellular telephone subscriptions) (2015) <sup>182</sup>	139.61	%
Consumer Price Index growth (1960-2016) 183	1.81	

## Information on the country's rice sector

#### Level of rice demand

According to the CARD focal point, rice is one of the four most important crops in the country. Annual rice consumption increased from about 50kg per person in 2008 to more than 100 kg per person in 2016 out of the annual consumption of other cereals of more than 200 kg per person which includes millet, sorghum, maize, rice, wheat and fonio. Rice is the foremost cereal consumed in urban areas. Rice is also a very strategic commodity that is consumed during religious celebrations and social events such as weddings and baptisms, and hence supply shortfalls in rice is not tolerated by consumers.

## The importance of rice for the economy and food security

Mali reached a paddy rice production of 2.7 million tons in 2016.<sup>186</sup> Now, Mali is the second biggest producer in West Africa after Nigeria, and 90 % of Malian rice consumption is covered by domestic production. Mali is expected to further enhance its status as a rice exporter in West Africa considering its production potential, if they can solve security issues.

The rice sector comprises about 5% of Mali's GDP.<sup>187</sup> Each year, it generates more than FCFA 200 billion. <sup>188</sup> Rice is grown in all the agricultural areas of the country, on about 1 million hectares of land out of more than 3 million hectares of land with the potential to grow rice.

#### Donors' interest in rice development

As rice is prioritized by the Malian government, likewise the development partners and donors have also been strongly supportive of the country's rice sector, especially in regard to financing of

<sup>183</sup> AFDB Socio Economic Database

<sup>&</sup>lt;sup>180</sup> Worldbank World Development Indicators, 27/4/2017 update

<sup>&</sup>lt;sup>181</sup> ITU Country ICT Data (until 2015)

<sup>182</sup> Ibid

<sup>184</sup> Calculated based on USDA PSD online database "Grains" 8/10/2017 update and CIA (Central Intelligence Agency) "The World Factbook"

<sup>185</sup> République du Mali, Ministere de l'Agriculture

<sup>186</sup> FAO STAT database "Crops" (http://www.fao.org/faostat/en/#data/QC) 10/1/2018 update, USDA PSD online database "Grains" 8/10/2017 update

<sup>187</sup> Projet Initiative Pauvreté-Environnement IPE- Mali "Etude économique de l'environnement pour le secteur du riz au Mali," 2014
188 Ibid

irrigation scheme development, promoting certified seeds, improving soil fertility and implementing processing units. Due to the donors' support for funding the Malian rice sector, one can deduce that they are also interested in supporting the CARD initiative.

## Positioning of rice development and NRDS within priority policies

Rice is referred to in the government documents and speeches of high rank government officials as a strategic foodstuff given its high consumption, the size of the revenues generated, and the importance of stakeholders in the sector. For instance, the National Framework for the Fight against Poverty (NFFP) 189 confers on rice the role of an engine for economic growth and, especially, for the diversification of exports through the implementation of the "land security policy". 190 In 2016, CARD worked with the government to launch the revision process of NRDS as there was an urgent need to align NRDS with the revised agricultural policy in the country. On the other hand, the alignment of NRDS with CAADP Investment Plan has not been clarified yet.

## Authorization status of NRDS

The government started developing their first NRDS in 2008, and the NRDS became government strategy upon the approval of the Minister of Agriculture. For the revised strategy, the government basically underwent the same approval process.

#### Existence of champions such as high-ranking ministry officials who support NRDS

There is a commitment on the part of the Malian government to implement these policies or strategies; there are also advocates such as senior ministry officials who support the implementation of NRDS policies and strategies. The Mali government has implemented an important mechanism for the development of rice cultivation through the establishment of five offices and several Rice Development Agencies, along with seed companies and a farmer's organization.

#### Government structure for NRDS implementation

The Directeur Général de l'office de Protection des Végétaux, Ministry of Agriculture is in charge of the development and implementation of NRDS.

The CARD focal point has been the same person for years. During his assignment, the focal point was promoted as a result of his contribution through the CARD Initiative. Task force members have also been achieving their goals at a technical level. In regard to the implementation mechanism, apart from technical meetings for policy development (namely, working weeks during NRDS development) and international CARD meetings, the Mali government organizes normal meetings when there are topics

<sup>189</sup> Cadre stratégique de lutte contre la pauvreté (CSLP) 2002-2006 and 2007-2011, and Cadre stratégique de croissance et de lutte contre la pauvreté (CSCRP) 2012-2017

<sup>&</sup>lt;sup>190</sup> Republic of Mali, Ministry of Agriculture, "National Strategy for the Development of Rice Growing," 2009

to be discussed within the government. That said, technical meetings are not institutionalized.

## 4.7.2. **Output**

## Status of the NRDS process

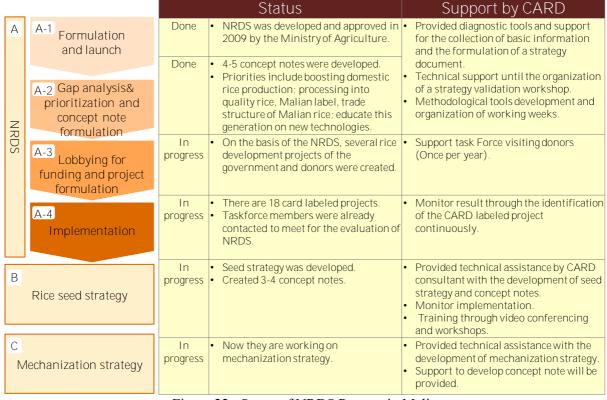


Figure 22: Status of NRDS Process in Mali

#### List of CARD-labeled projects

These CARD-labelled projects are/were implemented in Mali according to the CARD Secretariat.

Table 19: List of CARD-labeled projects in Mali

Name of the Project	Donor	Dura tion	Modali ty	Budget	Area of Intervention (Sub-Sector)	Area of Intervention (Geographic )	Outputs/Activities
Office Enhancement			Grant	5	Water		Sustainable rice production is
System Faguibine		2017		billion	management/Irrigation	zone of the	promoted through the improvement of
(OMVF)				FCFA	, Extension, Rice	Faguibine	the rice value chain in irrigated area
					Production,	System	(paddy production, quality seed
					Commercialization,		production, post-harvest equipment,
					Quality Improvement	Diré and	technical support, etc.)
						Tombouctou)	
Plan Office Support	the	2009-	Grant,	3.16	Water	ON/zone	Sustainable rice production is
Program in Niger	Netherla	2016	Loan	billion	management/Irrigation		promoted through the improvement of
(PACOP)	nd	(2017		FCFA			the rice value chain in irrigated area
2 2		)	~	10.60		03.77	
Support Program for	EU	2010-	Grant,	19.68	Water	ON/zone	Sustainable rice production is

the Implementation of the Plan Office Contract of Niger (PAMOCP-ON)		2016 (2017 )		billion FCFA	management/Irrigation		promoted through the improvement of the rice value chain in irrigated area
Agricultural Productivity in Mali (PAPAM)	WB, IFAD, EU and GEF	2018		FCFA	Water management/Irrigation (large scale irrigation area (7,200 ha) and small scale irrigation in low land area (4,600ha)	Koulikoro and Mopti	Sustainable rice production is promoted through the improvement of the rice value chain in irrigated area
Office du Niger Development Support Project (PADON II)	AFD	2018			Water management, Development of irrigation schemes (1,900 ha)	ON/zone	Sustainable rice production is promoted through the improvement of the rice value chain in irrigated area
Sustainable Improvement of the Productivity and Competitiveness of Rainfed Rice and Lowlands in the Sikasso Region (CRRA), Mali	AGRA	2014- 2017	Grant	442 million FCFA	Water Management, Production	Sikasso region	Sustainable rice production and competitiveness in rainfed area and low-land are promoted
Maintenance, Infrastructure Development and Extension ON (Contract Plan)	GRM	2014- 2018	Grant	35 billion FCFA	Water management/Irrigation , Tech Dissemination, Rice Production, Commercialization, Quality Improvement	Circles of Macina and Niono	Sustainable rice production is promoted through the improvement of the rice value chain in irrigated area (paddy production, quality seed production, post-harvest equipment, technical support, etc.)
	EU/VEC O/SOS Faim	2014- 2018	Grant		Organization of actors among the rice value chain	Whole country	Good governance among rice value chain is promoted
Support Project for the National Strategy for Irrigation Development (PASNDI) Phase III	Spain	2014- 2018	Grant, Loan	1.44 billion FCA	Water management/Irrigation	ON/zone	Sustainable rice production is promoted through the improvement of the rice value chain in irrigated area
Partnership for the	FAO/Ven eZuela	2015- 2016	Grant		Organization of actors among the rice value chain	Whole country	Good governance among rice value chain is promoted
Office Rice-Segou (8th Plan Contract)	GRM	2015- 2017		FCFA	Water management/Irrigation , Extension, Rice Production, Commercialization, Quality Improvement	Baraouéli	Sustainable rice production is promoted through the improvement of the rice value chain in irrigated area (paddy production, quality seed production, post-harvest equipment, technical support, etc.) 34,000 ha for a production of 85,000t of paddy/year
Contract State-Plan Office Irrigated Perimeter of Baguinneda (OPIB)	GRM	2015- 2017	Grant	2.11 billion FCFA	Water management/Irrigation	Baguinéda commune	Sustainable rice production is through the improvement of the rice value chain in irrigated area
	GRM	2015- 2018	Grant	10 billion FCFA	Water management/Irrigation	Sikasso region	Sustainable rice production is through the improvement of the rice value chain in irrigated area
Office Rice Mopti (7th Contract-State Plan-ORM)	GRM	2016- 2018	Grant	FCFA	Water management/Irrigation , Extension, Rice Production, Commercialization,	Mopti	Sustainable rice production is promoted through the improvement of the rice value chain in low land and irrigated area (paddy production, quality seed production, post-harvest

					Quality Improvement		equipment, technical support, etc.)
Support Project at the Office du Niger (PAON)	Canada	2016- 2020	,		Water management/Irrigation	ON/zone	Sustainable rice production is promoted through the improvement of the rice value chain in irrigated area
4th 'State-ODRS Contract Plan	GRM	2017- 2019	Grant		Water management/Irrigation	Selingué	Sustainable rice production is promoted (in average 25,000 t of paddy/year) through the improvement of the rice value chain in irrigated area
Support Project for the Rice Sector	VECO	2017- 2021	Grant	million FCFA	Organization of actors among the rice value chain, Production, processing	Whole country (San)	Sustainable rice production is promoted through the improvement of the rice value chain in irrigated area
Support to the Rice Inter-Branch	EU	2018- 2022	Grant	million	Organization of actors among the rice value chain	Whole country	The technical and organizational capacities of the actors among the rice value chain is strengthened

## **Intervention areas** South-South Cooperation Capacity Areas that have progressed well Approach Development Areas that have not progressed well Approach Inputs 1. Seed Approach by Agro-Ecology 2. Fertilizer Value Chain Approach 3. Irrigation and water control Production D. Information and knowledge Human resource capacity A. Policy development 4. Technology dissemination Ē Provision/support Infrastructure 5. Mechanization Post- harvest processing 6. Post-harvest processing and Marketing Cross-cutting sub-sectors 7. Research and technology 8. Access to credit/finance

Figure 23: Intervention Areas in Mali

In the beginning, the focus of the government was on production, and its focus gradually shifted to processing/harvesting and post-harvest loss, as indicated by the CARD focal point. Thus, according to the focal point, the production of paddy rice is the area that has progressed well, and it increased sharply to 2.7 million tons in 2016. Rice cultivation areas and rice yields have improved as well, while rice producers' income generated from the sale of surplus production has increased. Further, <u>I.</u>

<u>Seed production</u> has made notable progress with the emergence of the private sector in the production and distribution of rice seeds - several seed companies have sprung up and are operating normally.

On the other hand, agricultural <u>5. Mechanization</u> has not progressed well. Immense efforts have been invested in agricultural mechanization, but much remains to be done on fulfilling the need for mechanization in Mali, especially in the field of rice milling, processing and labeling of quality Malian rice, which is competitive on the international market.

## **4.7.3. Outcome**

## **Human resource development**

Rice stakeholders (producers, processors, senior officers, policy makers, researchers) have attended several training sessions on the development of rice production systems, thanks to the CARD initiative, the Government of Mali and other technical and financial partners. These training sessions focused on rice seed production, post-harvest rice activities, rice production and processing technologies, the management of water irrigation and the strategic axes of the Japan cooperation, among others.

## Project formulation and implementation

## Contributions to increase in rice sector projects funded by the government and donors

On the basis of the NRDS, several rice development projects of the government and donors were created and have contributed to the development of 100,000 ha of land, equipment for rice producers and processors (threshing machines, hullers, small rice plants, tillers and others), production and certification of rice seeds, and the restructuring of the rice sector, among others.

## Contributions to efficient, effective, and strategic project formulation

There was better planning of projects and efficient allocation of limited government resource. This is due to the better targeting of promising agricultural sectors in order to manage input subsidies and agricultural equipment, and also rice processing and sales links having been taken into consideration in funding schemes earmarked for rice development.

## Contribution of the CARD focal point in promoting projects

The focal point played the coordinator role for the rice sector in Mali. The rice sector's visibility in Mali depends largely on the organization, orientation, coordination, communication and archiving of documents that have been properly executed through the establishment of a focal point. On the other hand, no institutional body has been set up in Mali to coordinate and steer the rice sector.

Contributions to correlative improvements and timing adjustments between governments and donors Increasingly, projects and programs are taking into account all aspects of rice development, intervention areas, and avoiding duplication. The same applies to funding

## 4.7.4. **Impact**

## **Quantitative impact**

Table 20: Production, consumption, and self-sufficiency of rice in Mali

(1000MT)	2008	2009	2010	2011	2012	2013	2014	2015	2016	2017
Production of rice (paddy) FAO <sup>191</sup>	1,624	1,614	1,296	1,741	2,076	1,978	2,167	2,331	2,781	N/A
Production of rice (paddy) USDA <sup>192</sup>	1,623	1,951	2,308	1,738	1,923	2,212	2,168	2,451	2,769	2,669
Production of rice (milled) USDA <sup>193</sup>	1,055	698	842	1,130	1,250	1,438	1,409	1,515	1,800	1,735
Consumption of rice (milled) USDA <sup>194</sup>	900	950	1,000	1,200	1,350	1,500	1,650	1,750	1,850	1,900
Self-sufficiency of rice <sup>195</sup>	117.2%	73.5%	84.2%	94.2%	92.6%	95.9%	85.4%	86.6%	97.3%	91.3%

Table 21: Production targets of rice in NRDS

(1000MT)	2008	2018
Total <sup>196</sup>	1,608	3,970

#### Qualitative impact

## Sensitization of government and stakeholders to rice development

CARD initiative has played a central role in setting up the national rice development strategy. This strategy has also inspired the stakeholders - producers, processors and traders to play their part in promoting the rice sector.

## 4.7.5. Success factors and challenges

#### **Success factors**

#### **■**Government

The importance of rice for the national economy and/or food security

 $<sup>^{191}</sup>$  FAO STAT database "Crops" (http://www.fao.org/faostat/en/#data/QC) 10/1/2018 update

<sup>&</sup>lt;sup>192</sup> Calculated based on United States Department of Agriculture (USDA) PSD online database "Grains" 8/10/2017 update

<sup>193</sup> USDA PSD online database "Grains" 8/10/2017 update

<sup>(</sup>https://apps.fas.usda.gov/psdonline/app/index.html#/app/downloads?tabName=default)

<sup>&</sup>lt;sup>194</sup> Ibid.

<sup>&</sup>lt;sup>195</sup> Calculated based on USDA PSD online database "Grains" 8/10/2017 update

<sup>196</sup> Supra note 190.

As national rice demand has been increasing in line with population growth and urbanization, a tailormade policy is required to accommodate the latter.

## Other government policies

The development of rice fields and subsidized agricultural inputs and equipment by the government have significantly contributed to the achievement of the NRDS objectives.

## Challenges

#### **■**Government

## Government structure for implementation

Lack of coordination and steering body and weak funding for rice research remain challenges for the rice sector.

## Assignment of appropriate unit

The directorate that the current focal point belongs to is not in charge of the irrigation department. Also, it seems that there is not enough communication between the focal point, the deputy secretary and officers in charge of "cellule technique d'initiative de Riz". CARD should be careful about the assignment of the appropriate unit to facilitate the involvement of stakeholders within the government for the development of the rice sector.

## **■**Other

## External factors

Due to the security situation including the terrorist attacks of Boko Haram since 2012, the government had had to allocate money for national security instead of NRDS implementation, and suspend administrable functions.

## Private-sector involvement

Challenges include the low involvement of private sector, the low quality of rice and the organization of producers to reach the necessary production capacity. How to better organize the rice sector is also a challenge.

# 4.8 Group 1 Mozambique

## 4.8.1. Context/Background

## **Basic country information**

Republic of Mozambique					
Exchange rate (2017) <sup>197</sup>	60.56  MZN = 1 USD				
Land <sup>198</sup>	799,380 sq	km			
Population (2016) <sup>199</sup>	25,930,150		<u></u>		
Climate <sup>200</sup>	Tropical to	subtropical	٠ 0		
Languages <sup>201</sup>	Emakhuwa	25.3%, Portuguese		151	
	(official) 10	0.7%, Xichangana			
	10.3%, Cise	ena 7.5%, Elomwe 7%,			
	Echuwabo :	5.1%, other			
		in languages 30.1%,			
		unspecified 3.7%			
	(2007 est.)				
Ethnic groups (2014 est.) <sup>202</sup>		African 99.66% (Makhuwa, Tsonga, Lomwe, Sena, and			
		others), European 0.06%, Euro-African 0.2%,			
		Indian 0.08%			
Per capita GDP (2017) <sup>203</sup>		378.142 USD per capita			
Per capita GDP Growth rate			4.5	%	
Population growth rate (2016	<u> </u>	2.45   %			
Age composition of population	on	0-14 years: 44.92%			
$(2016 \text{ est.})^{206}$		(male 5,856,623/female 5,791,519)			
		15-24 years: 21.51%			
		(male 2,741,474/female 2,835,474)			
		25-54 years: 27.24%			
		(male 3,301,883/female 3,762,626) 55-64 years: 3.42%			
		(male 425,312/female 4	462 125)		
		65 years and over: 2.9%		)	
	(male 345,408/female	06)			
Population % between 15-54	48.75 %		, '		
Unemployment rate (both sex	•		24.1	%	
$15+)(2016)^{208}$					

<sup>197</sup> Oanda, https://www.oanda.com/lang/ja/currency/converter/ (31st July 2017)
198 CIA (Central Intelligence Agency), "The World Factbook"
199 Ibid.
200 Ibid.
201 Ibid.
202 Ibid.
203 IMF
204 Ibid.
205 CIA (Central Intelligence Agency) "The World Factbook"
206 Ibid.
207 Ibid.
208 ILO STAT (http://bit.ly/2oIwFux)

<sup>&</sup>lt;sup>208</sup>ILO STAT (http://bit.ly/2oIwFux)

FDI inflow (2015) <sup>209</sup>	3,868	Million USD
Internet penetration (percentage of	9.0	%
individuals using the Internet) (2015) <sup>210</sup>		
Mobile penetration (mobile-cellular	74.24	%
telephone subscriptions) (2015) <sup>211</sup>		
Consumer Price Index growth	5.19	
$(1960-2016)^{212}$		

## Information on the country's rice sector

#### Level of rice demand

Rice has become one of the major staple foods in Mozambique. The consumption of rice is growing at the rate of 8.6%, superseding growth rates of other cereal grains such as maize (5.5%), wheat (7.4%), and sorghum (4.7%).<sup>213</sup> It seems that rice is considered an attractive choice due to the relative ease and efficiency with which it can be cooked as well as its long shelf life.

## The importance of rice for the economy and food security

Although paddy rice production increased by 2.8 times over the 10 years between 1994/1995 and 2013/2014, domestic milled rice production volume is only able to meet 28.1% of consumption, and since 2000 the country has been importing an average of 365,800 tons of rice per year.<sup>214</sup> Compared to other cereal grains like corn, wheat, and sorghum, rice is experiencing a significant increase in imports, causing a strain on Mozambique's trade balance and food security.

In Mozambique, smallholder farmers mainly produce rice on a subsistence-basis, usually in rain-fed environments, which is subject to high levels of uncertainty. Furthermore, due to low productivity, the income of these farmers remains chronically low. Thus, development in the rice sector is believed to contribute to poverty alleviation and economic development.

#### Donors' interest in rice development

JICA has been a leading supporter of rice development in Mozambique, mainly through the provision of technical support, but other donors such as the Brazilian Agency for Cooperation, Vietnam, AfDB, and WB have developed projects with rice components, reflecting their interest in rice development.

#### Positioning of rice development and NRDS within priority policies

<sup>&</sup>lt;sup>209</sup>Worldbank World Development Indicators, 27/4/2017 update

<sup>&</sup>lt;sup>210</sup>ITU Country ICT Data (until 2015)

<sup>&</sup>lt;sup>211</sup>Ibid.

<sup>&</sup>lt;sup>212</sup>AFDB Socio Economic Database

<sup>&</sup>lt;sup>213</sup>Ministerio da Agricultura e Securanca Alimentar, "National Rice Development Program of Mozamique (NRDP)", February 2017

<sup>&</sup>lt;sup>214</sup>Ibid.

Rice is gaining strategic importance in the country's agricultural policies. In the Strategic Plan for Agricultural Development (PEDSA), which is a presidential initiative and a medium-term agriculture strategy document following CAADP principles, rice is recognized as one of the six priority crops alongside maize, cassava, beans, cashew nuts, and cotton. In Mozambique, the NRDS is called the National Rice Development Program (NRDP) and is positioned as one of the sub-programs of the National Agricultural Investment Plan (PNISA), which serves as the investment and operational framework for PEDSA.

## Authorization status of NRDS

The Ministry of Agriculture and Food Security (MASA) approved the NRDP and rice seed strategy (named "Rice Seed Value Chain Development Strategy") in February 2017. Following approval, the focal point circulated the NRDP to stakeholders in the Consultative Group on Rice (GCA) and issued letters to the National Directors at MASA and other ministries. The focal point now intends to share the NRDP with donors at the Agriculture and Rural Development Donor Group (AgRed) in order to ensure its authority as Mozambique's overarching policy for rice development.

## Existence of champions such as high-ranking ministry officials who support NRDS

Support for the NRDP by high-ranking officials has increased during the years of the CARD initiative. The NRDP could not pass the Consultative Council, which is the second level of decision-making at MASA for years after its first drafting in 2009. However, it finally won the Council's support as well as the approval at the final level of decision-making in early 2017.

## Government structure for NRDS implementation

The National Director of Agriculture at MASA serves as the CARD focal point and is supported by an assistant and a rice seed focal point.

A Consultative Group on Rice (GCA) has been established under MASA (previously outside the government) to oversee the implementation of the NRDP. Its responsibilities include mobilizing funds from the government and development partners as well as streamlining feedback from different stakeholders. The GCA comprises around 70-100 representatives from the public and private sectors and donors. The NRDP taskforce functions as the secretariat for the GCA and is headed by the CARD focal point.

At the regional level, focal points for rice have been appointed, and together with the heads of provincial agricultural offices, they are expected to lead the implementation of the Initiative, working in close cooperation with the GCA at the central level.

# 4.8.2. **Output**

# Status of the NRDS process

		Status		Support by CARD
Α	A-1 Formulation and launch  A-2 Gap analysis& prioritization and concept note	<ul> <li>NRDS was first drafted in 2009 but it was not able to get MASA approval for a long time.</li> <li>The task force changed the structure of the NRDS to a program, namely the NRDP.</li> <li>MASA finally approved NRDP in February 2017.</li> <li>In</li> <li>16 concept notes were developed.</li> </ul>	9 •	Provided technical, financial and logistical assistance through the secretariat staff and consultant. Such assistance included the provision of the NRDS template, opportunities for and facilitation of discussions (working weeks), information and advice, logistical
NRDS	formulation	progress		support, and monitoring support.
DS	A-3 Lobbying for funding and project formulation	Preparation has begun for fund mobilization and project formulation (translation of NRDP into English for dissemination to donors, printing and binding NRDP for dissemination to government officials).      Some concept notes have already been taken to JICA and FAO for fund mobilization.		Due to the debt crisis of the country, many donors are halting their assistance, and CARD is unable to provide fund matching support. However, the CARD consultant is maintaining contact with the donors.
	Implementation	Not started  • There are 4 CARD-labeled projects in Mozambique. • The governance structure has been put in place for NRDS implementation.	•	Oversee implementation through visiting CARD consultant.
В	Rice seed strategy	Done  The rice seed strategy was drafted in April 2016 and approved alongside the NDRP in February 2017.  Finalized 6 rice seed concept notes (another 4 are currently being finalized).		Provided technical assistance and forums for focused discussion in developing the strategy and concept notes.
C	lechanization strategy	Not - Started	-	

Figure 24: Status of NRDS Process in Mozambique

## List of CARD-labeled projects

These CARD-labelled projects are/were implemented in Mozambique according to the CARD Secretariat.

Table 22: List of CARD-labeled projects in Mozambique

Name of the Project	Donor	Duratio n	Modality	Budget	Area of Intervention (Sub-Sector)	Area of Interventi on (Geograp hic)	Outputs/Activities
Integrated Agricultural Development Project for Small Scale Farmers in Chokwe Irrigation Scheme	ЛСА	2007- 2010	Technical cooperation	352 million Yen	Productivity Improvement, Irrigation, Extension	Gaza	(i) Determination of improved farming techniques for small farmers; (ii) Improved management of irrigation facilities; (iii) Establishment of small farmer support systems
The Project for Rice Productivity Improvement in Chokwe Irrigation Scheme	ЛСА	2011- 2014	Technical cooperation	481 million Yen	Productivity Improvement, Irrigation, Extension	Gaza	(i) Dissemination of improved rice transplanting techniques; (ii) Improvement and verification of direct sowing techniques; (iii) Dissemination of improved direct sowing techniques to farmers; (iv) Enhancement of farming support groups; (v) Promotion of action plan implementation through better coordination among implementing agencies
Project for Improvement of Techniques for Increasing Rice Cultivation Productivity	ЛСА	2011 - 2015	Technical cooperation	420 million Yen	Productivity Improvement, Irrigation, Extension	Nante area, Maganja de Costa district, Zambezia province	(i) Development of improved rice production technical packages; (ii) Development of water management associations' capacity to manage and maintain irrigation facilities; (iii) Extension of technical packages for improved rice production
Project for Improvement of Rice Productivity in Zambezia Province (ProAPA)	ЛСА	2016 - 2021	Technical cooperation	670 million Yen	Productivity Improvement, Irrigation, Extension, Seed	Zambezia	(i) Dissemination of (a) irrigated and (b) rain-fed rice production techniques; (ii) Improved management of (a) seed systems and (b) irrigation facilities; (iii) Development of farmer organizations' capacity to carry out market-oriented activities; (iv) Acceptance of developed dissemination packages by major agriculture stakeholders

#### **Intervention areas**

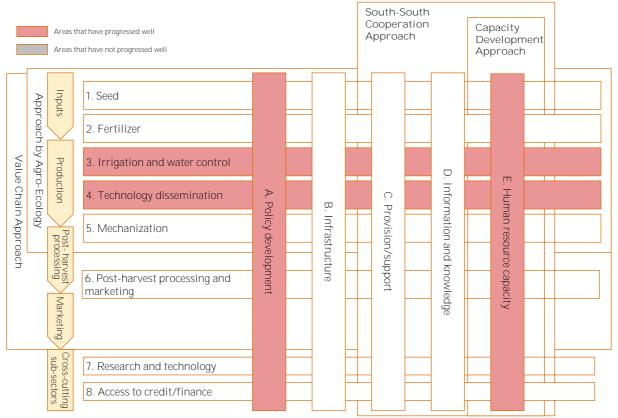


Figure 25: Intervention Areas in Mozambique

Some interventions have been made in the area of <u>3. Irrigation and water control</u> as well as in <u>4. Technology dissemination</u> and productivity enhancement at the production level in terms of <u>E. Human resource capacity</u> development. Also, <u>A. Policy development</u> has progressed with the formulation and approval of the NRDP and rice seed strategy.

With the launch of the NRDP, the assistant focal point mentioned that future intervention should be prioritized in the areas of seed, irrigation and water control, mechanization, and research and technology. The focal point placed emphasis on <u>seed</u> as the top priority. Donors generally shared this prioritization of intervention areas.

The assistant focal point also mentioned that the government is reviewing trade policies for imported rice and as a way to provide incentives for rice producers.

#### 4.8.3. **Outcome**

## **Human resource development**

For policy makers, training targeted taskforce members has been organized in Japan and third party countries. Policy makers mentioned that the technical advice and experience and information sharing at these training sessions have contributed to their policy-making capabilities.

The assistant focal point also suggested that a strategic mindset for rice development among the policy makers was instilled through the NRDP and the rice seed strategy elaboration and articulation processes. Policy makers have become clear on where to start and what to prioritize with regard to rice development.

## Project formulation and implementation

#### Contributions to increase in rice sector projects funded by the government and donors

Projects are yet to be formulated after the launch of the NRDP, but the above-mentioned CARD-labeled projects and comments from several stakeholders point to increased interest in the sector.

## Contributions to efficient, effective, and strategic project formulation

The NRDP and the rice seed strategy now function as points of reference in MASA for developing rice projects. According to one policy maker, the NRDP has clarified the actions required for rice development in Mozambique in a more structured manner, giving MASA a basic instrument for clearly and strategically approaching donors.

#### Contribution of the CARD focal point to the promotion of projects

Although projects are yet to be formulated after the launch of the NRDP, the CARD focal point is expected to play a central role in the promotion of projects as he did for the development and garnering of ministerial support for the strategies. Equally important will be the six rice focal points at the regional level, as some donors would directly approach the provinces for project formulation.

Contributions to correlative improvements and timing adjustments between governments and donors

No examples were mentioned, but the GCA is designed to perform this function and if it is performed well, good correlation and timing adjustment can be expected.

## 4.8.4. **Impact**

## Quantitative impact

Table 23: Production, consumption, and self-sufficiency of rice in Mozambique

(1000MT)	2008	2009	2010	2011	2012	2013	2014	2015	2016	2017
Production of rice (paddy) FAO <sup>215</sup>	88	179	258	271	203	114	156	128	115	N/A
Production of rice (paddy) USDA <sup>216</sup>	214	178	258	271	148	351	343	351	328	360
Production of rice (milled) USDA <sup>217</sup>	139	116	168	176	96	228	249	232	213	234
Consumption of rice (milled) USDA <sup>218</sup>	374	461	533	531	576	768	864	782	813	834
Self-sufficiency of rice <sup>219</sup>	37.2%	25.2%	31.5%	33.1%	16.7%	29.7%	28.8%	29.7%	26.2%	28.1%

Table 24: Production targets for rice in the NRDS

(1000 MT)	2008	2018
Total <sup>220</sup>	265	1,363

### Qualitative impact

## Sensitization of government and stakeholders to rice development

While CARD was not the sole reason, several stakeholders mentioned that it was an important force for change in the strategic positioning of rice within Mozambique, and rice is now recognized as one of the six priority crops under the PEDSA presidential initiative. Furthermore, the NRDP development process contributed to consensus-building among stakeholders in the rice value chain and created a common mindset for rice development in Mozambique.

## 4.8.5. Success factors and challenges

#### **Success factors**

## ■Government

#### Assignment of appropriate unit

The NRDP's development responsibilities were transferred from the IIAM (a government research institute) to MASA in 2015, contributing to an increased momentum for NRDP approval. This was a

 $<sup>^{215}</sup>$  FAO STAT database "Crops" (http://www.fao.org/faostat/en/#data/QC) 10/1/2018 update

<sup>&</sup>lt;sup>216</sup> Calculated based on United States Department of Agriculture (USDA) PSD online database "Grains" 8/10/2017 update

<sup>&</sup>lt;sup>217</sup> USDA PSD online database "Grains" 8/10/2017 update

<sup>(</sup>https://apps.fas.usda.gov/psdonline/app/index.html#/app/downloads?tabName=default)

<sup>&</sup>lt;sup>218</sup> Îbid.

<sup>&</sup>lt;sup>219</sup> Calculated based on USDA PSD online database "Grains" 8/10/2017 update

<sup>&</sup>lt;sup>220</sup> Supra note 213.

result of the adoption of a value-chain approach to rice development, which facilitated the involvement and commitment of stakeholders across the value-chain.

#### Authority/level of focal point

The assignment of the National Director of Agriculture as the CARD focal point in 2015/2016 was another factor which paved the way for increased support for the NRDP across the ministry. As the National Director, he is politically closer to other government ministries, and hence has more leverage to influence other higher-level ministry officials compared to the two former focal points, of whom the first was the Director of IIAM and the second was the Deputy National Director of Agriculture. Some of the respondents mentioned that his knowledge/expertise in rice development (he has worked in rice sector development as a technician throughout his career), along with his leadership skills have also been beneficial in leading to the prioritization of rice production in Mozambique.

#### Challenges

#### **■**Government

#### Financial resources

MASA has limited financial resources for implementing the NRDP. MASA was divided into MASA and the Ministry of Land and Rural Development two years ago, and due to mismanagement and corruption, its budget has decreased significantly. This financial constraint has further been aggravated by the country's debt crisis, causing many donors to halt their development assistance.

## Number and capacity of government officials

In recent years, MASA has faced a significant attrition of manpower, leading to an absolute staff deficiency as well as loss of knowledge and skills. With regard to rice development promotion in particular, the assistant focal point and rice seed focal point are standalone players with no support staff in place. This situation is coupled with the inherent problem of a lack of rice specialists in the country, even in research.

Further, several stakeholders mentioned the limited expertise within MASA for mobilization of funding from donors and the private sector.

## <u>Incentives for rice development promotion</u>

There is lack of financial and non-financial (e.g., recognition) incentives for MASA staff for promoting the NRDP, leading to a lack of accountability.

### Government structure for implementation

Although the GCA was transferred to MASA around 2015/16 with the intention of having proper budget appropriation from the government, it has yet to receive any budget.

The taskforce, which was designed to function as the GCA secretariat has not institutionalized roles and responsibilities for implementation, and some stakeholders raised concerns about their efficacy.

### The importance of rice for the national economy and/or food security

According to one SC local office staff member, although agriculture is positioned as an important sector in government strategies, the government is more focused on natural resources, and its budget reflects this.

### Ownership and support from high-level government officials

Several stakeholders commented that the real challenge for the CARD initiative in Mozambique was not drafting the NRDP, but obtaining government buy-in. The development of the draft NRDP was carried out as early as 2009; however, the draft did not receive approval from MASA until early 2017, as it was not taken as an initiative of the government. It seems that government ownership has been increasing with the approval of the NRDP; however, multiple stakeholders mentioned their hope for CARD to influence/interact with the highest levels of government so as to ensure strategy implementation, suggesting that ownership challenges still persist within the government.

### Continuity of CARD focal point/taskforce/high-ranking officials

The other reason that NRDP could not get MASA approval for a long time was because of the personnel changes of involving senior officials, such as the Minister and Permanent Secretary. When the top management of the Ministry was changed, the approval of NRDP was not taken over by the new administration.

Further, the change of the CARD focal point, especially that of a rice expert who retired from the government, slowed the momentum of CARD activities for some time.

### **■**CARD Secretariat

### Communication

Follow-up through CARD General Meetings and CARD Consultant visits, mainly targeted technical staff and not decision makers. One former focal point and an SC local office staff member both mentioned that this hindered progress in Mozambique, where rice is still a relatively newly priority crop, and the highest level of government has not yet been adequately sensitized.

# ■SC members and Partner Organizations

# Awareness of CARD

There is lack of knowledge regarding CARD among some of the SC local offices, as CARD followup was predominantly carried out at the high level.

# Communication between the SC member representative and SC local office

A general disconnect between the HQ-level SC member participating in the SC and the SC local office has been observed.

# 4.9 Group 1: Nigeria

# 4.9.1. Context/background

# **Basic country information**

Federal Republic of Nigeria	ı					
Exchange rate (2017) <sup>221</sup>	312.076 NO	GN=1USD				
Land <sup>222</sup>	923,768 sqkm					
Population (2016) <sup>223</sup>	186,053,38	6	~~~			
Climate <sup>224</sup>	Varies; equ	atorial in the south,	##. ^			
	tropical in t	the center, arid in the				
	north			3		
Languages <sup>225</sup>	English, Ha	usa, Yoruba, Igbo				
		ni, over 500 additional		July 1		
	indigenous	languages				
Ethnic Groups (2014 est.) <sup>226</sup>		Composed of more than 250 ethnic groups;				
		the most populous and politically influential are:				
		Hausa and the Fulani, Yoruba, Igbo (Ibo), Ijaw, Kanuri,				
		Ibibio, Tiv				
Per capita GDP (2017) 227		212	23.22	USD per capita		
Per capita GDP Growth rate	$(2017)^{228}$		0.8	%		
Population growth rate (2016	(a) 229		2.44	%		
Age composition of population	on	0-14 years: 42.79%				
$(2016 \text{ est.})^{230}$		(male 40,744,956/female 38,870,303)				
		15-24 years: 19.48%				
	(male 18,514,466/female 17,729,351) 25-54 years: 30.65%					
	(male 29,259,621/female 27,768,368)					
	55-64 years: 3.96%					
	(male 3,595,293/female	9,986)				
		65 years and over: 3.12%				
Denvio 0/1-415-54	231	(male 2,754,040/female				
Population % between 15-54	years <sup>231</sup>		50.13	%		

<sup>221</sup> Oanda https://www.oanda.com/lang/ja/currency/converter/ (31st July 2017)
222 CIA (Central Intelligence Agency) "The World Factbook"
223 Ibid.
224 Ibid.
225 Ibid.
226 Ibid.
227 IMF
228 Ibid.
229 CIA (Central Intelligence Agency) "The World Factbook"
230 Ibid.
231 Ibid.

Unemployment rate (both sex, age15+) (2016) <sup>232</sup>	5.4	%
FDI Inflow (2015) <sup>233</sup>	3,129	Million USD
Internet penetration (% of Individuals using the Internet) (2015) <sup>234</sup>	47.44	%
Mobile penetration (Mobile-cellular telephone subscriptions) (2015) <sup>235</sup>	82.19	%
Consumer Price Index growth (1960-2016) <sup>236</sup>	9.38	

# Information on the country's rice sector

### Level of rice demand

Rice is an important staple crop in Nigeria and has seen consistent increases in demand over the last 3 decades.<sup>237</sup> This can be attributed to shifts in consumer preference, influenced by factors such as urbanization. In 2015, total rice demand in Nigeria was estimated to be around 7.5 million tons based on average consumption of 40kg/capita/year and a population of 186million. <sup>238</sup> This demand is expected to grow at 5-8%/year to reach demand levels of 36 million tons in 2050.<sup>239</sup>

# The importance of rice for the economy and food security

Rice occupies a strategic position in Nigeria's food and security plans and programs. Because the increase in domestic production has not been able to keep pace with the rising demands, Nigeria remains the world's 2<sup>nd</sup> largest importer of rice, importing about 1.6 million tons of rice per year in 2015.<sup>240</sup> This has caused a major strain on the country's foreign currency reserve.

Further, rice farming is dominated by smallholder farmers who supply 80% of the national production.<sup>241</sup> Therefore, the development of the rice sector is also important for Nigeria in terms of the economic development of marginal farmers.

### Donors' interest in rice development

Donors such as IFAD, GIZ-CARI, FAO, USAID, AfDB, WB, AfricaRice, JICA, and KOICA have participated in the development of the rice sector in Nigeria. It is also worthy to note that the private sector has shown keen interest, investing alongside development partners such as GIZ-CARI but also

<sup>236</sup> AFDB Socio Economic Database

<sup>232</sup> ILO STAT (http://bit.ly/2oIwFux)

<sup>&</sup>lt;sup>233</sup> Worldbank World Development Indicators, 27/4/2017 update

<sup>&</sup>lt;sup>234</sup> ITU Country ICT Data (until 2015)

<sup>&</sup>lt;sup>235</sup> Ibid.

<sup>&</sup>lt;sup>237</sup> Coalition for African Rice Development, "Evaluation Report – Rice Transformation Agenda Action Plan (Nigeria's NRDS) 2011 – 2015", July/August 2017

<sup>&</sup>lt;sup>238</sup> Ibid.

<sup>&</sup>lt;sup>239</sup> Ibid.

<sup>240</sup> Ibid

<sup>&</sup>lt;sup>241</sup> FMARD, "Rice Transformation Action Plan", September 2011

on their own.

### Positioning of rice development and NRDS within priority policies

Under the strong leadership of the previous Minister for Agriculture, Dr. Akinwumi Adesina who is the current President of the AfDB, the Agriculture Transformation Agenda (ATA) was developed in 2011 and transformation plans were developed for all important value-chains. At this point NRDS, which was already approved the previous year, was upgraded to become the Rice Transformation Agenda Action Plan (RTA-AP) and positioned as one of the transformation plans under the ATA umbrella. The ATA formally ended in 2016 and is replaced by the Green Initiative, which was launched as the country's Agriculture Promotion Policy 2016-2020. Rice is identified as a major crop in this policy.

Rice is also included in the country's Economic Recovery and Growth Plan (ERGP) 2017-2020 as a priority in agricultural development, and Nigeria hopes to export rice by 2020.<sup>242</sup>

### Authorization status of NRDS

The Federal Ministry of Agriculture and Rural Development (FMARD) approved the NRDS and concept notes in 2010. The President and Executive Council officially launched the upgraded version of the NRDS and the RTA-AP in 2011. As a result of intensive lobbying activities led by the CARD focal point, the RTA-AP functioned as the point of reference for the federal and state governments, governmental agencies, as well as donors for rice-related project formulation.

For the rice seed strategy, it was developed and approved by FMARD in 2014.

# Existence of champions such as high-ranking ministry officials who support NRDS

Strong leadership was demonstrated by the then Minister of FMARD, who initiated the launch of the ATA and the RTA-AP as a critical component of the ATA. He promoted agriculture as a business instead of a development program for the first time. Although there is no "rice champion" per se, this leadership translated into support for rice, owing to the recognized importance of rice in the agriculture sector in Nigeria. The support can also be evidenced by the financial commitments that were made by the government for the implementation of the RTA-AP.

### Government structure for NRDS implementation

The implementation structure of RTA-AP can be understood in the context of the broader ATA. In regard to the ATA, the Agriculture Transformation Implementation Council (ATIC) was created as the highest-decision making body, chaired by the President. At the heart of the ATIC, the Agricultural Value Chain Transformation Implementation Group (Value Chain ATIG) was created, which was

<sup>&</sup>lt;sup>242</sup> Ministry of Budget & National Planning, "Economic Recovery and Growth Plan 2017-2020", February 2017

supported by several working groups established to address the challenges common to all valuechains such as infrastructure and financing. Inter-disciplinary policies were dealt with by interministerial committee, which is a platform for all ministers to come together.

The Federal Department of Agriculture (FDA) of FMARD was the department in charge of implementing the ATA. The Growth Enhancement Support Working Group (GESWG) was instituted to facilitate the implementation and functioned as a working group to review all the programs of the ATA with the Minister on a weekly basis. The desk officers of the value-chains included in the ATA attended this meeting, including the Rice Desk officer. The Rice Desk was primarily in charge of implementing RTA-AP.

# 4.9.2. Output Status of the NRDS process

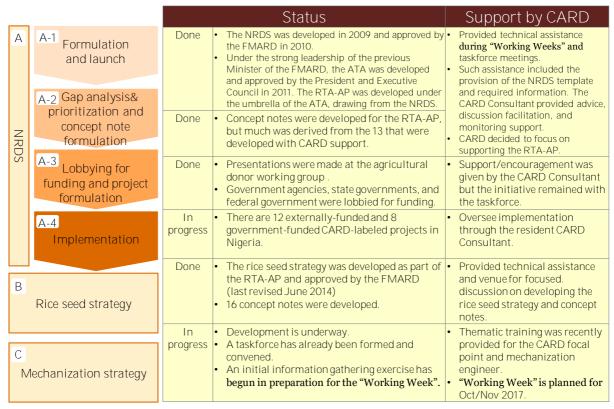


Figure 26: Status of NRDS Process in Nigeria

# List of CARD-labeled projects

These CARD-labelled projects are/were implemented in Nigeria, according to the CARD Secretariat.

Table 25: List of CARD-labeled projects in Nigeria

			1				
Name of project	Donor	Durat ion	Modality	Budget	Area of Intervention (Sub-sector)	Area of Intervention (Geographic	Outputs/Activities
Third National FADAMA Development Project (FADAMA III)	WB	2008- 2017	Loan	450 million USD	Water management /Irrigation, Access to market, Mechanizati on, Infrastructur e	36 states including Federal Capital Territory	24 million ha of farm land developed; 317,000 farmers benefitted; rural farmers income raised by 63%; farmers floated micro finance bank
Rice Post- Harvest Processing and Marketing Pilot Project in Nasarawa and Niger States (RIPMAPP)	ЛСА	2011- 2016	Technical Cooperati on	739 million JPY	Post-Harvest Processing, Disseminati on	Lafia in Nassarawa & Bida in Niger states	1. Quality of domestic rice is increased in target states 2. Measure to promote distribution of high quality domestic rice are identified 3.Rice grading standard for domestic rice is developed and improved 4. Capacity of small scale rice millers, parboilers, rice farmers and traders on post-harvest, marketing and business management enhanced
Rice Value Chain Development	IFAD	2012-2018	Loan, grant	IFAD loan: 74.4 million USD, IFAD grant: 0.5 million USD	Value chain	Benue, Tarab a, Niger, Ogun, Ebonyi & Anambra States	1. Developing agricultural markets and increasing market access for smallholder farmers and small to medium-scale agro-processors 2. Enhancing smallholder productivity – and thus increasing the volume and quality of marketable produce – by strengthening farmers' organizations as well as supporting smallholder production.
Strengthening National Seed System in Nigeria	FAO	2013- 2015	Technical Cooperati on	500,000 USD	Seed	Ebonyi, Ondo, Kaduna, sokoto, jigawa States	1. Protocols & technical procedures & regulations for seed quality control updated and harmonized with ECOWAS standard 2. Capacity and functioning of Community Based system reviewed 3. Capacity and participation of large/medium scale private sector entrepreneurs in national seed industry increased
Study of Quality Control by Integrated Rice mills	GIZ- CARI	2014	Small grant	800,000 NGN	Acees to Market	Niger & Kano State	Quality control of 3 mills strengthened
Onyx Rice Mill	GIZ- CARI	2014- 2017		592,823.80 EUR	Access to Finance, Acces to Market	Niger State	Mill linked with 5,000 small holder farmers and wholesalers, product branded (Savannah Premium Rice)
Ajifa Rice Mill	GIZ- CARI	2014- 2017	Matching grant fund		Access to Finance, Acces to Market	Kogi State	Outgrowers of 5,000 developed, marketing system for the mill developed & mill is linked to wholesalers
Capacity development and experience sharing for sustainable rice	Govern ment of Rep of Korea/F AO	2017	Grant	2 million USD	Post-Harvest Processing	Ebonyi State in South- East Nigeria	1. Business/Entrepreneurial capacity of producer organizations, small scale enterprises and other VC actors strengthened 2. Modern rice production technologies promoted. 3.

value chain development in Africa through SSC							Post- harvest processing technologies promoted. 4. Public-private partnership to improve the efficiency of VC and enhance market access
Establishment of a mini seed	Federal Govern	2015	Governme nt	Not specified	Seed	Jigawa State	1 mini seed lab established by Jigawa state government facilitated by NASC
laboratory	ment of		budgetary	specifica			state go verimient raemanea by 14130
Upgrading of equipment at the Laboratory in the Head quarter and 1 satellite laboratory in Zaria	Nigeria Federal Govern ment of Nigeria	2015	allocations Governme nt budgetary allocations	Not specified	Infrastructur e	Abuja FCT and Zaria	Equipment in 2 laboratory upgraded
National Varietal catalogue	Federal Govern ment of Nigeria		Governme nt budgetary allocations	2014/2015 9.8 million NGN	Seed		National varietal catalogue produced
Awareness creation for seed users on the potential benefits of improved rice varieties/improv ed seeds	Federal Govern ment of		Governme nt budgetary allocations	55 million NGN	Seed	3 locations	Several farmer groups sensitized
Partnership for sustainable rice systems development in Sub-Saharan Africa (Nigeria)	FAO	2015- 2017	Grant	500,000 USD	Value chain	Ekiti, Edo, Anambra, Enugu and Jigawa States	Increase food security, incomes and employment opportunities of small holder farmers
1. Rejuvenate breeder seeds of released varieties 2. Capacity development of National Agricultural Seed Council (NASC) staff and seed companies	/Africa	2015-2017	Grant	1 million USD	Seed, Capacity Developmen t	Seed companies from across the country and selected NASC inspectors and certification officers	Capacity of 15 seed companies strengthened; breeder seed of released varieties rejuvenated; capacity of inspectors and certification officers of NASC enhanced
Upgrading of infrastructures at the new office complex of NASC (WAAPP)	WB	2016	Grant	Not specified	Infrastructur e	office complex	infrastructures at Head office upgraded
E-Certification and E-Tracking of seeds	Federal Govern ment of Nigeria		Governme nt budgetary allocations	143 million NGN	Seed	Domiciled in NASC Head office	Breeder seeds/ Foundation/Certified monitored
Livelihood Improvement Family Enterprise in the Niger Delta (LIFE-ND)	IFAD	2018- 2030 (2 phase s of whic h 1 has been fully funde d)	Loan	120 million USD (IFAD is financing 90 million USD; NDDC is financing 30 million USD)	Post-Harvest Processing	9 Niger Delta States	25,500 decent jobs for the youth engaged in profitable enterprises; 1,200 enterprises qualified as village incubation centers; at least 60% increase in productivity; at least USD5 per day return on investment from profitable enterprises, etc.

Establishment of	Federal	Conti	Governme	2016 -6	Seed	Whole	community seed producers trained
demonstration	Govern	nuous	nt	million		country	-
plots to train	ment of		budgetary	NGN 2017-			
farmers of	Nigeria		allocations	15 million			
community seed				NGN			
production							
provision of kits	Federal	Conti	Governme	2016 &	Value chain	Whole	GPS, rain boots/coats etc. provided
for field officers	Govern	nuous	nt	2017 - 11.2		country	
	ment of		budgetary	million			
	Nigeria		allocations	NGN			
Human Capacity	Federal	Conti	Governme	Not	Value chain	NASC Staff	5 Masters and 7 PhD students
Building	Govern	nuous	nt	specified			undergoing training in various
	ment of		budgetary				universities and institutions
	Nigeria		allocations				

### **Intervention areas**

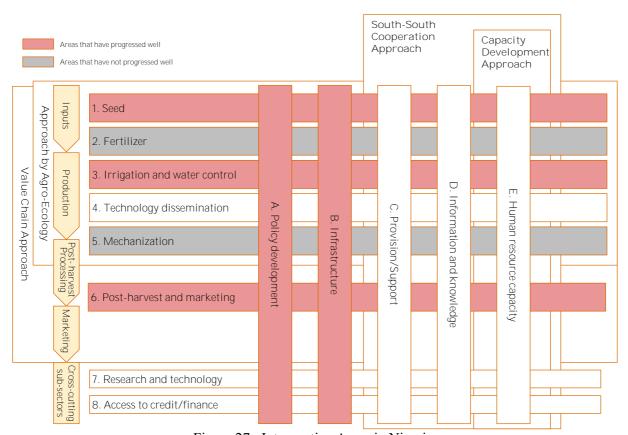


Figure 27: Intervention Areas in Nigeria

According to the focal point, the areas of <u>1. Seed</u>, <u>3. Irrigation and water control</u>, and <u>6. Post-harvest processing</u> which were identified as the priority areas in RTA-AP have shown good progress. In the seed sub-sector, <u>A. policy</u> was developed with the support of CARD, and the availability of high quality seed has improved after being led by the private sector. Irrigation <u>B. infrastructure</u> was developed, and rice production on irrigated land has increased in the country. Post-harvest processing and milling were initially recognized as the main bottleneck, and through the interventions listed above, the quality and capacity of domestic rice mills have improved. The transformation of the

FMARD's agro-processing unit to the Agribusiness and Marketing (ABM) department was also a reflection of the urgency to tackle the issue through increased private sector participation. Further, the appointment of the 2<sup>nd</sup> CARD focal point at the ABM department to ensure their full engagement is again such a reflection.

The availability of <u>2. Fertilizers</u> and agro-chemicals did not see much improvement as the foreign exchange rate worked in disfavor of prices for these predominantly imported inputs. This was similarly the case for <u>5. Mechanization</u> (production level) as the non-availability of locally produced agricultural machinery meant that import-related difficulties hampered the adoption of machinery in the fields. Tractor intensity is still considered low, and other stakeholders also agreed that its intensification is needed to improve the value-chain.

### 4.9.3. **Outcome**

### **Human resource development**

For policy makers, a number of training sessions have been organized in Japan and third countries. From Nigeria, the CARD focal point and sometimes the Permanent Secretary attended them. In addition to deepening knowledge about specific thematic areas, past participants from Nigeria have found action plan development for NRDS implementation and report presentations based on the previous year's action plans to be especially helpful. Feedback as well as exposure to other member countries' progresses gave an opportunity for reflection and inspiration on future actions. The takeaways from the trainings and CARD General Meetings were shared comprehensively with stakeholders through established platforms of communication.

The CARD focal point noted that it was based on the takeaways from one of the CARD trainings in Japan in that they developed the idea for a 10 billion Naira rice intervention fund and succeeded in securing approval from the Federal Executive Council of the government in 2010.

### Project formulation and implementation

### Contributions to increase in rice sector projects funded by the government and donors

The government allocated its own budget for the implementation of the RTA-AP. Although the CARD focal points and the former CARD focal point mentioned that the government budget has increased for the rice sector, there are no statistics on rice budget. Donors also supported the government initiative, but the government's observation is that very few of them accepted the concept notes even if their projects contribute to the goals articulated in the RTA-AP, and that many of the projects were on a small scale.

### Contributions to efficient, effective, and strategic project formulation

The CARD focal point observed that before the CARD initiative, donor projects in the rice sector were scattered. However, with CARD support, the government is more focused with an explicit strategy in place, which has helped to streamline projects. Further, one example showcased how part of the project formulation was well integrated in strategic discussions, as it was because JICA requested the taskforce to develop concept notes for activities that they were discussing with the FMARD during the "Working Week" that supported by CARD. This contributed to effective project formulation within the framework of the strategy that the government was developing.

### Contribution of the CARD focal point in promoting projects

The CARD focal points played the lead role in promoting the implementation of the RTA-AP, supported by the CARD Consultant. Almost all of the development partners and government agencies having priority in the agriculture sector and the state and federal government were approached for funding. Follow-ups were also made by the CARD focal points as they realized the low mobilization of the development partners and devised solutions, action plans, assigned responsibilities and deadlines to address the issue.

# Contributions to correlative improvements and timing adjustments between governments and donors

Under the RTA-AP, GESWG was instituted to harmonize rice-related projects, and the CARD focal points commented on its success particularly in the rice seed and post-harvest areas. However, a few other stakeholders mentioned that the coordination in rice sector intervention has not been satisfactory, but that recently a permanent Project Coordinating Unit has been established within FMARD and better coordination can be expected in the future through this unit.

### 4.9.4. **Impact**

# **Quantitative impact**

Table 26: Production, consumption, and self-sufficiency of rice in Nigeria

(1000MT)	2008	2009	2010	2011	2012	2013	2014	2015	2016	2017
Production of rice (paddy) FAO <sup>243</sup>	4,179	3,546	4,473	4,613	5,433	4,823	6,003	6,256	6,071	N/A
Production of rice (paddy) USDA <sup>244</sup>	4,178	3,546	4,473	4,567	3,762	4,400	4,500	4,300	4,286	4,400
Production of rice (milled) USDA <sup>245</sup>	2,632	2,234	2,818	2,877	2,370	2,772	2,835	2,709	2,700	2,772
Consumption of rice (milled) USDA <sup>246</sup>	4,220	4,350	4,800	5,600	5,300	5,500	5,400	5,200	5,100	4,900
Self-sufficiency of rice <sup>247</sup>	62.4%	51.4%	58.7%	51.4%	44.7%	50.4%	52.5%	52.1%	52.9%	56.6%

Table 27: Production targets of rice in NRDS

(1000MT)	2008	2018
Irrigation fed <sup>248</sup>	918	3470
Rain fed highland 249	578	2186
Rain fed lowland 250	1820	6814
Total	3,316	12,470

# Qualitative impact

### <u>Influence on other sectors</u>

Upon seeing the success of the rice sector, the replication of the model in other commodities is currently being considered by the government. According to the interviewees, it seems nothing concrete has been done yet, but a positive outcome in terms of the sparking of the discussions could be observed.

<sup>&</sup>lt;sup>243</sup> FAO STAT database "Crops" (http://www.fao.org/faostat/en/#data/QC) 10/1/2018 update

<sup>&</sup>lt;sup>244</sup> Calculated based on United States Department of Agriculture (USDA) PSD online database "Grains" 8/10/2017 update

<sup>&</sup>lt;sup>245</sup> USDA PSD online database "Grains" 8/10/2017 update

<sup>&</sup>lt;sup>247</sup> Calculated based on USDA PSD online database "Grains" 8/10/2017 update

<sup>&</sup>lt;sup>248</sup> Supra note 241. <sup>249</sup> Ibid.

<sup>&</sup>lt;sup>250</sup> Ibid.

# 4.9.5. Success factors and challenges

#### **Success factors**

### **■**Government

### The importance of rice for the national economy and/or food security

Rice is recognized as an important strategic crop and the flagship value-chain in Nigeria due to its high demand, large imports, and the country's potential for increasing domestic production. Such importance has translated into strong government commitment for the sector, which is reflected in their national policies and plans as well as their own initiative to develop the RTA-AP under the ATA and allocate its own resources for implementation.

### Ownership and support from high-level government officials

As previously mentioned, the rice sector enjoys strong support from high-level officials. It was the Minister of FMARD with a strong technical background in agriculture that led the launch of the ATA and RTA-AP as a critical component of the agriculture sector. Further, the President chaired the ATIC, and hence the ATA had the visibility and political weight it needed to succeed.

# Authority/level of CARD focal point

Nigeria made sure that the appointed CARD focal point has a high-enough level of authority, at least Director or Deputy-Director level, so that they have direct access to the Permanent Secretary, who is the administrator of the Ministry.

### Assignment of appropriate unit

There are 2 CARD focal points in Nigeria: one is the Deputy Director of Cereals and Field Crop division (former Rice Desk officer; the current Rice Desk Officer is scheduled to become the next CARD focal point) and the other is the Deputy Director of Department of ABM (both at FMARD).

With a mandate to promote the development of the rice sector, the Rice Desk was an ideal unit for assigning CARD activities. Further, this means the CARD focal point is not a standalone player as she enjoys the support of 9 people working under her and for the same aligned goal.

The appointment of 2<sup>nd</sup> CARD focal points at the Department of ABM was also appropriate as Nigeria's main bottleneck for realizing its potential for rice development was at the processing stage. Therefore, the full engagement of ABM department was necessary, and assigning a CARD focal point here was a fitting measure.

### Government structure for implementation

A strong implementation framework was institutionalized for the implementation of RTA-AP, covering decision-making as well as the technical level staff, which contributed to the success of RTA-AP.

### Action plan for NRDS implementation

By the time the then Minister of Agriculture (Dr. Adesina) came on board, he was aware of NRDS and wanted to build an action plan for the strategy, which led to the development of RTA-AP in 2011. This clarified the actions, timeline and the roles and responsibilities of the stakeholders for the implementation to roll out smoothly.

### Other government policies

The following government policies also contributed to the success of rice sector development in Nigeria: import duty waivers for agricultural equipment and machinery; favorable tariff regimes for rice value chain investors (import duty and levy applied for rice imports); low interest rates for rice value-chain businesses; and, subsidies for interest paid at liquidation of the loan to all borrowers in good standing.<sup>251</sup>

### ■CARD Secretariat

### Provision of personnel

In Nigeria, there is a resident CARD Consultant who is a local and already had established contacts with government officials in his past career. The physical presence of the CARD Consultant makes a difference as without the Consultant, many CARD focal points could be lax in their work, and only a few would respond to e-mails (the CARD Consultant commented that he received the best response when he was on the ground). CARD originally did not have a resident Consultant in Nigeria, but their decision to do so later on has contributed to the country's success. Communication is much easier to maintain, and good working relationships are easier to establish with regular face-to-face communication.

### ■SC members and Partner Organizations

### JICA's support

JICA Nigeria facilitated for the CARD focal points to present the RTA-AP at the agriculture donor coordination meeting, which raised awareness not only of the strategy and concept notes but also of CARD among the donors. They have also provided logistical support, which includes financing of

<sup>&</sup>lt;sup>251</sup> Coalition for African Rice Development, "Evaluation Report – Rice Transformation Agenda Action Plan (Nigeria's NRDS) 2011 – 2015", July/August 2017

transportation allowances for stakeholders to come to CARD-related meetings. With the absence of an organized system of support by SC members at the country level, such support by JICA Nigeria has contributed to promoting CARD and supporting the government on the ground.

### Challenges

#### **■**Government

### Number and capacity of government officials

According to one of the donors, there is still a scarcity of technically capable people in the government, NGOs and the private sector, and hence they require technical support.

### Government structure for implementation

While in general there was a consensus regarding the strength of the institutional arrangements made for the implementation of RTA-AP, one stakeholder pointed out the inadequacy in terms of lack of structure for coordinating interventions. This can be attributed to the lack of a coordination unit at the FMARD. But as mentioned above, this has now been established and better coordination can be expected in the future.

### Other government policies

Operational hurdles have been the key reasons for slowing down progress. For example, information collection should have been completed by September for the mechanization strategy but at the time of interview (close to end of September), it had not finished due to slow bureaucratic processes.

### **■**CARD Secretariat

#### Communication

Frequency of reaching to stakeholders in Nigeria from the CARD Secretariat out is important in maintaining engagement but was limited according to one of the SC local offices.gggggg Apart from the "Working Weeks", there was not much interaction with the CARD Secretariat, and if one does not seek information, information would not come.

### ■SC members and Partner Organizations

### Awareness of CARD

There is lack of knowledge regarding CARD's specific objectives, activities, and role among some of the SC local offices, even if they are working on the rice value-chain. Possible reasons are because the CARD follow-up was conducted predominantly at the high level and/or because information was not passed on when there was a turnover of staff.

### Communication between the SC member representative and SC local office

Communication regarding CARD between HQ-level SC and local office SC was not institutionalized for many of the SC members.

### Commitment

Although CARD was designed to be a coalition of donors that can bring financial resources, the government felt that there was generally inadequate commitment or response from donors to the strategy and concept notes developed with CARD support, and the main mover of the RTA-AP was the government. Commitment to the CARD framework has not been observed to be strong, as a few of the SC members continued to formulate projects even before when there were occasions for integrating it into the NRDS process.

### Incentive to participate

A possible reason for the lack of commitment above may be due to the lack of incentive for the local SC office to participate. While at the HQ-level SC members are seeking for partnerships/funding and hence may be interested in CARD, projects are mainly developed by the HQ for most donors, and country-level SC members do not see much benefit in being part of a generally-perceived JICA-influenced CARD.

### Inclusion in organization's development assistance strategy/policy

For some of the SC local offices such as JICA, agriculture is not a major portion of their development assistance in the country. If not, it will not incentivize the government to be proactive, as it would not think that the donor would necessarily take it up

### **■**Other

### Availability of reliable statistics and evaluation of progress

Lack of reliable data inhibits the design and implementation of appropriate interventions and the evaluation of progress.

# 4.10 Group 1: Senegal

# 4.10.1. Context/background

# **Basic Information of the country**

Republic of Senegal				
	601 000 V	NE_1LICD		
Exchange rate (2017) <sup>252</sup> Land <sup>253</sup>	601.999 XC			
	196,722 sql	KM		
Population (2016) <sup>254</sup>	14,320,055			
Climate <sup>255</sup>	<b>A</b> '	ot, humid; rainy season	<b>A</b>	
	` •	vember) has strong		
		rinds; dry season		Sold Control of the second
		to April) dominated by rmattan wind		
Languages <sup>256</sup>		lof, Pulaar, Jola,		Fry (
Languages	Mandinka	ioi, i uiuui, soiu,		July July
	Iviananika			
Ethnic Groups (2010-11 est.)	257	Wolof, Pular, Serer, Mandinka, Jola, Soninke, others		
Lumie Groups (2010-11 est.)		(Europeans and persons of Lebanese descent)		
Per capita GDP (2017) <sup>258</sup>		973.091 USD per capita		
Per capita GDP Growth rate (	$(2017)^{259}$	6.8 %		
Population growth rate (2016)		2.42 %		
Age composition of population		0-14 years: 41.85%		
$(2016 \text{ est.})^{261}$		(male 3,011,233/female 2,981,128)		
(2010 03.1)		15-24 years: 20.36%		
		(male 1,452,415/female 1,462,989)		
		25-54 years: 30.93%		
		(male 2,031,035/female 2,398,788)		
		55-64 years: 3.91%		
		(male 242,429/female 317,439)		
	65 years and over: 2.95		•	
	(male 189,201/female 233,398)			
Population % between 15-54		51.29	%	
Unemployment rate (both sex		9.3	%	
$(2016)^{263}$				
FDI Inflow (2015) <sup>264</sup>			345	Million USD
Internet penetration (% of Inc	lividuals		21.69	%

 <sup>&</sup>lt;sup>252</sup> Oanda <a href="https://www.oanda.com/lang/ja/currency/converter/">https://www.oanda.com/lang/ja/currency/converter/</a> (31st July 2017)
 <sup>253</sup> CIA (Central Intelligence Agency) "The World Factbook"

using the Internet) (2015) 265

21.69

%

<sup>&</sup>lt;sup>254</sup> Ibid.

<sup>&</sup>lt;sup>255</sup> Ibid. <sup>256</sup> Ibid.

<sup>&</sup>lt;sup>257</sup> Ibid.

<sup>&</sup>lt;sup>258</sup> IMF

<sup>&</sup>lt;sup>259</sup> Ibid.

<sup>&</sup>lt;sup>260</sup> CIA (Central Intelligence Agency) "The World Factbook"

<sup>&</sup>lt;sup>261</sup> Ibid. <sup>262</sup> Ibid.

<sup>263</sup> ILO STAT (http://bit.ly/2oIwFux)
264 Worldbank World Development Indicators, 27/4/2017 update

<sup>&</sup>lt;sup>265</sup> ITU Country ICT Data (until 2015)

Mobile penetration (Mobile-cellular telephone subscriptions) (2015) <sup>266</sup>	99.95	%
Consumer Price Index growth (1960-2016) <sup>267</sup>	1.24	

# Information on the country's rice sector

### Level of rice demand

Rice occupies a select place in the eating habits of the Senegalese people. Population increase coupled with growing urbanization has significantly increased consumer demand for this food commodity, forcing Senegal to resort to massive rice imports. With an annual consumption of 74kg per head, Senegal is among the largest consumers of rice in West Africa. Indeed, while the visible consumption of rice in Senegal stood at 400,000 tons in 1995, <sup>268</sup> it rose to more than 1.6 million tons in 2016. <sup>269</sup>

### The importance of rice for the economy and food security

Rice has always been important in Senegal, as rice is considered a strategic commodity where the control of its production is a question of national sovereignty and public security. Rice alone accounts for 16% of the country's trade deficit. However, rice production steadily increased from about 500,000 MT (2009) to about 900,000 MT (2015). Due to this increase, now Senegal can see the decrease in imports. 272

When the strategy was revised in 2012, the government set the goal to be self-sufficient in rice by 2017. As of 2017, Senegal produces 1 million ton of rice.<sup>273</sup> At this pace, Senegal will not be able to achieve the goal but it is making good progress.

# Donors' interest in rice development

The active involvement of donors has been in place in Senegal. CARD was successful as an initiative in drawing the attention of donor agencies and research institutions to address the issues in regard to rice production.

### Positioning of rice development and NRDS within priority policies

The CARD was a super-priority for the Senegalese government, which inspired and propelled a new

<sup>267</sup> AFDB Socio Economic Database

<sup>&</sup>lt;sup>266</sup> Ibid

<sup>&</sup>lt;sup>268</sup> Republique du Senegal, Ministere de l'Agriculture, "Programme National d'Autosuffisance en Riz, Stratégie Nationale de Développement de la Riziculture", February 2009

<sup>&</sup>lt;sup>269</sup> USDA Foreign Agricultural Service, "2017 West Africa Annual", GAIN Report, April 11, 2017,

 $https://gain.fas.usda.gov/Recent%20GAIN%20Publications/Grain%20and%20Feed%20Annual\_Dakar\_Senegal\_4-11-2017.pdf.$ 

<sup>&</sup>lt;sup>270</sup> Ministry of Commerce (http://www.ipar.sn/Les-importations-de-riz-du-Senegal-devraient-baisser-de-15-en-2015-2016.html?lang=fr)

<sup>&</sup>lt;sup>271</sup> FAO STAT database "Crops" (http://www.fao.org/faostat/en/#data/QC) 10/1/2018 update

<sup>&</sup>lt;sup>272</sup> Minutes of the meeting with CARD Consultant, October 13, 2017.

<sup>&</sup>lt;sup>273</sup> According to the government of Senegal, 1,015,334 t.

dynamic in the rice sector in line with the agricultural policy set out in the Poverty Reduction Strategy Paper (DSRP). The pursuit of this vision was conducted through new government programs and plans. CARD started initially supporting the sector in Senegal by providing technical assistance to the National Program for Rice Self-sufficiency (PNAR), which the Senegalese government had worked on by themselves. Consequently PNAR became synonymous with NRDS. Currently PNAR2 (2013-2017) is being finalized, and it will eventually be incorporated into part of the Accelerated Program for Agriculture in Senegal (PRACAS).

### Authorization status of NRDS

The first NRDS was developed in the beginning of 2009, and the NRDS was used until 2012 when it was revised. The NRDS was reviewed and later recognized and approved by the president and prime minster, while the Sector Strategies were approved by the Ministry of Agriculture and Rural Equipment.

# Existence of champions such as high-ranking ministry officials who support NRDS

The development vision for rice cultivation was brought to the attention of the highest governmental level. It should be noted that the government allocates their own budget for implementation with the support of the president. Government guidance has continued for rice cultivation in Senegal, thus making it a driving force for growth.

### Government structure for NRDS implementation

The CARD focal point is a coordinator of PNAR (Programme National D'Autosuffisance en Riz) who is one of the highest-ranked officials in the Ministry of Agriculture and Rural Equipment and is in charge of the development and implementation of NRDS/PNAR.

For sub-sector strategies, different officers within the Ministry are assigned as focal points - the Director of Mechanization is in charge of mechanization strategy while the Director of Agriculture is in charge of seed.

With regard to the implementation structure, they organize meetings with relevant government officials when necessary about the daily work of rice development. Apart from such meetings, there is a general meeting once a year for them to share their progress with the President.

# 4.10.2. **Output**

# Status of the NRDS process

			Status	Support by CARD		
Α	A-1 Formulation and launch	Done	<ul> <li>The fist strategy was developed in the beginning of 2009 and the strategy was utilized until 2012 when it was revised.</li> </ul>	(bottom up approach, JICA-supported field missions).		
7	A-2 Gap analysis& prioritization and concept note	Done	<ul> <li>4-5 concept notes (on irrigation, seed, mechanization etc.) were developed.</li> </ul>	<ul> <li>Organized validation workshop.</li> <li>Developed methodological tools.</li> </ul>		
NRDS	formulation	In	Visited donors and drew the attention	Support task Force visiting donors		
S	A-3 Lobbying for funding and project formulation	progress	<ul> <li>of donor agencies and research institutions.</li> <li>Concept notes were presented to partners by the President in bilateral meetings.</li> </ul>	(Once per year).		
	A-4 Implementation	In progress	There are 14 CARD-labeled projects.	Monitor result through the identification of the CARD labeled project continuously.		
В	Rice seed strategy	Done	<ul> <li>Seed strategy was finalized in 2013 and subsequently the government elaborated 2-3 seed concept notes.</li> </ul>	<ul> <li>Provided technical assistance on developing strategy and concept notes</li> <li>Monitor implementation.</li> <li>Provide training through video conference and workshop.</li> </ul>		
C	1echanization strategy	In progress	<ul> <li>In 2010, mechanization policy was developed.</li> <li>Still working on concept notes and they are not finalized yet.</li> <li>Drafted but not approved yet.</li> </ul>	<ul> <li>Elaboration of the mechanization policy.</li> <li>Organized Technician training.</li> <li>Realized exchange visits.</li> <li>Monitor the implementation of actions</li> </ul>		

Figure 28: Status of NRDS Process in Senegal

# **List of CARD-labeled projects**

These CARD-labelled projects are/were implemented in Senegal according to the CARD Secretariat.

Table 28: List of CARD-labeled projects in Senegal

Name of the Project	Donor	Duratio n	Modalit y	Budget	Area of Intervention (Sub-Sector)	Area of Intervention (Geographic)	Outputs/Activities
Project on	JICA	2009-	Technica	815	Productivity	Department of	(i) Highly productive rice is
Improvement of		2014	1	million	Improvement	Saint-Louis and	cultivated, (ii) Improvement on
Rice Productivity			Coopera	JPY		Department of	irrigation facilities, (iii) Action
for Irrigation			tion			Podor	plans to improve management
Schemes in the							on farmers are developed, (iv)
Valley of							Polished rice cater to
Senegal(PAPRIZ)							consumers are developed and
							spread

Rice Partnership project's promotion in the Delta of Senegal River (3PRD)	FAD+ EU; BOAD; Senegal ese govern ment; private sector	2009- 2015	Grant, Loan	10 million Euros	Water management/Irri gation, Dissemination, Mechanization, Quality Improvement	St. Louis	Improvement of irrigation system and organization of rice sector through: Water management, capacity building and trade in the whole country
Program to Improve Rice and Onion Production	KOICA	2014- 2017	Technica l Coopera tion	3 million USD	Seed	Whole Country	contribute to improve access to quality and adopted seed
Project to support the promotion of family farm business in Matam	AFD, SAED	2014- 2017	Grant, Loan	19 Billion CFA	Water Management, Extension of rice cultivation area, Post- Harvest Processing, Infrastructure	Podor	Contribute to improve rice production in order to achieve rice self sufficiency
Improvement project of food security and support commercialization of production in Matam	AFD, SAED	2014- 2018	Grant, Loan	22.5 million Euros	Water management/Irri gation, Extension of rice cultivation area, Post- Harvest Processing, Infrastructure	department of Matam	Improve conditions of rice production and commercialization through: the rehabilitation of rice irrigated perimeter, the supply of postharvest equipment and infrastructure thanks to the connation to the market
Project on Supporting Sustainable Production of Rain Fed Rice	JICA	2014- 2018	Technica l Coopera tion	million	Seed, Mechanization, Capacity building	Fatick, Kaolack, Kaffrine	Promote sustainable rice production through the improvement of the rice value chain in rainfed area (quality seed production, post-harvest equipment, technical support, etc.)
Support project to irrigated agriculture and economic development of Podor (AIDEP)	AFD/ Senegal ese Govern ment	2015- 2019	Grant, Loan	26.5 million USD	Water management/Irri gation, Dissemination, Commercializati on, Quality Improvement	Department of Podor in the rural community of Gamadji, Dodel, Doumga Lao, Madina Ndiathbé, Méri, Bocké Dialloubé and Mbolo, Birane	Increase cultivation area (2000 HA of irrigated land and 96, km of rural road) in order to improve quality rice production in Podor
Waoundé Perimeter Project for an Amount	Arabic Bank for African Econom ic Develop ment (BADE A)	2015- 2019	Grant, Loan	26.5 million USD	Water management/Irri gation, Post- Harvest Processing, Infrastructure, Commercializati on	Waoundé	Promote sustainable rice production through the improvement of the rice value chain unirrigated area (quality seed production, water management, post-harvest equipment, technical support, etc.)
Support for Rainfed Rice Cultivation in Senegal	FAO	2016- 2017	Grant		Quality Improvement		promote rice quality in rainfed areas, Promote rainfed rice production

Partnership for the Development of Sustainable Rice Systems in Sub- Saharan Africa		2016- 2018	Grant	310 902 USD	Quality Improvement	Zone Sud	promote rice quality in rainfed areas, Promote rainfed rice production
Project for Improvement of Irrigated rice productivity in the Senegal River Valley (PAPRIZ2)	ЛСА	2016- 2021	Technica 1 Coopera tion	million	Water management/Irri gation, Post- Harvest Processing, Infrastructure, Commercializati on	Senegal River valley	Contribute to increase rice production in order to achieve rice self-sufficiency goals through: Water management in irrigated area, improvement of rice technical practices and rice processing, rice commercialization and improvement of access to market
Irrigation management and agricultural equipment program in Senegalese River Valley	India/S AED		Grant, Loan	31.5 billion FCFA	Extension of irrigated rice cultivation area, Mechanization, Capacity building	Dagana, Podor , Matam and Bakel	Increase rice irrigated cultivation area in order to contribute to rice self-sufficiency goals
Project of Rural Development of Wawunde Basin in the Senegalese River Valley	BADEA		Grant, Loan	13 million USD	Water management/Irri gation, Commercializati on, Access to market,	Department of Kanel	Contribute to increase rice production in order to achieve rice self-sufficiency goals through: Extension of irrigated perimeters, improvement of rice technical practices, rice commercialization and improvement of access to market
Project of Rehabilitation and Extension of Perimeter of the Right Side of the Marigot of Lampsar	BADEA		Grant, Loan	12.4 million USD	Water management/Irri gation, Commercializati on, Access to market,	Department of Dagana	Contribute to increase rice production in order to achieve rice self-sufficiency goals through: Extension of irrigated perimeters, improvement of rice technical practices and the acquisition of postharvest equipment and infrastructure

### **Intervention areas**

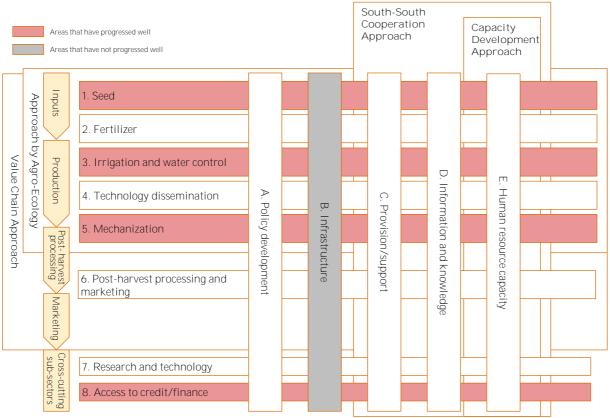


Figure 294: Intervention Areas in Senegal

According to the CARD focal point, <u>1. Seeds</u>, <u>5. Mechanization</u>, <u>3. Irrigation</u>, <u>8. Farm credit</u> and sector management are areas that have progressed well. There have been major actions in these areas, and advocacy efforts have made it easier to mobilize resources from the state and development partners for sector development purposes.

However, despite the efforts, the needs for <u>B. Storage infrastructure</u> and logistics is far from being met. Inadequate execution is related to lack of funding, even when projects and funding requests have been drawn up. Nonetheless, development partners like the World Bank and Spain have shown interest in investing.

### 4.10.3. **Outcome**

### **Human resource development**

Through the implementation of CARD activities, an improvement in the rice sector was noted thanks to experience exchanges among countries and capacity building opportunities.

In regard to seeds, a video conference was held where Senegal was linked with Cote d'Ivoire and Burkina Faso to understand different seed varieties. In regard to mechanization, there was an opportunity for the government officials to travel to Brazil where CARD together with AfricaRice supported capacity building on mechanization. As part of the South-South cooperation scheme, technicians of African countries were sent to Asian countries such as the Philippines.

There have been positive results from such opportunities since the introduction of new technologies or innovations in certain areas as well as the accumulation of experience in rice sector development among the 23 target African countries.

### Project formulation and implementation

### Contributions to increase in rice sector projects funded by the government and donors

Since the establishment of the National Program for Rice Self-sufficiency (PNAR), the Government has allocated an annual budget for the development of rice cultivation. The different programs available within the framework of the PNAR/ NRDS are also notable. It is also worth noting that there was a large portfolio of projects that started after the launch of the CARD initiative by the donors.

### Contributions to efficient, effective, and strategic project formulation

Aiming at better coordination, stakeholders shared their knowledge, successes and failures and made joint and individual efforts to achieve the set goals under the PNAR/ NRDS.

### Contribution of the CARD focal point in promoting projects

The focal point worked to diversify and increase the number of projects to achieve PNAR/ NRDS' objectives. Also, the focal point has contributed to the better follow-up and communication flow with the stakeholders.

Contributions to correlative improvements and timing adjustments between governments and donors Although no specific cases were mentions, the PNAR/ NRDS is recognized as a body that ensures the consistency of policies and projects affecting rice.

### 4.10.4. Impact

### **Quantitative impact**

Table 29: Production, consumption, and self-sufficiency of rice in Senegal

(1000MT)	2008	2009	2010	2011	2012	2013	2014	2015	2016	2017
Production of rice (paddy) FAO <sup>274</sup>	408	502	604	406	470	436	559	906	885	N/A
Production of rice (paddy) USDA <sup>275</sup>	407	507	600	406	631	426	559	600	951	1,000
Production of rice (milled) USDA <sup>276</sup>	277	266	411	276	320	296	380	616	647	680
Consumption of rice (milled) USDA <sup>277</sup>	1,020	1,000	1,131	1,300	1,309	1,391	1,505	1,650	1,680	1,730
Self-sufficiency of rice <sup>278</sup>	27.2%	26.6%	36.3%	21.2%	24.4%	21.3%	25.2%	37.3%	38.5%	39.3%

Table 30: Production targets of rice in NRDS

(1000MT)	2008	2018
Irrigation fed <sup>279</sup>	375	N/A
Other <sup>280</sup>	160	N/A
Total	968	1,601

# 4.10.5. Success factors and challenges Success factors

#### **■**Government

### The importance of rice for the national economy and/or food security

Rice is always considered important in Senegal, and the government has been continuously willing to accelerate rice development, which has led to the high commitment to PNAR/ NRDS implementation.

### Ownership and support from high-level government officials

The commitment by the President of the Republic for a successful PNAR/ NRDS is very strong and well-known to all Senegalese. In addition to the budget allocation of the government for implementation, concept notes were even presented to partners by the President himself in bilateral meetings as well as when the President traveled to other countries and met other governments and development partners. Subsidies to rice farmers were also made possible as a result of support by the

131

<sup>&</sup>lt;sup>274</sup> FAO STAT database "Crops" (http://www.fao.org/faostat/en/#data/OC) 10/1/2018 update

<sup>&</sup>lt;sup>275</sup> Calculated based on United States Department of Agriculture (USDA) PSD online database "Grains" 8/10/2017 update

<sup>&</sup>lt;sup>276</sup> USDA PSD online database "Grains" 8/10/2017 update

<sup>(</sup>https://apps.fas.usda.gov/psdonline/app/index.html#/app/downloads?tabName=default)

<sup>&</sup>lt;sup>277</sup> Ibid.

 $<sup>^{\</sup>rm 278}$  Calculated based on USDA PSD online database "Grains"  $\rm 8/10/2017$  update

<sup>&</sup>lt;sup>279</sup> Supra note 268

<sup>&</sup>lt;sup>280</sup> Refer to the NRDS

### President.

### Other government policies

Currently, the public sector is providing a lot of support including subsidies on tractors and seeds, among others. The subsidies have boosted rice development.

### ■SC Members and Partner Organizations

### Donors' interest

Active involvement of donors is a success factor in Senegal. As mentioned earlier, the large portfolio of projects is in place, which started after the launch of the CARD initiative and led to the development in the sector under the framework of PNAR/ NRDS.

# Challenges

#### **■**Government

### Number and capacity of government officials

The lack of staff in the PNAR coordination unit leads to overloading the PNAR Coordinator, although in general the contribution of the CARD focal point is recognized.

### **■**Others

# Private-sector involvement

In Senegal, the government officials do not have a clear understanding of how private sector players are involved in implementation, and this is one of the challenges. NGOs are involved as well, and they have worked with rice producers to help them improve production and solve their problems. The involvement of private sector is an urgent issue for the country, as the rice sector is dependent on government support. Therefore, once the government changes its priority, rice sector will not grow in a sustainable manner. It is because of this reason, among others that the government has been trying to promote private sector involvement in Senegal's rice sector.

# 4.11Group 1: Sierra Leone

# 4.11.1. Context/background

# **Basic Information of the country**

Republic of Sierra Leone						
Exchange rate (2017) <sup>281</sup>	7,450.06 SI	LL=1USD				
Land <sup>282</sup>	71,740 sqkı	n				
Population (2016) <sup>283</sup>	6,018,888					
Climate <sup>284</sup>	Tropical;	hot, humid; summer				
	rainy seaso	n (May to December);	7			
	winter dry	season (December to		3		
	April)					
Languages <sup>285</sup>	_	ende (principal		July July		
		in the south), Temne				
	(principal v	ernacular in the north),				
	Krio (Engli	sh-based Creole,				
		he descendants of				
		can slaves who were				
		e Freetown area)				
Ethnic Groups (2008 est.) <sup>286</sup>		Temne, Mende, Limba, Kono, Kriole (descendants of freed				
		Jamaican slaves who were settled in the Freetown area in the late-18th century; also known as Krio), Mandingo,				
		Loko, other (refugees from Liberia's recent civil war, and				
		small numbers of Europeans, Lebanese, Pakistanis, an				
		Indians)				
Per capita GDP (2017) <sup>287</sup>		623	3.103	USD per capita		
Per capita GDP Growth rate	$(2017)^{288}$		5	%		
Population growth rate (2016	(i) <sup>289</sup>		2.36 %			
Age composition of population	on	0-14 years: 41.9%				
(2016 est.) <sup>290</sup>		(male 1,257,997/female 1,263,961)				
	15-24 years: 18.57%					
	(male 542,975/female 574,669) 25-54 years: 32.04%					
	(male 924,331/female 1,003,895)					
	55-64 years: 3.74%					
	(male 104,415/female 120,953)					
	65 years and over: 3.75%					
Denvio 0/1 15 54	(male 94,520/female 131,172)					
Population % between 15-54	years	5	50.61	%		

<sup>&</sup>lt;sup>281</sup> Oanda <a href="https://www.oanda.com/lang/ja/currency/converter/">https://www.oanda.com/lang/ja/currency/converter/</a> (31st July 2017)
<a href="https://www.oanda.com/lang/ja/currency/converter/">https://w

<sup>289</sup> CIA (Central Intelligence Agency) "The World Factbook" 290 Ibid.
291 Ibid.

Unemployment rate (both sex, age15+) (2016) <sup>292</sup>	3.1	%
FDI Inflow (2015) <sup>293</sup>	519	Million USD
Internet penetration (% of Individuals using the Internet) (2015) <sup>294</sup>	2.50	%
Mobile penetration (Mobile-cellular telephone subscriptions) (2015) <sup>295</sup>	89.53	%
Consumer Price Index growth (1960-2016) <sup>296</sup>	10.11	

# Information on the country's rice sector

### Level of rice demand

Rice is a very important staple along with maize and cowpeas. There was a riot a few years ago because of the scarcity of rice, and therefore the country treats rice very seriously as a political issue. In fact, the annual per capita consumption of rice in Sierra Leone is among the highest in sub Saharan Africa, at 104 kg.<sup>297</sup> The share of rice in people's diet is about 60-70% per person per year in relation to other food commodities as stated by the CARD focal point and the CARD consultant.

### The importance of rice for the economy and food security

Rice being the staple food for the country has been and continues to be a priority crop for the country. Hence, efforts to enhance increase in production and productivity is given greater attention. As mentioned, rice is considered as a political crop since its scarcity may result to uprising or unrest by the populace. It is always noted that government will do its best to ensure rice availability and affordability in order to feed the nation.

As the country is not self-sufficient in rice, this deficit must be covered by imports at increasingly expensive prices in the light of the current situation of high prices for food including rice. The promotion of domestic rice production is therefore a key element in the strategies for improving food security, stimulating economic growth and increasing rural income, with the rice sector contributing to approximately 37.5% of the GDP.<sup>298</sup>

### Donors' interest in rice development

Development partners such as the World Bank and JICA demonstrated high interest in the rice sector

<sup>&</sup>lt;sup>292</sup> ILO STAT (http://bit.ly/2oIwFux)

<sup>&</sup>lt;sup>293</sup> Worldbank World Development Indicators, 27/4/2017 update

<sup>&</sup>lt;sup>294</sup> ITU Country ICT Data (until 2015)

<sup>&</sup>lt;sup>295</sup> Ibid.

<sup>&</sup>lt;sup>296</sup> AFDB Socio Economic Database

<sup>&</sup>lt;sup>297</sup> Sierra Leone, "National Rice Development Strategy," 2009

<sup>&</sup>lt;sup>298</sup> Ibid

and hence allocate resources to this end.

# Positioning of rice development and NRDS within priority policies

The Sierra Leone Rice Development Strategy is aligned with the country's agricultural development policy and reflects the importance of rice in the socioeconomic and political characteristics of the country.

The government had the intention of revising the NRDS in order to ensure the alignment of NRDS with the second phase of CAADP Investment Plan in 2014, but it was hampered by the Ebola outbreak.

### Authorization status of NRDS

The NRDS was developed in 2009 and it went through the ministerial approval. Although the process was slow due to bureaucracy, the NRDS became the official document for rice development in Sierra Leone.

The NRDS was the pivot of all rice projects in the country since its formulation. This was used as a reference document in the formulation and implementation of rice related projects. Planning for the development of rice related projects took into account the NRDS.

### Existence of champions such as high-ranking ministry officials who support NRDS

Generally, there is commitment and will by the Sierra Leone government to implement the NRDS and sector strategies, given that the country has yet to meet the country's food security needs particularly in the rice sector. This is highlighted in the government's development aspirations as it strives to increase production and productivity in order to move up the agricultural value chain.

### Government structure for NRDS implementation

The current focal point is Director of Food Crop Services in Ministry of Agriculture, Forestry and Food Security (MAFFS).

The aforementioned department of the MAFFS with mandate to implement rice projects continues to facilitate and coordinate the implementation of the NRDS in collaboration with a task force comprising key stakeholders in other departments of MAFFS including the Sierra Leone Agricultural Research Institute (SLARI), the Sierra Leone Seed Certification Agency (SLeSCA) and the Seed Multiplication Project (SMP). They were appointed at the end of a national consultation on rice development in the country. The task force is charged with the responsibility of drafting the NRDS

and also serves as an advisory body for the coordination of the NRDS, linking it with the other stakeholders.

# 4.11.2. Output

# Status of the NRDS process

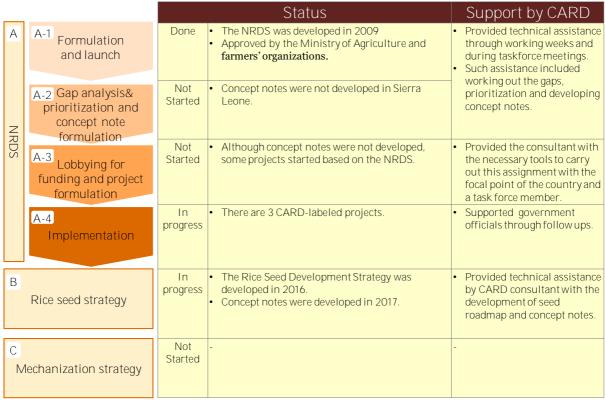


Figure 305: Status of NRDS Process in Sierra Leone

# List of CARD-labeled projects

These CARD-labelled projects are/were implemented in Sierra Leone according to the CARD Secretariat.

Table 31: List of CARD-labeled projects in Sierra Leone

Name of the Project	Donor	Duratio n	Modalit y	Budget	Area of Intervention (Sub-Sector)	Area of Interventio n (Geographi c)	Outputs/Activities
Sustainable Rice Developmen t Project	JICA	2010- 2014	Technica I Cooperat ion	460 million JPY	Extension, Capacity building	Kambia District	(i) The TP-R which can realize higher yield and profit, is revised through onfarm verification. (ii) The TP-R for small-scale farmers is extended through Farmers Based Organizations (FBOs) in Kambia district. (iii) The contents of TP-R and an extension method are extended to officials of MAFFS's district agricultural offices other than MAFFS-Kambia (MAFFS-K).
Smallholder Commercial ization and Agribusines s Developmen t Project	WB	2016- 2021	Loan	40 million USD (Rice, cocoa, Oil palm)	Marketing, Post- harvest Processing	Entire country	42 FBOs selected to develop viable business plan, 50,000 farmers supported, 4 marketers and processors selected in each region
Sustainable Rice Production Project (SRPP)	ЛСА	2017- 2022	Technica I Cooperat ion	750 million JPY	Extension, Capacity building	Free town,	(i) The rice cultivation status of 3 prefectures at IVS is compiled. (ii) Rice cultivation and post harvesting processing technology conducted by the training program graduate farmers in 3 prefectures are improved. (iii) Farmer-friendly rice cultivation technology package (updated TP-R) is utilized in farmer training programs. (iv) The updated TR-P is recognized as recommended cultivation technology by extension officers. [(iv) is aimed for achieving high ranked goals.]

### **Intervention areas**

### Sierra Leone

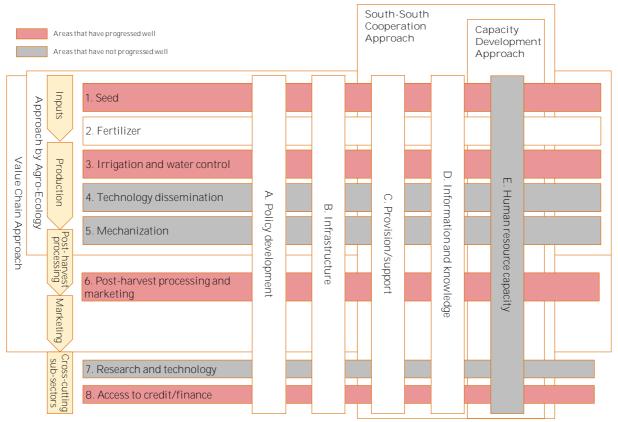


Figure 31: Intervention Areas in Sierra Leone

According to the focal point, <u>I. Seed</u> is making progress as the seed system has advanced with the <u>A. national seed policy</u> that has been developed and is now awaiting enactment by the government. Furthermore, the National Seed Board and Variety Release Committee, and the Sierra Leone Seed Certification Agency (SLeSCA) were established for seed quality control and certification.

Another area that showed progress is <u>3. Water resource management</u>. Inland valley swamps were developed to allow for multiple cropping of rice as well as to discourage upland rice cultivation.

Apart from the aforementioned intervention areas, several projects contributed to the development in <u>8. Agricultural finance</u> through the establishment of community banks and financial institutions in order to provide credit access and rural financial services to farmers as well as promote <u>6. Post-harvest and marketing</u> through the establishment of 193 Agricultural Business Centers (ABCs) nationwide which were established to promote the concept of "agriculture as a business.

However, <u>5. Mechanization</u>, <u>7. Research</u>, <u>4. Extension</u> and <u>E. Human resource development</u> have not progressed well. The mechanization drive has witnessed a lot of challenges particularly in the area of management and maintenance by farmers, coupled with the limited availability of spare parts.

A lot of research work has been done by Sierra Leone Agricultural Research Institute (SLARI), but it has been a challenge in doing research on ensuring the adoption of technology as well as the efficient and effective utilization of the said technology by the wider farming community.

The motivation of the MAFFS Extension is quite low due to their very low salaries, and their basic needs such as mobility and accommodation are also not met, which undermines their extension efforts and morale. Therefore, there is a crucial need to intensify capacity building and training for staff, but this has been slow due to funding constraints.

### 4.11.3. **Outcome**

### **Human resource development**

Seminars and conferences that were organized in Japan and other countries for African policy makers have helped to broaden their perspectives on effective and efficient strategies to improve the rice sector. This has helped to improve the planning, implementation, monitoring and evaluation of rice projects. Technical knowledge and skills acquired by MAFFS personnel from trainings provided by CARD and JICA at the local and international levels have been used during extension service delivery in the farming communities.

Among others, at the training in Japan, people from the Anglophone and Francophone countries in Africa exchanged best practices on rice cultivation in their respective countries.

### Project formulation and implementation

### Contributions to increase in rice sector projects funded by the government and donors

The formulation of the NRDS has contributed partly to the increase of donor funded projects. But as concept notes were not developed for NRDS, it could not be pushed to possible donor support for projects.

### Contributions to efficient, effective, and strategic project formulation

The CARD focal point understands that the NRDS has to a large extent helped in the implementation of efficient, effective and strategic projects related to rice. Government resources for enhancing the agriculture sector of the country were mostly skewed towards achieving the goal of NRDS.

### Contribution of the CARD focal point in promoting projects

The focal point served as facilitators in ensuring that the NRDS is the basis for decision-making in regard to the planning, formulation and implementation of rice-related projects, including monitoring and evaluation. Moreover, the focal point has helped in stimulating the allocation of resources for rice projects, given its importance as the country's staple food. They have also championed arrangements for CARD activities in the country.

### Contributions to correlative improvements and timing adjustments between governments and donors

A very effective coordination between projects is in place through the constant exchange of information regarding strategies from formulation to implementation at the meetings at MAFFS.

# 4.11.4. Impact

# **Quantitative impact**

Table 32: Production, consumption, and self-sufficiency of rice in Sierra Leone

(1000MT)	2008	2009	2010	2011	2012	2013	2014	2015	2016	2017
Production of rice (paddy) FAO <sup>299</sup>	680	888	1,027	1,129	1,141	1,256	1,204	872	1,560	N/A
Production of rice (paddy) USDA <sup>300</sup>	679	887	1,029	1,078	1,141	1,256	1,156	1,100	1,271	1,200
Production of rice (milled) USDA <sup>301</sup>	428	559	648	711	719	791	728	801	801	756
Consumption of rice (milled) USDA <sup>302</sup>	498	649	768	981	1,039	1,121	1,088	1,091	1,081	1,106
Self-sufficiency of rice <sup>303</sup>	85.9%	86.1%	84.4%	72.5%	69.2%	70.6%	66.9%	73.4%	74.1%	68.4%

Table 33: Production targets of rice in NRDS

(1000MT)	2008	2018
Highland <sup>304</sup>	350	638
Other <sup>305</sup>	324	863
Total	674	3,101

<sup>&</sup>lt;sup>299</sup> FAO STAT database "Crops" (http://www.fao.org/faostat/en/#data/QC) 10/1/2018 update

<sup>300</sup> Calculated based on United States Department of Agriculture (USDA) PSD online database "Grains" 8/10/2017 update

<sup>&</sup>lt;sup>301</sup> USDA PSD online database "Grains" 8/10/2017 update

<sup>(</sup>https://apps.fas.usda.gov/psdonline/app/index.html#/app/downloads?tabName=default)

<sup>302</sup> Ibid.

 $<sup>^{303}</sup>$  Calculated based on USDA PSD online database "Grains" 8/10/2017 update

 $<sup>^{304}</sup>$  Supra note 297.

<sup>305</sup> Ibid.

### 4.11.5. Success factors and challenges

#### **Success factors**

### **■**Government

### The importance of rice for the national economy and/or food security

As rice is the staple food for the country, there is commitment from the government to promote the rice sector as part of its effort to achieve food self-sufficiency in the country.

### **■**CARD Secretariat

### Communication

In assigning the focal point, CARD communicated closely with the government to appoint a government official who is considered to be serious on rice development. From then on, CARD has prioritized personal communication with and personal visits to the focal point.

### Challenges

#### **■**Government

### Financial resources

Funding is another challenge, even for rice which is a key crop. Financial support has been inadequate, thus hindering the implementation of the NRDS. Most task force meetings or working weeks were in fact financed by CARD. Also, several task force members are not from Freetown, but from faraway regions, and they therefore need financial support to travel to Freetown for meetings.

# Number and capacity of government officials

Inadequate human resource capacity required for the implementation of the NRDS was a critical challenge.

# **Bureaucracy**

Bureaucracy is one of the key challenges. The bureaucratic process in the formulation and enactment of the seed policy document for the country has affected to some extent the promotion and smooth implementation of the NRDS.

# 4.12 Group 1: Tanzania

# 4.12.1. Context/Background

# **Basic country information**

United Republic of Tanzani								
Exchange rate (2017) <sup>306</sup>	2,183.40 TZ	ZS = 1USD						
Land <sup>307</sup>	947,300 sq km							
Population (2016) <sup>308</sup>	52,482,726							
Climate <sup>309</sup>	Varies from temperate in	tropical along coast to highlands	Ou.					
Languages <sup>310</sup>	· ·	Swahili, Kiunguja abic, many local						
Ethnic groups (2014 est.) 311		Mainland—African 99% (of which 95% are Bantu						
		consisting of more than 130 tribes), other 1% (consisting of						
		Asian, European, and Arab); Zanzibar—Arab, African,						
		mixed Arab, and African						
Per capita GDP (2017) 312		103	2.031	USD per capita				
Per capita GDP Growth rate	,		6.8	%				
Population growth rate (2016			2.77	%				
Age composition of population	on	0-14 years: 44.06%						
$(2016 \text{ est.})^{315}$		(male 11,678,349/female 11,444,708)						
				15-24 years: 19.71%				
	(male 5,173,239/female 5,169,214)							
	25-54 years: 29.74%							
	(male 7,840,941/female 7,767,797)							
	55-64 years: 3.5%							
	(male 802,760/female 1,034,151)							
	65 years and over: 2.99%							
	216	(male 668,102/female 903,465)						
Population % between 15-54	49.45 %							

<sup>306</sup>Oanda, https://www.oanda.com/lang/ja/currency/converter/
307CIA (Central Intelligence Agency), "The World Factbook"
308[bid.
309[bid.
310[bid.
311]bid.
312 IMF
313 Ibid.
314 CIA (Central Intelligence Agency) "The World Factbook"

<sup>101</sup>d.
314 CIA (Central Intelligence Agency) "The World Factbook"
315 Ibid.
316 Ibid.

Unemployment rate (both sexes; aged	2.7	%
$15+) (2016)^{317}$		
FDI inflow (2015) <sup>318</sup>	1,961	Million USD
Internet penetration (percentage of	5.36	%
individuals using the Internet) (2015) <sup>319</sup>		
Mobile penetration (mobile-cellular	75.86	%
telephone subscriptions) (2015) <sup>320</sup>		
Consumer Price Index growth	6.0	
$(1960-2016)^{321}$		

## Information on the country's rice sector

#### Level of rice demand

The rice production in Tanzania has seen a tremendous increase, which can be attributed to increasing demand. Tanzanian's staple crop used to be ugali, but eating habits are changing. Nowadays rice is an important staple food that people eat almost on a daily basis, unlike in the past when it was consumed on only a few special occasions, such as festivals. The consumption of rice is gradually increasing and per capita consumption in 2016 was 38.5 kg,<sup>322</sup> compared to 25.4 kg in 2007.

## The importance of rice for the economy and the food security

Rice is important not only for food security but also for the economy. With large areas available for rice cultivation, Tanzania produces and exports rice to neighboring countries, with rice imports decreasing compared to 10 years ago. As a result, money which would have been used to import rice can be now be used for other commodities.

## Donors' interest in rice development

The number of donors with an interest in the rice sector was limited in 2008, but since then several projects have been implemented in different areas of the value chain by various development partners, such as irrigation. International donors operating in the rice sector include the European Union (EU), the United States Agency for International development (USAID), the WB, JICA, Switzerland (Swiss Agency for Development and Cooperation), GIZ, IFAD, and FAO. CARD started around the time when Africa was suffering from a food crisis, and so the timing between this situation and the launch of CARD could have been a reason in attracting donor investments.

318 Worldbank World Development Indicators, 27/4/2017 update

<sup>321</sup>AFDB Socio Economic Database

<sup>317</sup>ILO STAT (http://bit.ly/2oIwFux)

<sup>&</sup>lt;sup>319</sup>ITU Country ICT Data (until 2015)ITU Country ICT Data (until 2015)

<sup>320</sup>Ibid.

<sup>322</sup>Calculated based on USDA PSD online database "Grains" 8/10/2017 update

## Positioning of rice development and NRDS within priority policies

Rice is becoming increasingly important, replacing cassava and becoming positioned as the second most prioritized crop after maize in Tanzania. The Ministry of Agriculture, Livestock and Fisheries (MALF)<sup>323</sup> understands that the Agricultural Sector Development Program (ASDP), which was operationalized in 2006, is an overarching program that covers all the areas of agriculture, and rice comprises one component of this program. However, there is no clear linkage between the two documents, partially because the NRDS was developed after the ASDP. The second phase of ASDP is about to be approved, but the draft document does not explicitly refer to NRDS either, while the government insists that NRDS is in line with national agricultural policies and international commitments that Tanzania has ratified (CAADP).

#### Authorization status of NRDS

Despite the fact that the NRDS was approved by MALF and shared with stakeholders during the General Meeting in Arusha in 2010, it is generally taken into account only indirectly via the ASDP. In Tanzania, both the government and donors have been coordinating agriculture development under a sector-wide approach. Consequently ASDP was created, respecting the ownership of the government. For this reason, the government and donors generally refer to ASDP, which is regarded as the master document.

## Existence of champions such as high-ranking ministry officials who support NRDS

Generally, high-ranking officials participate in the major agricultural fora where rice is mentioned, and officiate rice related initiatives such as Agriculture First (Kilimo Kwanza) and Big Result Now. However, it seems agriculture is not as high a priority issue for the current President as infrastructure and industry sectors. The national budget allocation for agriculture is about 2%, whereas the Maputo Declaration on Agriculture and Food Security requires member countries to allocate 10% of their national budget for agriculture.

## Government structure for NRDS implementation

The current CARD focal point is the Assistant Director of the Crop Promotion Department of MALF. The Department of Policy and Planning (DPP) took the leading role in streamlining NRDS, but implementation has been carried out by the Department of Crop Promotion.

Although the Rice Council of Tanzania was established to gather the voices of stakeholders in the rice subsectors, it is not operating actively. Thus there is no stakeholder coordination forum for rice in

<sup>323</sup> MOA (Ministry of Agriculture) at present. MALF was divided into two ministries in Oct, 2017.

place at the moment. The government has endeavored to create one, and their initial proposal was to host meetings once or twice a year, involving representatives from the rice producing areas. However, the plan has not been implemented because of financial constraints.

For the agricultural sector as a whole, a sector consultative group was organized under the ASDP to discuss thematic areas of the program, including rice. The members comprise relevant ministries, development partners, private sector players, and research institutions. In addition, development partners meet monthly at an agriculture sector working group meeting.

## 4.12.2. **Output**

## **Status of the NRDS process**



Figure 326: Status of NRDS Process in Tanzania

## List of CARD-labeled projects

These CARD-labelled projects are/were implemented in Tanzania according to the CARD Secretariat.

Table 34: List of CARD-labeled projects in Tanzania

Name of Project	Donor	Duratio n	Modality	Budget		Area of Intervention (Geographic)	Outputs/Activities
Formulation and	ЛСА	2007-	Technical	268	Irrigation,	Dar es	(i) DADP Guidelines on irrigation

Training of the Guideline of the DADP Guidelines on Irrigation Scheme Development Technical	ЛСА	2010	cooperatio n T/A Pro.	million Yen	Capacity building Capacity	Salaam, Morogoro, and Kilimanjaro Irrigation Zone Whole	scheme development are formulated; (ii) The supporting system for district irrigation staff is improved  (i) Rice cultivation practices are
Cooperation in Supporting Service Delivery Systems of Irrigated Agriculture (Tanrice)		2012	related to ODA loan		building, Extension	Country	improved in priority irrigation schemes through the farmer-to- farmer extension approach; (ii) Technical capacities of research, training, and extension institutions are enhanced to further promote rice production in the future.
Technical Cooperation in Capacity Development for the ASDP Monitoring and Evaluation System	ЛСА	2008- 2011	Technical cooperatio n	250 million Yen	Capacity building	Whole Country	(i) ARDS is rolled out nationwide and made operational; (ii) Backstopping activities for ARDS by M&E TWG are strengthened; (iii) Coordination of ASDP M&E to implement ARDS is enhanced
Capacity Development for the Promotion of Irrigation Scheme Development Under the District Agriculture Development Plans (DADPs)	ЛСА	2010-2013	Technical cooperation	310 million Yen	Irrigation	Whole Country	(i) The supporting system for the implementation of irrigation scheme development (i.e., planning and institutional set-up, feasibility study, design, tender and contract management, and construction supervision) by zonal/district irrigation staff is improved in line with the Comprehensive GL; (ii)The supporting system for IO's Operation and Maintenance (O&M) system for irrigation schemes implemented by Zonal Irrigation and Technical Service Units (ZITSUs) and district irrigation staff is improved
Project for Capacity Development for the ASDP Monitoring and Evaluation System Phase 2	ЛСА	2011- 2015	Technical cooperatio n	560 million Yen	Capacity building	Whole Country	(i) ARDS is rolled out nationwide and operational. (ii) Backstopping activities for ARDS by M&E TWG are strengthened. (iii) Coordination of ASDP M&E to implement ARDS is enhanced.
Feed the Future – Staples Value Chain Activity (NAFAKA)	D	2011-2015	Grant	USD	Production, Marketing, Public-private partnerships	Mvomero and Zanzibar	(i) Improving the competitiveness and productivity of maize and rice value chains; (ii) Facilitating improved domestic and regional trade; (iii) Expanding the depth and breadth of benefits from the growth of the maize and rice subsectors, including increased benefits to women and youth
Project for Strengthening the Backstopping Capacities for the DADP Planning and Implementation under the ASDP Phase 2	ЛСА	2012- 2016	cooperatio n	Yen	Capacity building	Whole Country	(i) Backstopping activities for the planning, implementation, and monitoring of strategic DADP are improved; (ii) DADPs of pilot LGAs become strategic and comprehensive, with special focus on collaboration with the private sector, including NGOs
Project for Supporting Rice	JICA	2012 - 2018	Technical cooperatio	950 million	Training, Extension,	Whole Country	Training-based extension approach in irrigated & rain-fed ecologies for

-			1			1	
Industry Development in Tanzania (TANRICE-2)			n	Yen	Production		rice production—cascading technology transfer from extension officers and key farmers (KFs) to intermediate farmers (IFs), and IFs to other farmers (OFs)
Small Scale Irrigation Development Project (SSIDP)	JICA	2013- 2017	Loan aid	3,443 million Yen	Irrigation, Infrastructure	44 districts in 7 zones	(i) Construction of small-scale irrigation facilities; (ii) Rehabilitation of existing small-scale irrigation facilities; (iii) Building of local governments' technical capacities
Irrigation Human Resource Development by Strengthening the Capacity of Arusha Technical College	ЛСА	2014- 2018	cooperatio n	Yen	Capacity building, Irrigation	Arusha	(i) Vocational training for designing and constructing irrigation infrastructures and field irrigation demonstration plots/farms; (ii) Improvement of the curriculum of civil and irrigation engineering programs, thus achieving high-quality education
Expanding Rice Production Project (ERPP)	WB	2014- 2019	Global Agricultur e and Food Security Program	USD	Seed, Marketing	Zanzibar	(i) Introducing new varieties to smallholder farmers; (ii) Promoting the sustainable production and delivery of preferred varieties; (iii) Strengthening seed quality control; (iv) Expanding and rehabilitating irrigation infrastructure; (v) Promoting adoption of improved agronomic practices; (vi) Providing marketing infrastructure; (vii) Strengthening market linkages and market information
Tanzania Agricultural Sector Development Project - PHRD - policy & human resource development	WB	2014- 2019	Specific Investmen t loan	14.25 million USD	Marketing, Extension, Water management/I rrigation,	Whole Country	(i) Strengthen access to improved technologies; (ii) Improve access to markets and value addition/processing; (iii) Capacity building for irrigation development
Project for Capacity Development for the Promotion of Irrigation Scheme Development Under the District Agricultural Development Plan Phase 2		2015- 2019	cooperatio n	Yen	Capacity building, Irrigation	Whole Country	(i) Capacities of irrigation staff of Zonal Irrigation and Technical Service Units (ZITSUs) and district offices for F&C are improved; (ii) Capacities of irrigation staff of Zonal Irrigation and Technical Service Units (ZITSUs) and district offices for O&M are improved
Partnership For Sustainable Rice Systems Development In Sub-Saharan Africa	FAO, Boliva rian Repub lic of Venez uela	2016- 2017	Grant	(9 countrie s)	Marketing, Infrastructure	Whole Country	(i) Promotion of best practices; (ii) Business models along the rice value chain, (iii) Exchange of technologies between countries; (iv) Creation of awareness regarding post-harvest handling, (v) In-country evaluation of NRDS implementation
RNIMP: Project on the Revision of National Irrigation Master Plan	ЛСА	2016- 2018	Study	320 million Yen	Water management/I rrigation,	Whole Country	Develop an irrigation master plan b/w 2018 and 2035

#### **Intervention areas**

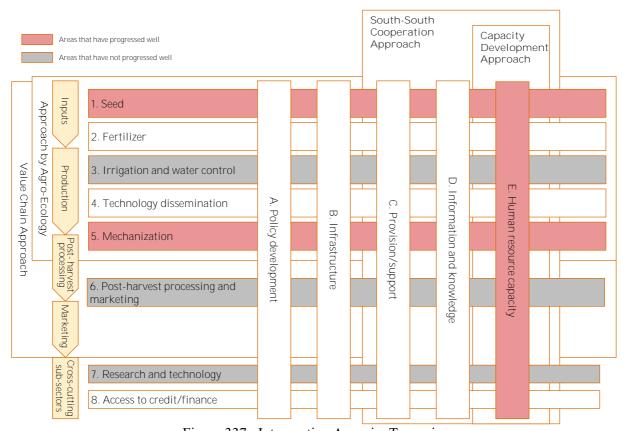


Figure 337: Intervention Areas in Tanzania

Projects are implemented in the area of <u>E. Training of farmers and extension staff.</u> Also, the focal point observed that there has been progress in the use of <u>I. Improved seeds</u>, as there are more rice varieties being released. Likewise, there has been a justifiable increase in agricultural <u>5. Mechanization</u> in rice sub-sectors at almost every stage of the crop (production to consumption), while some donors think that the adoption of new seeds and machinery has not yet been fully achieved.

However, more progress is expected from government officials in the areas of <u>3. Irrigation and water management</u> and <u>6. Post-harvest processing and marketing</u>. The potential areas for irrigation in the country are very significant, but they are not being sufficiently leveraged. In addition, the agro industries and processing sectors are not well developed.

Another area that requires more attention is the availability of statistics for the sector, which is necessary when the government seeks external support and needs to demonstrate how much improvement/increase is expected.

## 4.12.3. **Outcome**

#### **Human resource development**

Government officials interacted with Asian countries including Thailand and the Philippines through South-South Cooperation opportunities, where they acquired knowledge about irrigation, technologies, marketing and other agricultural practices of Asian countries. Notably, researchers have benefited from the knowledge provided through such cooperation regarding seed development and breeding in Asia.

NRDS development gave policy makers new insights about crop-specific strategies, as in the past the Tanzanian government did not have such documentation. Also, strategy development was carried out with an emphasis on government ownership, and this helped deepen the policy makers' understanding of the rice sector. In addition, the process of NRDS development allowed government officials to gain a clearer understanding of the linkage between what the government needs and projects being formulated and implemented.

## Project formulation and implementation

## Contributions to increase in rice sector projects funded by the government and donors

It can be said that the initiative contributed to sparking and revamping existing initiatives. However, it is not only CARD/NRDS that can claim to have created an increase in the number of rice projects. Rather, the development of NRDS coincided with a rice deficit in Africa as well as on-going government efforts. One of the reasons is that the Tanzanian government initially did not allow the CARD Secretariat to support fund matching. However, the CARD focal point has suggested that the CARD Secretariat should confirm the current senior officials' interest in fund matching.

JICA stated that NRDS allowed them to justify new projects in the rice sector, which consequently made it easier for the Tanzanian government to receive assistance from JICA.

#### Contributions to efficient, effective, and strategic project formulation

Some government officials indicated that NRDS highlights exactly what areas need attention and what kind of attention is needed, hence making better allocation of government resources possible.

## Contribution of the CARD focal point to the promotion of projects

The CARD focal point is trying his best to implement the strategy, but limited resources are a barrier to implementation and coordination in the sector.

Contributions to correlative improvements and timing adjustments between governments and donors One example is that the second phase of JICA's TANRICE project has a longer implementation period. The end year (2018) was set to be in line with the target year of the CARD initiative.

## 4.12.4. Impact

## **Quantitative** impact

Table 35: Production, consumption, and self-sufficiency of rice in Tanzania

(1000MT)	2008	2009	2010	2011	2012	2013	2014	2015	2016	2017
Production of rice (paddy) FAO <sup>324</sup>	1,421	1,335	2,650	2,248	1,801	2,195	2,621	2,980	2,986	N/A
Production of rice (paddy) USDA <sup>325</sup>	1,421	1,335	2,000	2,248	1,802	2,197	2,576	2,600	2,800	2,800
Production of rice (milled) USDA <sup>326</sup>	938	881	1,320	1,484	1,189	1,450	1,730	1,782	1,848	1,848
Consumption of rice (milled) USDA <sup>327</sup>	963	961	1,360	1,584	1,359	1,610	1,875	1,972	2,018	2,018
Self-sufficiency of rice <sup>328</sup>	97.4%	91.7%	97.1%	93.7%	87.5%	90.1%	92.3%	90.4%	91.6%	91.6%

Table 36: Production targets for rice in the NRDS

(1000 MT)	2008	2018
Irrigated <sup>329</sup>	426	1,365
Rain-fed upland <sup>330</sup>	9	50
Rain-fed lowland <sup>331</sup>	464	548
Total	899	1,963

## 4.12.5. Success factors and challenges **Success factors**

## **■**Government

## The importance of rice for the national economy and/or food security

Rice is now one of most important agricultural commodities in Tanzania following maize in terms of food supply as well as income source. The Tanzanian government has put rice as one of eight priority

 $<sup>^{324}</sup>$  FAO STAT database "Crops" (http://www.fao.org/faostat/en/#data/QC) 10/1/2018 update

<sup>325</sup> Calculated based on United States Department of Agriculture (USDA) PSD online database "Grains" 8/10/2017 update

<sup>326</sup> USDA PSD online database "Grains" 8/10/2017 update

<sup>(</sup>https://apps.fas.usda.gov/psdonline/app/index.html#/app/downloads?tabName=default)

<sup>328</sup> Calculated based on USDA PSD online database "Grains" 8/10/2017 update

<sup>329</sup> The United Republic of Tanzania, Ministry of Agriculture, Food Security and Cooperatives, "National Rice Development Strategy," 2009. 330 Ibid.

<sup>&</sup>lt;sup>331</sup> Ibid.

crops in Five-Year Development Plan II (FYDP II). Thus there is no possibility of the government in setting aside rice.

## ■General Meetings and SC

#### Venue

By virtue of one of the General Meetings being organized by CARD in Arusha, CARD activities and NRDS were made known to all the stakeholders. Therefore, in Tanzania, the participants in the meeting were at least then well-aware of NRDS.

#### **■**Others

#### Private-sector involvement

The private sector has been involved with the rice value-chain in Tanzania. There are many small- and medium-scale rice millers in Tanzania, and some of them have expanded their businesses through increasing the number of contract farmers and purchasing bigger milling machine. In addition, several multi-national corporations have opened rice farms in Tanzania with their massive investments.

## Challenges

#### **■**Government

## Authority/level of focal point

A few government officials and donor organizations mentioned that the CARD focal point at MALF is burdened with a lot of tasks since he is responsible for all the crops, and can easily put aside the work for the CARD initiative if it is not urgent. The appointment of junior-level staff responsible for rice and CARD activities is desired.

## Authority of the NRDS

In Tanzania, the ASDP—which was established before the launch of CARD—has been the master document in the agriculture sector development for the government and donors. It is difficult for CARD to have a direct influence on project formulation unless the strategy is clearly mentioned in the program, which is not the case with both ASDP Phase 1 and also for upcoming Phase 2.

## Assignment of appropriate unit

Currently, the Department of Crop Development oversees the implementation of the NRDS. In relation to the previous point, in order for the NRDS to be linked to the ASDP, the DPP (which manages ASDP) should be part of the discussions regarding NRDS implementation.

## Continuity of CARD focal point/taskforce/high-ranking officials

In both the MALF and research institutions, commitment to CARD is dependent on individual skills. If an officer is new to his or her current position, they would not be aware of previous CARD activities.

#### Financial resources

Due to financial constraints, it was difficult for the government to convene scheduled meetings where the taskforce could discuss policy and project implementation. The government does not comply with the Maputo and Malabo declarations requiring an allocation of 10% of the national budget to agriculture. Furthermore, the ministry regularly suffers a significant gap between the planned and disbursed budgets as well as delay of disbursement. As a result, there is a lack of funds to cover travel costs and other logistics for meeting participants coming from outside of Dar es Salaam. For this reason, implementation by the government was limited, and the seed strategy has not been finalized.

## Number and capacity of government officials

Depending on the capacity (and motivation) of the CARD focal point, sometimes requests for assistance from the CARD Secretariat were rejected, or the CARD Secretariat was not given the opportunity to discuss these requests with higher-level officials. Compared with other countries, the Tanzanian focal point to CARD was not proactive.

Some donors think that inadequate human resource capacity has led to the inefficient budget allocation/usage of basket funds established under the ASDP to deal with issues in the agricultural sector.

#### ■SC members

#### Communication between the SC member representative and SC local office

For many of the SC members, no information is trickling down to the country office level with regard to discussions at the HQ level concerning CARD. Thus the CARD Secretariat could not receive cooperative support from local offices of SC members, and no significant activities were conducted until 2015.

## ■CARD Secretariat

## Communication

Communication between the government and the CARD Secretariat could have been more frequent. Having no permanent staff in the country affected the visibility of CARD both for the government and the SC local offices.

#### **■**Other

## Awareness of CARD

The activities of CARD are not visible in Tanzania from the perspective of the SC local offices. CARD has not been mentioned in key donor meetings. If CARD desires to be paid more attention, its activities should be shared at existing forums such as the agricultural sector working group.

## Availability of reliable statistics and evaluation of progress

The lack of agricultural statistics is a serious problem in the Tanzanian agricultural sector. Like the other sub-sectors, stakeholders are not able to know which goals are being achieved and which issues are being addressed thorough the projects.

#### Introduction of rice as a new crop

Assistance to rice development has been provided in Tanzania since before the establishment of CARD. Therefore, the government has tended to focus on maintaining existing aid sources, paying less attention to CARD. This may have affected the stance of the CARD focal point.

## Other government policies

One of the difficulties faced by rice farmers in Tanzania is unpredictable export controls. In 2016, government announced that export controls will not be applied anymore. However, it is still possible for the government to control exports through stopping the issuing of permits for exports. According to the government, traders can now acquire permits anytime if they fulfill criteria such as the availability of written trade agreements, the capacity of warehouses, etc. Due to the long-term government controls on exports, traders are still afraid of export bans, and this discourages large investment from them. The government is therefore expected to remove these suspicions through formulating appropriate regulations for their operation.

# 4.13 Group 1: Uganda

## 4.13.1. Context/Background

## **Basic country information**

Republic of Uganda					
Exchange rate (2017) <sup>332</sup>	3,577.16 U	GX = 1USD			
Land <sup>333</sup>	241,038 sq	km			
Population (2016) <sup>334</sup>	38,319,241			The state of the s	
Climate <sup>335</sup>	Tropical		O.	THE STATE OF THE S	
Languages <sup>336</sup>	English			17	
		anda (most widely used of			
	_	ngo languages, preferred for ge publications in the capital			
		ught in schools), other			
	-	languages, Nilo-Saharan			
	languages, Sw	vahili, Arabic			
Ethnic groups (2014 est.) <sup>337</sup>	Baganda 16.5%, Banyankole 9.6%, Basoga 8.8%, Bakiga				
Lumic groups (2014 est.)				Bagisu 4.9%, Acholi 4.4%,	
		Lugbara 3.3%, other 32		bugisti 1.970, Henon 1.170,	
Per capita GDP (2017) 338		642.127 USD per capita			
Per capita GDP Growth rate	, ,		5	%	
Population growth rate (2016	340	3.22 %		%	
Age composition of population	on	0-14 years: 48.26% (m	ale 9,2	223,926/female 9,268,714)	
$(2016 \text{ est.})^{341}$		•		,010,464/female 4,087,350)	
		•		005,264/female 4,997,907)	
		55-64 years: 2.5% (male 460,000/female 496,399)			
			,	ale 337,787/female 431,430)	
Population % between 15-54	•		47.23	%	
Unemployment rate (both sexes; aged			2.4	%	
15+) (2016) <sup>343</sup>			M.II. Hab		
FDI inflow (2015) <sup>344</sup>		1,057	Million USD		
Internet penetration (percenta	•		19.22	%	
individuals using the Internet	2) (2015)343				

<sup>332</sup>Oanda, https://www.oanda.com/lang/ja/currency/converter/
333CIA (Central Intelligence Agency), "The World Factbook"
334Ibid.
335Ibid.
337Ibid.
338 IMF
339 Ibid.
340 CIA (Central Intelligence Agency) "The World Factbook"

<sup>101</sup>d.
340 CIA (Central Intelligence Agency) "The World Factbook"
341 Ibid.
342 Ibid.

<sup>343</sup> ILO STAT (http://bit.ly/2oIwFux)
344 Worldbank World Development Indicators, 27/4/2017 update

<sup>&</sup>lt;sup>345</sup>ITU Country ICT Data (until 2015)

Mobile penetration (mobile-cellular	50.37	%
telephone subscriptions) (2015) <sup>346</sup>		
Consumer Price Index growth	5.34	
$(1960-2016)^{347}$		

## Information on the country's rice sector

## Level of rice demand

The demand for rice is increasing. The country has witnessed the change in the status of rice from being a delicacy to becoming a part of the daily diet. Rice is still new to the country, but people in Uganda consider rice as a staple food. Other staple crops include matoke (plantain), maize, cassava, potato, and sorghum according to the CARD focal point.

## The importance of rice for the economy and the food security

The Ministry of Agriculture, Animal Industry & Fisheries (MAAIF) selected rice as a priority commodity and considers it as an area of investment.<sup>348</sup> This priority was allocated primarily for (a) ensuring food security, (b) enhancing farmers' income, and (c) reducing the burden on foreign exchange as Uganda is a net importer of rice.

## Donors' interest in rice development

Japan has been the main donor in the field of rice, but other donors including the WB, AfDB, Islamic Development Bank, and Korean International Cooperation Agency (KOICA) have shown increasing interest in rice projects.

## Positioning of rice development and NRDS within priority policies

Rice is among the top 12 focus commodities for the government. These 12 commodities are bananas, beans, maize, rice, cassava, tea, coffee, fruits and vegetables, dairy, fish, livestock (meat). 349 Moreover, the focal point feels that the NRDS was instrumental in bringing rice up to least a top 5 commodity among these 12 commodities in terms of the government's interest. The NRDS is aligned with the overarching agricultural strategy and has been largely incorporated into the Agriculture Sector Development Strategy and Investment Plan (2010/11-2014/15), as well as the new Agriculture Sector Strategic Plan (2015/16-2019/20). These documents are equivalent to CAADP Investment Plan, which employs a commodity-based approach. The rice section of the documents reflects the

<sup>346</sup>Ibid.

<sup>&</sup>lt;sup>347</sup>AFDB Socio Economic Database

<sup>348</sup> Government of Uganda, Ministry of Agriculture, Animal Industry and Fisheries, "Uganda National Rice Development Strategy 2008-2018," revised in 2012

<sup>349</sup> The Republic of Uganda, Ministry of Agriculture, Animal Industry and Fisheries, "Agriculture Sector Strategic Plan (2015/16 – 2019/20)," 2016

content of the NRDS concept notes.

#### Authorization status of NRDS

The MAAIF signed the NRDS in 2012, and it became a government document. The NRDS is treated as a master document for rice development planning and intervention in the country. The targets under this document have been referred to in various projects.

## Existence of champions such as high-ranking ministry officials who support NRDS

The former Vice-President of the country was supportive of the NRDS and was one of the key figures who played an important role in the rice sector.

## Government structure for NRDS implementation

The CARD focal point is the Program Officer for the Crop Production Department of MAAIF. A Rice Industries Secretariat headed by the Commissioner of Crop Production has been established. Secretariat members comprise rice desk officers and assistant program officers.

The Secretariat's responsibility is to organize meetings for the a) Rice Steering Committee (twice a year) and the b) Rice Technical Committee (quarterly). The Rice Steering Committee is a multistakeholders committee whose members include the MAAIF, the Ministry of Water and Environment, Ministry of Trade, donor agencies, farmers' organizations, the National Crops Resources Research Institute (NaCRRI) and private sector players. The Technical Committee was created under the Rice Steering Committee for the purpose of hosting specific discussions on topics such as rice seed. Members comprise MAAIF and its agencies and also formed the CARD Taskforce, which consisted of representatives from MAAIF's Planning, Crop, Mechanization, Extension, and Crop Certification and Inspection Departments. The Rice Technical Committee is currently not very active, but the Rice Steering Committee is organized jointly with the Promotion of Rice Development Project (PRiDe) Joint Coordination Committee.

## 4.13.2. Output

## Status of the NRDS process

		Status	Support by CARD
Α	A-1 Formulation and launch  A-2 Gap analysis& prioritization and	Started to develop NRDS in 2008.     Conducted a survey in 2008 and 2009 to collect information for NRDS.     NRDS was officially approved by the ministry in 2012 and became the official government document.  Done     Developed concept notes.	Provided technical assistance through working weeks. This assistance included providing NRDS tools and templates for the required information and sending a CARD consultant from the CARD Secretariat to assist with the write-
NRDS	concept note formulation		up and analysis during working weeks.
S	A-3 Lobbying for funding and project formulation	<ul> <li>Visited donor agencies to advertise conceptores notes, the day after the Rice Stakeholder Meeting.</li> <li>Asked CARD for assistance in gathering information necessary for the World Bank Agricultural Cluster Development Project.</li> </ul>	concept notes to donors.  • Assisted in estimating seed demands, which led to project formulation.
	Implementation	In progress - There are 7 CARD-labeled projects in Uganda The government has a plan to review NRD	Visited MAAIF about once a year as requested.  S.
В	Rice seed strategy	<ul> <li>Developed seed roadmap.</li> <li>Collected information on the needs for rice seeds in the country through the development of roadmap.</li> <li>Developed 6 concept notes.</li> </ul>	Provided technical assistance with the development of seed roadmap and concept notes.
C M	echanization strategy	Not - Started -	-

Figure 34: Status of NRDS Process in Uganda

# List of CARD-labeled projects

These CARD-labelled projects are/were implemented in Uganda according to the CARD Secretariat.

Table 37: List of CARD-labeled projects in Uganda

Name of the Project	Donor	Durati on	Modality	Budget	Area of Intervention (Sub-Sector)	Area of Intervention (Geographic)	Outputs/Activities
Technical	JICA	2008-	Technical	312	Capacity	Eastern regions	(i) Capacities to provide training
Assistance		2011	Cooperation	million	building,	of Uganda	and extension on irrigated rice
Support to				Yen	Irrigation		production techniques to the
Sustainable							smallholders are developed
Irrigated							among the District Agricultural
Agricultural							Officers in the target area, (ii)
Development							Irrigated rice cultivation
Project in							techniques are promoted among
Eastern Uganda							smallholders in the project sites
NERICA Rice	JICA	2008-	Technical	328	Capacity	Whole country	(i) Research and extension
Promotion		2011	cooperation	million	building,		capacity in terms of system and
Project in				Yen	Research,		personnel development and
Uganda					Extension		NaCRRI/ZARDI NERICA (and
							paddy rice) research systems

The Project for Construction of Rice Research and Training Centre	JICA	2009-2011	Grant	651 million Yen	Infrastructure	Namulonge NaCRRI	and staffing are enhanced; (ii) Appropriate NERICA rice cultivation techniques are introduced to farmers and farmer groups, etc., in the project area. (i) Construction of buildings and procurement of machinery necessary for research and training by NaCRRI
Promotion of Rice Development Project (PRiDe)	JICA	2011- 2018	Technical Cooperation	JPY	Research, Extension, Quality Improvement, Marketing	Whole country	(i) Research and development capacity of rice related institutes strengthened, (ii) Extension capacity of rice-related service providers strengthened (iii) Rice quality on the market improved
Policy Action for Sustainable Intensification of Crop Systems (PASIC)	Netherla nds	2013- 2017	Technical Cooperation	5 million USD	Policy, Value chain	Highlands of southwestern Uganda, Kioga Plains in eastern Uganda	(i) Evidence on key constraints and opportunities for intensification of two cropping systems gathered and communicated, (ii) Zonal investment plans are prepared and owned by key stakeholders, (iii) Action initiated for the removal of bottlenecks in national policies relevant to agricultural intensification, (iv) Capacity strengthened of MAAIF and its partners to undertake evidence-based policy action
The Project on Irrigation Scheme Development in Central and Eastern Uganda	ЛСА	2014- 2016	Technical Cooperation for Developmen t Planning	Yen	Capacity building, Irrigation	Central and Eastern regions of Uganda	(i) An irrigation scheme development plan is formulated; (ii) A feasibility study of prioritized sites is conducted and capacity is developed through the study; (iii) Development potential of irrigation is clarified
Partnership For Sustainable Rice Systems Development In Sub-Saharan Africa	FAO, Bolivaria n Republic of Venezuel a	2016- 2017	Grant	5 million USD (9 countries)	Post-harvest Processing, Marketing	Whole country	(i) Promotion of best practices, (ii) Business models along rice value chain, (iii) Exchange of technologies between countries, (iv) Awareness creation on post- harvest handling, (v) In-country evaluation of implementation of NRDS

#### **Intervention areas**

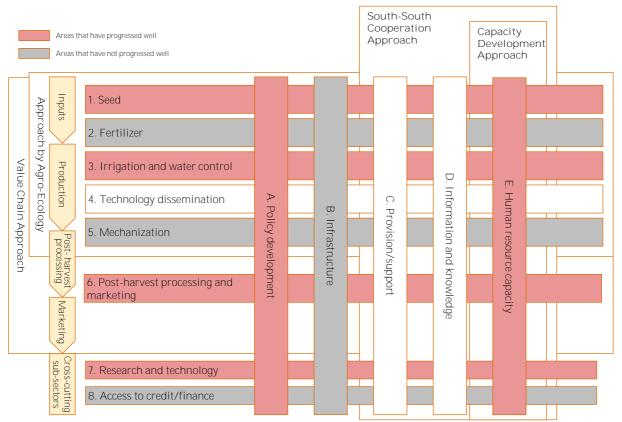


Figure 35: Intervention Areas in Uganda

The focal point believes that there has been some progress in the development of <u>1. Seed</u>, <u>3. Irrigation/water control</u>, and <u>7. Research</u> through the implementation of the CARD-labelled projects. Most of the projects in these areas place emphasis on <u>E. Capacity development</u>. In addition, <u>A. Policies</u> were developed, including NRDS and rice seed strategies as well as <u>6. Post-harvest handling</u> and marketing strategies.

However, there are fewer projects aimed at developing <u>B. Infrastructure</u> or investing in capital-intensive areas such as <u>2. Fertilizer distribution</u>, <u>5. Mechanization</u>, and <u>8. Access to credit</u>. However, for irrigation infrastructure, there have recently been interventions by donors including AfDB and JICA.

Although <u>1. Seed</u> and <u>7. Research</u> are the areas that demonstrated progress, more than a few people mentioned that further intervention is needed to strengthen extension of services in order to create stronger linkages between research and farmers, as well as to allow farmers access to quality inputs.

In addition to the areas shown in the above chart, how to respond to climate change and unreliable weather seems to be of interest to stakeholders as an area for intervention.

#### 4.13.3. **Outcome**

## **Human resource development**

A number of training programs targeting CARD taskforce members have been organized in Japan and third party countries. Such training helped policy makers to acquire knowledge about the rice sector.

## Project formulation and implementation

## Contributions to increase in rice sector projects funded by the government and donors

According to MAAIF, the NRDS has contributed to the channeling of resources. Government development plans use the NRDS to show the need for investment in the rice industry, which has attracted several projects and programs within the government.

The NRDS was also helpful in obtaining funds from donor agencies. The NRDS provided direction to development partners venturing into fund rice-related projects. Some projects are being newly undertaken following the formulation of the NRDS, such as the Promotion of Rice Development Project (PRiDe). However, some donors were already active in the area of rice prior to the launch of CARD, in which case the contribution of CARD cannot be accurately assessed.

## Contributions to efficient, effective, and strategic project formulation

The Rice Steering Committee and the Rice Technical Committee were formed based on the NRDS. At the very least, government officials appreciate the contribution of these committees to giving policy direction to projects to ensure coordination among different government ministries, departments, agencies, donors, and other stakeholders.

## Contribution of the CARD focal point in promoting projects

The CARD focal point provides information on the rice industry, giving confidence to partners for developing and implanting projects. In addition, the CARD focal point is responsible for the two stakeholder committees, which facilitate coordination among donors.

## Contributions to correlative improvements and timing adjustments between governments and donors

The Rice Steering Committee guides general harmonization and consistent approaches between different projects, although specific cases were not mentioned during the evaluation study. With development partners increasingly channeling resources to the rice sector, it has been argued that demarcations should be set to avoid overlaps and contribute further to rice development.

## 4.13.4. Impact

## **Quantitative** impact

Table 38: Production, consumption, and self-sufficiency of rice in Uganda

(1000MT)	2008	2009	2010	2011	2012	2013	2014	2015	2016	2017
Production of rice (paddy) FAO <sup>350</sup>	178	206	218	233	212	214	237	237	247	N/A
Production of rice (paddy) USDA <sup>351</sup>	180	206	218	232	212	214	220	231	231	231
Production of rice (milled) USDA <sup>352</sup>	117	134	142	151	138	139	154	150	150	150
Consumption of rice (milled) USDA <sup>353</sup>	157	179	182	216	188	219	234	230	230	230
Self-sufficiency of rice <sup>354</sup>	74.5%	74.9%	78.0%	69.9%	73.4%	63.5%	65.8%	65.2%	65.2%	65.2%

Table 39: Production targets for rice in the NRDS

(1000 MT)	2008	2018
Irrigated <sup>355</sup>	15	40
Rain-fed upland <sup>356</sup>	59	200
Rain-fed lowland <sup>357</sup>	104	443
Total	178	689

## Qualitative impact

## Application to other crops

NRDS guided the government to take a commodity approach and similar institutional mechanisms were incorporated for commodities such as beans, maize, bananas, and potatoes.

## Collection of baseline data

The process of NRDS formulation helped in the creation of baseline data. Before the NRDS was formulated, statistics for rice were not available. However, there is still an issue surrounding the collection of data. Without reliable and precise data, the government cannot set the realistic goals, and thus the results of the policy development cannot be effectively evaluated based on such goals.

<sup>&</sup>lt;sup>350</sup> FAO STAT database "Crops" (http://www.fao.org/faostat/en/#data/QC) 10/1/2018 update

<sup>351</sup> Calculated based on United States Department of Agriculture (USDA) PSD online database "Grains" 8/10/2017 update

<sup>352</sup> USDA PSD online database "Grains" 8/10/2017 update

<sup>&</sup>lt;sup>354</sup> Calculated based on USDA PSD online database "Grains" 8/10/2017 update

<sup>355</sup> Supra note 348.
356 Ibid.

<sup>&</sup>lt;sup>357</sup> Ibid.

## 4.13.5. Success factors and challenges

#### **Success factors**

## **■**Government

## The importance of rice for the national economy and/or food security

Uganda is a big importer of rice and the government strongly hopes to reduce the burden on rice importation expenditures, which means that the government prioritizes rice over some other crops.

## Continuity of CARD focal point/taskforce/high-ranking officials

The Assistant Program Officer of the Rice Industry Secretariat (CARD focal point) and the Director Crop Resources have been the same person almost since the beginning. Even though the Rice Desk has changed, the Program Officer has contributed largely to the successful handover to the new officer, meaning that the current Rice Desk is aware of most of the previous activities carried out under CARD. This continuity has to a large extent ensured that the NRDS is implemented given the fact that the Rice Desk Officer is always consulted whenever a new rice project is being formulated.

## Number and capacity of government officials

In addition to the fact that there is a continuity, the Ugandan focal point to CARD are generally capable and active, compared with other countries' focal points.

#### Government structure for implementation

The streamlined and strong NRDS implementation structure including the Rice desk, the Rice Steering Committee, and the Technical Committees contributed largely to the successful project formulation and implementation. In fact, this Ugandan model has been adopted in Madagascar and Ghana with some modification

## ■SC members and Partner Organizations

## JICA's support

The capable JICA experts who were dispatched to the Ministry of Agriculture as advisers were strong drivers in the mainstreaming of CARD and NRDS in the government overarching strategy. These advisers also supported the establishment of the NRDS implementation structure.

#### **■**Other

## Introduction of rice as a new crop

People in Uganda traditionally eat matoke (plantain), maize, cassava, sweet potato, and sorghum. Among these crops, rice is relatively new and people did not have particular preferences regarding its taste. Thus it was easier to introduce different varieties of rice in the country.

## Challenges

#### **■**Government

## Financial resources

The MAAIF does not have sufficient funds either for facilitating meetings across the country or for implementing the NRDS. (The Rice Steering Committee is now being organized in coordination with meetings for the JICA PRiDe project, and meeting costs are borne by the project.)

## Number and capacity of government officials

For the effective implementation of NRDS, more staff are necessary.

The Ugandan government's ownership of CARD-related activities is limited, despite their interest in the development of the rice sector. It is rare for the government to initiate a new project. In addition, academic courses about rice are rarely taught at universities, meaning that building the capacity of MAIFF officers is important, and is still a challenge.

## Government structure for implementation

There is an inherent issue of delay in the government's approval process. This is a challenge, especially when development partners request approval for new projects. This is especially common with loan projects.

#### ■CARD Secretariat

#### Provision of personnel

The CARD Consultant visits MAIFF about once a year, during which it is difficult to have substantial discussions, with insufficient time to talk to higher-ranking officials.

## ■SC members and Partner Organizations

#### Roles of SC members

There is no clarity on the roles SC local offices are to play during and after the meetings.

## Commitment

The participation of SC members and other donor agencies in CARD activities were not as regular as envisaged, particularly after the finalization of the NRDS. Information regarding the progress of and updates on CARD at the headquarters level do not seem to have been shared with the country offices.

#### **■**Other

## Distribution of roles among the CARD Secretariat, JICA, and other SC members

CARD is seen more as a JICA initiative, and hence the participation of other donor agencies in the common meetings has been more of a formality for them rather than a strategic action.

## Availability of reliable statistics and evaluation of progress

There is difficulty in assessing the progress and contribution of individual projects related to rice production. The lack of accurate statistics on rice is a major constraint. In addition, the government has no evaluation mechanisms or framework.

## Demarcation of similar initiatives

There are other stakeholder's approaches other than CARD's approach, such as CARI by GIZ and Continental Investment Plan on Rice Self-Sufficiency in Africa (CIPRISSA) by AfDB and Africa Rice. However, MAAIF may become confused because too many frameworks are being used in the same sector. Thus it is one of the challenges to clearly demarcate the functions and role of similar initiatives in the sector in order to avoid repetition and redundancy.

# 4.14 **Group 2: Benin**

## 4.14.1. Context/Background

## **Basic country information**

Republic of Benin

Kepublic of Dellill				
Exchange rate (2017) <sup>358</sup>	601.999 XC	DF=1USD		
Land 359	112,622 sql	ĸm		
Population (2016) <sup>360</sup>	10,741,458			
Climate <sup>361</sup>	Tropical; he semiarid in	ot, humid in the south; the north		
Languages <sup>362</sup>	common v	on and Yoruba (most rernaculars in south), ages (at least six major ch)		
Ethnic Groups (2013t est.)	Fon, Adja, Yoruba, B	ariba,	Fulani, Ottamari, Yoa-Lokpa,	
Per capita GDP (2017) <sup>364</sup>			1.585	USD per capita
Per capita GDP Growth rate	e (2017) <sup>365</sup>		5.4 %	
Population growth rate (20)	16) <sup>366</sup>	2.75 %		
Age composition of popula	tion	0-14 years: 43.04%		
$(2016 \text{ est.})^{367}$		(male2,358,838/female 2,264,204)		
		15-24 years: 20.32%		
		(male 1,110,607/female 1,072,196)		
		25-54 years: 30.24%		
		(male 1,641,547/female 1,606,185)		
		55-64 years: 3.56%		
		(male 165,496/female 217,192)		92)
		65 years and over: 2.84%		
	(male 120,629/female 184,564)			
Population % between 15-54 years <sup>368</sup>		-	50.56	%
Unemployment rate (both (2016) <sup>369</sup>		1	%	
FDI Inflow (2015) 370			229	Million USD

<sup>358</sup> Oanda https://www.oanda.com/lang/ja/currency/converter/ (31st July 2017) 359 CIA (Central Intelligence Agency) "The World Factbook"

<sup>360</sup> Ibid. 361 Ibid.

<sup>&</sup>lt;sup>362</sup> Ibid.

<sup>&</sup>lt;sup>363</sup> Ibid.

<sup>&</sup>lt;sup>364</sup> IMF

<sup>365</sup> Ibid.

<sup>&</sup>lt;sup>366</sup> CIA (Central Intelligence Agency) "The World Factbook"

<sup>&</sup>lt;sup>367</sup> Ibid.

<sup>368</sup> Ibid. 369 ILO STAT (http://bit.ly/2oIwFux)

<sup>&</sup>lt;sup>370</sup> Worldbank World Development Indicators, 27/4/2017 update

Internet penetration (% of Individuals using the Internet) (2015) 371	6.79	%
Mobile penetration (Mobile-cellular telephone subscriptions) (2015) <sup>372</sup>	85.64	%
Consumer Price Index growth (1960-2016) 373	2.38	

## Information on the country's rice sector

#### Level of rice demand

While rice was only consumed during special occasions in the past, it has now become a significant staple food for people in Benin along with maize, cassava and yam. Domestic rice consumption has risen from 215,000MT in 2008 to 588,000MT in 2016 according to USDA.<sup>374</sup> However, it is also true that the main staple crop is still maize.<sup>375</sup>

## The importance of rice for the economy and food security

Rice's importance for the Benin economy can be understood in the context of significant increases in import, which is causing a strain on the country's trade balance and food security. This is as a result of an increase in consumption that is not sufficiently met by the increase in production. Some accounts attribute the cause to exports to Nigeria and even claim that 60% of the rice imported into Benin from Thailand is re-exported to Nigeria.<sup>376</sup> In Benin rice is the only cereal that has not achieved 100% selfsufficiency. 377

## Donors' interest in rice development

Donors that have demonstrated interest in Benin's rice sector include CTB (Belgian government), GIZ, AfricaRice, BMGF, AfDB, FAO and international NGOs such as Center for International Studies and Cooperation (Canadian NGO).

#### Positioning of rice development and NRDS within priority policies

NRDS was positioned as part of the country's agriculture sector strategy, the Plan Stratégique de Relance du Secteur Agricole (PRSR, which has now been revised to: Plan stratégique de développement du secteur agricole (PSDSA) 2017-2025). This umbrella strategy has 13 focus commodities classified into 2 groups, and rice, along with crops like maize and cassava, is placed

<sup>371</sup> ITU Country ICT Data (until 2015)

<sup>&</sup>lt;sup>372</sup> Ibid.

<sup>&</sup>lt;sup>373</sup> AFDB Socio Economic Database <sup>374</sup> USDA PSD online database "Grains" 8/10/2017 update

<sup>(</sup>https://apps.fas.usda.gov/psdonline/app/index.html#/app/downloads?tabName=default)

<sup>&</sup>lt;sup>375</sup> FAO, "GIEWS: Country Brief: Benin", accessed on 10/30/2017 (http://www.fao.org/giews/countrybrief/country.jsp?code=BEN)

<sup>&</sup>lt;sup>376</sup> 24 Heures au Benin "Bénin, N°1 des importateurs de riz thaïlandais", February 2017

<sup>&</sup>lt;sup>377</sup> MAEP, "Plan Stratégique de Développement du Secteur Agricole (PSDSA): Orientations stratégiques 2025. Plan National d'Investissements Agricoles et de Sécurité Alimentaire et Nutritionnelle PNIASAN 2017 - 2021 », May 2017.

within the group which has been identified to have an impact on food security. No priority has been assigned among the crops in this group, but rice is the only commodity with a specific strategy, and that strategy has been developed as a result of CARD support.

Additionally, in the National Development Plan: Government Action Plan 2016-2021 which identified 45 flagship projects for re-launching economic growth and improving living conditions, one of the projects, "Strengthen Conventional Sectors" focuses on rice along with maize and cassava.

## Authorization status of NRDS

The Ministry of Agriculture, Livestock and Fisheries (MAEP) approved the NRDS in 2011 and the rice seed strategy in 2016. These strategies along with the concept notes were shared with different stakeholders of the rice value-chain at a stakeholder meeting and donors who were interviewed were aware of the NRDS. In regard to the rice seed strategy, it has served as input for the rice section in an overall strategy on seeds, which was developed with the support of FAO.

## Existence of champions such as high-ranking ministry officials who support NRDS

Although rice is not the principal crop for Benin, high-level officials such as the Minister and the General Secretary of MAEP have shown interest in, and welcome CARD support. Additionally, one of the taskforce members is an advisor in the Cabinet and has the capacity to exercise her influence.

## Government structure for NRDS implementation

A division head at the Information System Management Department at the Directorate of Programming and Planning at MAEP serves as the CARD focal point and is supported by the taskforce.

There is no structured implementation framework for the implementation of NRDS and rice seed strategy except for the taskforce, which is an ad-hoc structure. The taskforce has no fixed meeting frequency; rather, they meet based on the CARD-supported activities to be managed, as and when required. Each member of the taskforce has a role defined based on his/her expertise.

## 4.14.2. **Output**

## Status of the NRDS process

		Status	Support by CARD
Α	A-1 Formulation and launch  A-2 Gap analysis&	<ul> <li>The NRDS was developed and approved by MAEP in 2011, and validated by stakeholders.</li> <li>NRDS evaluation is underway, supported by FAO, in preparation for revised NRDS development.</li> </ul>	Provided technical assistance such as provision of tools, including the NRDS template and SIEM matrix, and other required information. The CARD Consultant provided advice, discussion facilitation, and
Z	prioritization and concept note formulation	Done • Developed 5 concept notes.	monitoring support both remotely and during on-site "Working Weeks".
NRDS	A-3 Lobbying for funding and project formulation	• The taskforce, sometimes together with CARD consultant, visited several donors to present the strategy and concept notes.	Assisted in developing communication plan, accompanied them and provided advice before/after meetings with donors.
	A-4 Implementation	<ul> <li>There are 7 CARD labeled projects in Benin.</li> <li>Donors have not necessarily financed the whole concept note but parts of it.</li> </ul>	Oversee implementation through visiting CARD Consultant.
В	Rice seed strategy	The development of rice seed strategy started in 2015 and it was approved by MAEP in 2016     8 concept notes were developed, which were merged into 1 project document at the request of the taskforce.	Provided technical assistance and venue for focused discussion in developing rice seed strategy and concept notes.
C	lechanization strategy	Not Started -	

Figure 368: Status of NRDS Process in Benin

## List of CARD-labeled projects

These CARD-labeled projects are/were implemented in Benin, according to the CARD Secretariat.

Table 40: List of CARD-labeled projects in Benin

Name of the Project	Donor	Duratio n	Modalit y	Budget	Area of Intervention (Sub-Sector)	Area of Interventio n (Geographi c)	Outputs/Activities
Food Security	West	2007 -	Loan	28.2	Agricultural	Kandi,	Capacity building of grassroots
through	African	2017		Billion	intensification,		organizations; development of
Agricultural	Developm			FCFA	Capacity building	Djougou,	1,095.37 ha of lowland rice and 42
Intensification	ent Bank				of farmer	Tchaourou,	ha of small irrigated areas;
Project (PSAIA)	(BOAD)				organizations,	Glazoué,	establishment of field-schools for
					Irrigation	Lalo, Tori-	the dissemination of diversification
					infrastructure,	Bossito et	activities; rehabilitation of 87,244
					Access to Market	Dangbo	km of rural feeder roads
					(rural roads).		
Agricultural	WB,	2012 -		61.4	Improved	Whole	(i) Adoption of improved
Productivity and	Global	2017	Grant	Millions	technology	country	technologies and restoration of
Diversification	Food			USD	dissemination,		productivity. (ii) Development and
Project	Crisis				Irrigation		rehabilitation of irrigation and
	Response				infrastructure,		market infrastructures. (iii) The

Projet de Productivité Agricole en Afrique de l'Ouest (PPAAO- Benin/ProCAD)	Program (GFRP)	2012 - 2019	Loan	USD addition al	Quality improvement, Marketing, Access to credit Seeds, Dissemination of improved technologies (including agricultural equipment), agricultural research (rice, maize, cashew nuts)	Whole country	Value Chain Coordination and Agricultural Financing. (iv) Sector Program Coordination and Project Management.  Implementation of 30 research projects; research and dissemination of quality seeds; dissemination of improved technologies (grading tillers, rice steamers, etc.); implementation of an efficient competitive fund; platform organization and capacity building of actors (researchers, seed users and appropriate technologies)
Project to Support the Structuring of the Rice Sector in Benin (PASFiR-Benin)	West African Economic and Monetary Union (UEMOA)	2015 - 2017	Grant	0.3 Billion FCFA	Structuring of rice producers	Whole country	Organization of rice producers from the grassroots-level to the national level.
Partnership for Sustainable Rice Systems Development in Sub-Saharan Africa (Benin)	Venezuela	2016 - 2018	Grant	0.42 Million USD	Research, Post- harvest Processing, Productivity Improvement (seeds, mechanization, etc.)	Whole country (in 10 countries)	Rice research: production, harvest, post-harvest, marketing
Support Program for the Development of Agricultural Subsectors (PROFI)	Belgian Developm ent Agency (CTB)	2016 - 2019	Grant	11.25 Billion FCFA	Irrigation infrastructure, Mechanization, Extension, Access to Credit	Whole country	Lowland development
Support for Livestock Production and Resilience in Alibori, Borgou and the Hills (PAPVIRE- ABC)	AfDB, Global Agricultur e & Food Security Program (GAFSP)	2016 - 2021	Grant	24 Million USD	Irrigation infrastructure, Post-harvest (storage, threshing, packaging etc.), Access to Market sheds, rural roads)	Alibori, Borgou and the Hills	Rehabilitation of dams, development +G4+B2:I9+B3:I9

#### **Intervention areas**

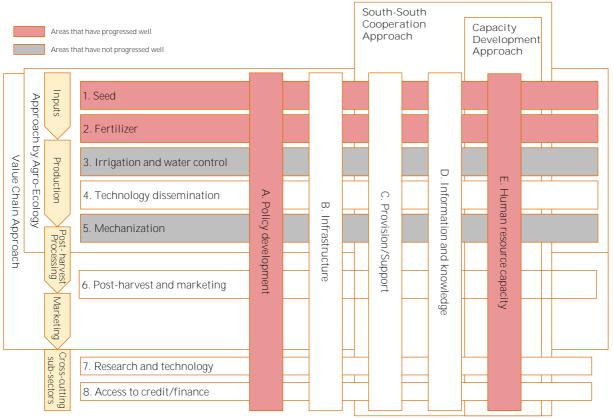


Figure 37: Intervention Areas in Benin

The taskforce remarked on the progress in <u>1. Seed</u> sub-sector as the production and use of certified seeds have improved. According to them, in 2014 Benin produced a total of 5,219 tons of certified seeds against the requirement of 2,800 tons. Further, farmers started to use more <u>2. Fertilizers</u>, when earlier sufficient quantities of fertilizers were not used. In terms of intervention areas, progress in <u>A. policy development</u> can be observed with the development of the NRDS and rice seed strategy. In CARD's framework, <u>E. Human resource capacity</u> was enhanced through policy development support and training for policy makers.

On the other hand, they noted the limited progress in the <u>3. Irrigation and water control</u> and <u>5. Mechanization</u>, mainly on cultivation side.

#### 4.14.3. **Outcome**

## **Human resource development**

For policy makers, trainings targeting taskforce members have been organized in Japan and third party countries. Policy makers mentioned that the technical advice and experience and information sharing at these training sessions have contributed to better developing their own strategies. Further, the participants shared their learning with the taskforce members on an informal basis and wrote feedback reports in order to ensure that knowledge is shared to those concerned.

## Project formulation and implementation

## Contributions to increase in rice sector projects funded by the government and donors

According to the taskforce, the overall agriculture budget increase has been observed. However, the increased outlay for rice cannot be deduced from this. According to the CARD taskforce, increased interest of donors in the rice sector has also been observed with about 80% of donors currently working in the sector, although it is difficult to assert that this is exclusively linked to CARD support.

## Contributions to efficient, effective, and strategic project formulation

The taskforce has remarked that the strategies developed under the CARD initiative has contributed to better planning of projects and that they have served as the reference point for projects that cover the rice sector. Most of the recent projects in the rice sector refer to the NRDS or rice seed strategy in their project documents.

## Contribution of the CARD focal point to the promotion of projects

In Benin, the taskforce has been the main driver of project promotion, partly due to the CARD focal point being ill. The taskforce was supported by the CARD Consultant to present the strategy and concepts notes to donors through individual office visits. The taskforce mentioned that they tried to replicate the CARD approach for fund matching at least for the rice seed strategy, but were not successful in project formulation.

Contributions to correlative improvements and timing adjustments between governments and donors

No examples were mentioned, and although there is a structure for the coordination for the entire agriculture sector, there is no such structure tasked specifically for the rice sector.

## 4.14.4. Impact

## **Quantitative** impact

Table 41: Production, consumption, and self-sufficiency of rice in Benin

(1000MT)	2008	2009	2010	2011	2012	2013	2014	2015	2016	2017
Production of rice (paddy) FAO <sup>378</sup>	109	151	125	220	217	363	234	204	281	N/A
Production of rice (paddy) USDA <sup>379</sup>	109	113	125	220	219	206	234	220	216	236
Production of rice (milled) USDA <sup>380</sup>	70	72	80	141	140	132	150	131	138	151
Consumption of rice (milled) USDA <sup>381</sup>	215	232	265	391	490	482	500	556	588	626
Self-sufficiency of rice <sup>382</sup>	32.6%	31.0%	30.2%	36.1%	28.6%	27.4%	30.0%	23.6%	23.5%	24.1%

Table 42: Production targets of rice in NRDS

(1000MT)	2008	2018
Irrigation fed 383	14	90
Rain fed highland <sup>384</sup>	21	310
Rain fed lowland <sup>385</sup>	75	300
Total	110	700

## Qualitative impact

## Sensitization of government and stakeholders to rice development

Some stakeholders mentioned that although CARD was not the sole reason, it was part of the effort to sensitize the government on the importance of rice development and to position it as one of the priorities for the country.

## Application to other crops/sectors

CARD's support for developing the rice sector strategy sensitized the government on the need of formulating a strategy for each important commodity. They have started the work on cashew nuts, for which a strategy was developed in 2016.

<sup>385</sup> Ibid.

<sup>&</sup>lt;sup>378</sup> FAO STAT database "Crops" (http://www.fao.org/faostat/en/#data/QC) 10/1/2018 update

<sup>&</sup>lt;sup>379</sup> Calculated based on United States Department of Agriculture (USDA) PSD online database "Grains" 8/10/2017 update

<sup>&</sup>lt;sup>380</sup> USDA PSD online database "Grains" 8/10/2017 update

<sup>&</sup>lt;sup>382</sup> Calculated based on USDA PSD online database "Grains" 8/10/2017 update

<sup>383</sup> Supra note 377.
384 Ibid.

Also, based on its experience of developing a rice seed strategy, Benin used the same methodology to develop an aqua seed strategy in 2016.

## 4.14.5. Success factors and challenges

#### **Success factors**

#### **■**Government

## Ownership and support from high-level government officials

High-level officials welcome CARD support, and the CARD Consultant has access to the Minister and Secretary-General of MAEP. Also, one of the members of the taskforce is an advisor in the Cabinet. This has enabled the full recognition and alignment of the NRDS and the rice seed strategy with their umbrella strategies.

## ■SC members and Partner Organizations

## Role of SC members

The presence of AfricaRice's headquarters in Benin (2004- 2015) during the political crisis in Cote d'Ivoire played a large role in the promotion of rice development in Benin. MAEP was sensitized on the topic of rice during this period, and rice is now considered as one of the priorities for the Ministry, thereby creating a favorable ground to embrace CARD support.

#### **■**Others

## Adaptation to local context

In regard to the rice seed concept notes, the Benin government has requested CARD to help them develop a project document that incorporates all the 8 concept notes. This was done in consideration of the limited number of donors present in the country and the perceived difficulty for focus and effective management of multiple independent projects.

## Challenges

#### **■**Government

## The importance of rice for the national economy and/or food security

According to one of the stakeholders, although rice was identified as one of the 13 promising crops as part of the agriculture diversification strategy, it is considered only as one among the crops, as cotton is still the main agricultural product in Benin which receives heavy government support. This perceived lack of prioritization of domestic rice may be attributed to Benin's 100% self-sufficiency in cereals and the large population that rely on the rice import business as opposed to rice production.

## Number and capacity of government officials

Several interviewees mentioned about the limited technical capacity of some of the taskforce members in drafting the strategies and concept notes. Also, that the taskforce is not well-equipped to deal with fund mobilization.

## Incentives for rice development promotion

There is a lack of financial and non-financial incentives for taskforce members to promote CARD-supported strategies, leading to a lack of accountability. For example, many of the taskforce members are not working in the capital, but a transportation budget is not allocated to them to attend meetings at the capital. Further, no specific budget is allocated to the taskforce to allow them to carry out activities such as reaching out and engaging with donors. One of the taskforce members stated that since last year, the only activity that has been implemented is the ongoing evaluation of the NRDS through an FAO project.

## Authority/level of CARD focal point

Currently, a division head is appointed as the CARD focal point. However, in order to exercise more influence and induce action, the appointment of higher-level staff may be more appropriate.

## Government structure for implementation

There is no structured framework for the implementation of CARD-supported strategies. The taskforce is an ad-hoc structure, and there is no specific unit in charge of rice promotion at the MAEP, and hence there is no dedicated staff or budget for strategy implementation.

## Action plan for NRDS implementation

One of the stakeholders mentioned that there was insufficient clarification on what to do with the strategy. Despite the fact that detailed plans would be necessary for strategy implementation, they were not created.

## Other government policies

Rice farmers have been asking the government for price assurance as well as policies for the protection of local rice (i.e. imposing tariffs on imported rice). However, there was no policy response from the government. While the direct causal relationship cannot be determined, one of the stakeholders mentioned that this could be one of the reasons for the insufficient uptake of the strategies, especially by non-state actors.

#### ■CARD Secretariat

#### Communication

One of the stakeholders mentioned the lack of regular information sharing by the CARD Secretariat. Also, even if one tried to access information, CARD's website was not updated enough for that endeavor, and lacked the dynamism to sustain attention on itself.

## ■SC members and Partner Organizations

## Awareness of CARD

There is lack of knowledge regarding CARD among some of the SC local offices as CARD's followup was mainly at a high-level. CARD/NRDS has not been touched upon in discussions in agriculture sector donor coordination meetings, according to several respondents.

## Communication between the SC member representative and SC local office

The communication gap between the headquarter-level SC members and the SC local office was observed. Several stakeholders mentioned that usually, information regarding initiatives operating at global and regional level is shared from the HQ but this was not the case for CARD.

## Success stories from rice projects

One of the stakeholders mentioned that the lack of success stories from prior or existing rice projects might have contributed to the lack of momentum for rice production promotion. For example, according to that stakeholder, the Belgian government had supported a rice promotion project and transferred technology for rice production and parboiling, but the project ended without many notable achievements.

## Donor presence and office functions

Limited donor presence in the country also affected the take-up of projects for implementation. For example, JICA does not have a country office but only a field office, AfDB has no staff for agriculture stationed in Benin, and the WB office is mainly for information collection.

#### **■**Other

## Availability of reliable statistics and evaluation of progress

The unavailability of reliable data can hinder project formulation and the showcasing of achievements.

# 4.15 **Group 2: Burkina Faso**

## 4.15.1. Context/background

## **Basic Information of the country**

Burkina Faso					
Exchange rate (2017) <sup>386</sup>	601.999 XC	DF=1USD			
Land 387	274,200 sqkm				
Population (2016) 388	19,512,533				
Climate <sup>389</sup>	Tropical; w	varm, dry winters; hot,	O.		
	wet summe	rs			
Languages <sup>390</sup>	French, nat	tive African languages			
	belonging	to Sudanic family		The last of the la	
	spoken by 9	90% of the population			
Ethnic Groups (2014 est.) 39	1	Mossi, Fulani, Gurma, Bobo, Gurunsi, Senufo, Bissa, Lob		Gurunsi, Senufo, Bissa, Lobi,	
		Dagara, Tuareg/Bella,	Dioula	ı	
Per capita GDP (2017) 392		647.384 USD per capita			
Per capita GDP Growth rate	(2017) 393		6.1	%	
Population growth rate (2016	) 394		3.01	%	
Age composition of population	on	0-14 years: 45.04%			
$(2016 \text{ est.})^{395}$		(male 4,402,311/female 4,386,518)			
		15-24 years: 20.08%			
		(male 1,966,644/female 1,951,722)			
		25-54 years: 29.28%			
			(male 2,898,407/female 2,813,923)		
		55-64 years: 3.16%			
		(male 267,763/female 3		(3)	
		65 years and over: 2.44%			
20.5		(male 178,127/female 297,685)			
*	Population % between 15-54 years <sup>396</sup>		49.36 %		
Unemployment rate (both sex, age15+)			2.9	%	

<sup>386</sup> Oanda https://www.oanda.com/lang/ja/currency/converter/ (31st July 2017)
387 CIA (Central Intelligence Agency) "The World Factbook"
388 Ibid.
389 Ibid.
390 Ibid.
391 Ibid.
392 IME

(2016)397

<sup>&</sup>lt;sup>392</sup> IMF <sup>393</sup> Ibid.

<sup>&</sup>lt;sup>394</sup> CIA (Central Intelligence Agency) "The World Factbook"

<sup>395</sup> Ibid. 396 Ibid. 397 ILO STAT (http://bit.ly/2oIwFux)

FDI Inflow (2015) 398	167	Million USD
Internet penetration (% of Individuals using the Internet) (2015) 399	11.39	%
Mobile penetration (Mobile-cellular telephone subscriptions) (2015) <sup>400</sup>	80.64	%
Consumer Price Index growth (1960-2016) 401	1.92	

## Information on the country's rice sector

## Level of rice demand

National demand for milled rice is constantly rising thanks to population growth and an increase in per capita rice consumption. While more urban residents are eating rice at least once a day, many rural residents still consume Tô, a type of local porridge made of sorghum, millet, or other non-rice starchy food ingredients. 403

## The importance of rice for the economy and food security

Rice is the fourth most produced cereals in Burkina Faso, both in cultivation area and production volume after sorghum, millet and maize. Despite not occupying the top spot for production and consumption of staples, rice is considered by the Burkina Faso government to be very important to the country. As a reflection of this importance, the government has undertaken efforts to encourage its citizens to buy local rice rather than imports. Nonetheless, the government's involvement in rice development in Burkina Faso is not as high as other West African countries such as Senegal and Mali.

Despite strong potential, particularly when land improvement is implemented, national rice production remains poor, covering just 47% of the country's rice needs, the remainder provided by imports at the expense of major currency outflows. As a result, this trade imbalance of rice not only affects national food security, it deprives the government of potential revenue that could be spent on national development and poverty eradication. Accordingly, increasing national rice production is a strategic issue for the government.

<sup>401</sup> AFDB Socio Economic Database

<sup>405</sup> Supra note 402, pg. 3.

<sup>&</sup>lt;sup>398</sup> Worldbank World Development Indicators, 27/4/2017 update

<sup>&</sup>lt;sup>399</sup> ITU Country ICT Data (until 2015)

<sup>400</sup> Ibid.

<sup>&</sup>lt;sup>402</sup> National Rice Development Strategy – Burkina Faso, October 2011.

<sup>403</sup> Minutes of the meeting with CARD Consultant, October 13, 2017.

<sup>404</sup> Ibid.

<sup>&</sup>lt;sup>406</sup> DPSAA/DGPER/MAH, 2010.

## Donors' interest in rice development

Apart from CARD-labelled projects, other donors such as WB, IFAD, ECOWAS, the government of Taiwan, and Germany have been funding rice development projects in Burkina Faso. On top of that, the US government's Millennium Challenge Corporation has funded irrigation development projects in the country.

## Positioning of rice development and NRDS within priority policies

Burkina Faso's NRDS fits perfectly with the country's National Program for the Rural Sector (PNSR). The second phase of PNSR was approved in November 2017, which is the rural section of the National Plan for Economic and Social Development (PNDES), and envisages making rice growing one of the key levers to achieving food security. Also, development initiatives aimed at growing and intensifying farming production under the NRDS are fully in line with the national objectives in regard to poverty eradication as well as sub-regional and continental policies including CAADP.

## Authorization status of NRDS

The NRDS in Burkina Faso has been approved by the ministry and became an official document.<sup>407</sup> It used a methodology in common with other member countries, namely technical backstopping during working weeks and a validation process with involvement of stakeholders.

## Existence of champions such as high-ranking ministry officials who support NRDS

The Burkina Faso government has been fully committed to implementing NRDS policies and strategy, and it has demonstrated its support at all meetings in regard to NRDS and other activities such as strengthening the capacity of stakeholders. Among the policies and actions the government through its champions have been promoting are as below.

- Seed farm and laboratory equipment
- Support for research and varietal selection of rice
- Financing of rice production
- Support for producer access to improved seeds
- Development of seed production areas
- Support to the seed producer organization
- Establishment of the National Seed Service and Committee<sup>408</sup>

#### Government structure for NRDS implementation

\_

<sup>&</sup>lt;sup>407</sup> Questionnaire for the Country Focal Point, Sept 7, 2017.

<sup>&</sup>lt;sup>408</sup> Questionnaire for Country Focal Point (Institut de l'Environnement et de Recherches Agricoles (INERA)).

CARD focal point for Burkina Faso is the Secretary-General of the Ministry of Agriculture..

The implementing body is the NRDS coordination unit which is led by a focal point who reports to the steering unit. The focal point oversees the consistency of priorities and directions at both the regional and national levels. He is assisted by a multi-disciplinary task force with proven expertise in rice growing, development, monitoring and evaluation and rural sociology. The deputy chair of the task force is an officer from the Department of Irrigation. At the local level, the institutional structure of the NRDS is built on a strong and dynamic partnership between the coordination unit and the devolved and decentralized technical services of NGOs active in the rural development sector. The close collaboration between the NRDS coordination unit and the traditional chiefs, elected representatives and primary stakeholders further strengthens the aforesaid partnership.

The Burkina Faso government has a different focal point for mechanization. Also, IFAD and FAO have been interested in being members of the taskforce for mechanization.

# 4.15.2. Output Status of the NRDS process

			Status	Support by CARD
Α	A-1 Formulation and launch	Done •	The NRDS was developed and approved by the Ministry of Agriculture in 2011.	<ul> <li>Provided technical support including: provision of diagnostic tools, support for the collection of basic information and formulation of a strategy document.</li> <li>Developed methodological tools.</li> </ul>
NRDS	A-2 Gap analysis& prioritization and concept note formulation	Done •	5 concepts notes were developed, and all concept notes were used for fund matching.	Organization of validation workshop.
?DS	A-3 Lobbying for funding and project formulation	In progress	<ul> <li>As a result, 6-7 projects were formulated.</li> <li>All funding requests regarding rice are referred to the NRDS which is the reference document for all rice-related matters in Burkina Faso.</li> </ul>	<ul> <li>Support task force visiting donors (Once per year).</li> </ul>
	Implementation	In progress	There are 9 CARD labeled projects in Burkina Faso.	<ul> <li>Monitor results through the identification of CARD-labeled projects continuously.</li> </ul>
В	Rice seed strategy	In progress •	The seed strategy was developed There are 3-4 concept notes.	<ul> <li>Provided technical assistance with the elaboration of the seed strategy document and the development of concept notes.</li> <li>Monitoring continuously, training through video conference and workshop.</li> </ul>
C	lechanization strategy	In progress	The mechanization strategy was drafted and are being finalized. They will develop concept notes.	<ul> <li>Organized working weeks, technical training and experience sharing workshop in Japan and Kenya.</li> <li>Developed tools analysis on rentability.</li> </ul>

Figure 38: Status of NRDS Process in Burkina Faso

### List of CARD-labeled projects

These CARD-labeled projects are/were implemented in Burkina Faso according to the CARD Secretariat.

Table 43: List of CARD-labeled projects in Burkina Faso

					Area of	Area of	
Name of the Project	Donor	Durati on	Modalit y	Budget	Intervention (Sub-Sector)	Intervention (Geographic)	Outputs/Activities
Project for Dissemination of Improved Seeds in Burkina Faso	ЛСА	2008- 2012	Technic al Coopera tion	334 million JPY	Seed	8 Provinces (Oubritenga( Model Provice), Houet,Soum, Boulgou,Com oe, Tapoa, Passore, Seno)	(i) Production system of improved variety seeds is developed. (ii) Quality control and inspection techniques of improved variety seeds are strengthened. (iii) Effective method for the extension of improved variety seeds is established.
Participatory Natural Resource Management and Rural Development Project in the North, Centre-North and East Regions (NEER- TAMBA PROJECT)	IFAD	2012- 2020	Grant, Loan	110.2 million USD	Water control	Northern, Northern- central, and East region	(i) Strengthening resilience to climate change at the household, farm and village levels through sustainable land development (ii)Intensifying small-scale farmers' production capacity through the dissemination of best practices and the promotion of financing and innovation (iii)Ensuring that poor rural women and men act as full partners in development activities in order to achieve long-term economic independence.
Mainstreaming Food Loss Reduction Initiatives for Smallholders in Food Deficit Areas	FAO	2013- 2017	Grant	222 844 USD	Food security	Boucle du Mouhoun Cascades, Hauts Bassins, Western central, Northern central, North, Sahel and East	, ,
Strengthening Agricultural Water Efficiency and Productivity on the African and Global level	FAO	2014- 2017	Grant	180 000 USD	Food security	Whole country	(i)Enhanced capacity for improved water productivity in small scale agriculture (ii) Enhanced capacity for increased water use efficiency in small scale irrigation (iii). Enhanced water harvesting capacity (iv)Outreach materials (v)National water audits prepared
Strengthening Capacities and Sharing Experiences for the Sustainable Development of the Rice Value Chain in Africa Through South-South Cooperation (GCP/RAF/497/ROK)	Korea	2015- 2017	Grant	119 627 USD	Food security	Whole country	Achieve efficient and more productive rice systems to increase smallholder food security through the promotion of partnerships, capacity building and the purchase of kits and small agricultural machinery
Project of Study for Formulation of National Development Program of Bas-Fonds	JICA	2017- 2019	Study	220milli on JPY	Water control	Whole country	(i) Priority areas for development of bas-fonds are identified (ii) The efficient water use for improvement for rice and vegetable farming is

Hydro agricultural	Gover	2017-	Grant	402	Water control	Whole country	examined (iii) A technical guideline for development of bas-fonds is elaborated (iv) A manual for efficient use of bas-fonds is elaborated (v) A development program for bas-fonds is elaborated
Development Projects (Total Control and Lowlands)	nment of Burkin	2020		billion FCFA			
	a Faso						
Rainfed Rice Project, Phase 4 (PRP IV)	Taiwa n	2017- 2020	Grant	11 176 631 200 Taiwan dollar	Water control, Mechanization		
Project on Establishment of the Model for Fertilizing Cultivation Promotion Using Burkina Faso Phosphate Rock	ЛСА	2017-2022	PS PS	400 million JPY	Productivity Improvement	Northern, Central, and East region	(i) Effective methods for solubilization of domestically produced phosphate rocks is specified. (ii) Fertilizer effect of primarily on sorghum and rice cultivation is examined, and particularly on sorghum, the generic cultivation method for sorghum productivity improvements is proposed. (iii) Effective method of phosphate rocks' direct use is proposed by the agricultural interests. (iv) Method of comprehensive effective usage for phosphate rocks' sustainable agricultural production is proposed.

#### **Intervention areas**

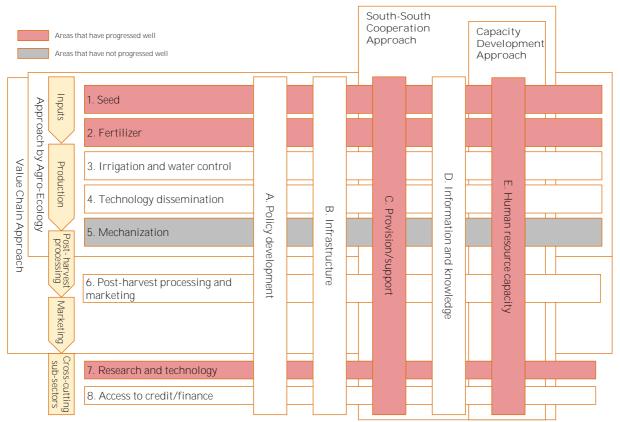


Figure 39: Intervention Areas in Burkina Faso

In the first phase of CARD, the government stated that they were focusing primarily on expanding rice cultivation areas. The increased land areas for rice production has led to production growth as well as improvement in <u>1. Seed. 2. Fertilizer</u> and <u>C. Provision/support</u> have also contributed to the growth. As a result of major rice development projects including the Rain-fed Rice Project (PRP), improved seeds have been subsidized by the government, and more than 600 tons of urea and NPK (Nitrogen, Phosphorus and Potassium) fertilizers have been made available to producers.

Progress has also been satisfactory in <u>7. Research and technology</u>, and <u>E. Human resource capacity</u>. This is because of research on new varieties and dissemination of research outputs; the capacity of stakeholders have also been strengthened.

The CARD focal point thinks that now they need to work on rice processing as not just production but technical capacity for rice processing is still low. Also <u>5. Mechanization</u>, is the area with weak progress despite major efforts made by the Burkina Faso government. This is because little funding has been given to this component, while higher priorities have been placed on input and production of

the value chain. This lack of funding has also affected the research and development of mechanization in Burkina Faso.

### 4.15.3. **Outcome**

### **Human resource development**

Through the CARD initiative, the capacity of the different stakeholders such as researchers, producers and policy decision-makers have been strengthened. Further, there has been consistent capacity building by the Japanese as well as Thai governments for the stakeholders. For example, some of the stakeholders participated in the training for decision-makers and trainers in Thailand in 2017 titled "Environmental-Friendly Rice Production for CARD Countries: Cultural Practices, Technology and Management for Subsistence Rice Production".

### Project formulation and implementation

### Contributions to increase in rice sector projects funded by the government and donors

Through the NRDS and the country sectoral strategies, the Burkina Faso government was enabled to draw up several projects for donors to achieve rice self-sufficiency in the country.

### Contributions to efficient, effective, and strategic project formulation

Some government officials mentioned that the NRDS is a very strategic document that serves as a basis for all interventions in the field of rice cultivation in Burkina Faso, and it is strongly supported by stakeholders.

### Contribution of the CARD focal point in promoting projects

The CARD focal point has promoted the development of rice cultivation, as he was responsible for the planning of all the "Working Weeks". Through his work, he has enhanced the reputation of CARD and the NRDS. That said, CARD focal points are not financially autonomous, and therefore they have not been able to fully execute their role.

### Contributions to correlative improvements and timing adjustments between governments and donors

Based on the concept notes, several projects which follow the sector-based approach that integrates the value chains within each sector have been implemented. However, the government officials think that the NRDS and sector strategies did not necessarily help in harmonizing rice-related projects, due to the inadequate coordination between the stakeholders involved in promoting rice seeds.

### 4.15.4. Impact

### **Quantitative impact**

Table 44: Production, consumption, and self-sufficiency of rice in Burkina Faso

(1000MT)	2008	2009	2010	2011	2012	2013	2014	2015	2016	2017
Production of rice (paddy) FAO <sup>409</sup>	195	214	271	241	319	305	348	325	340	N/A
Production of rice (paddy) USDA <sup>410</sup>	195	214	274	242	323	308	348	362	385	375
Production of rice (milled) USDA <sup>411</sup>	127	139	178	157	210	200	226	211	250	244
Consumption of rice (milled) USDA <sup>412</sup>	297	359	420	415	470	520	570	575	600	610
Self-sufficiency of rice <sup>413</sup>	42.8%	38.7%	42.4%	37.8%	44.7%	38.5%	39.6%	36.7%	41.7%	40.0%

Table 45: Production targets of rice in NRDS

(1000MT)	2008	2018
Irrigation fed 414	69	137
Rain fed highland <sup>415</sup>	13	155
Rain fed lowland <sup>416</sup>	118	440
Total	200	732

### 4.15.5. Success factors and challenges

### **Success factors**

### **■**Government

### Other government policies

The national government has been subsidizing rice cultivation inputs, namely fertilizer. 417

### ■SC Members and Partner Organizations

### Donors' interest

Large donors from the People's Republic of China and Taiwan have been investing in rice-related projects in Burkina Faso. Further, irrigation areas in Burkina Faso have been developed due to large

 $<sup>^{409}</sup>$  FAO STAT database "Crops" (http://www.fao.org/faostat/en/#data/QC) 10/1/2018 update

<sup>&</sup>lt;sup>410</sup> Calculated based on United States Department of Agriculture (USDA) PSD online database "Grains" 8/10/2017 update

<sup>411</sup> USDA PSD online database "Grains" 8/10/2017 update

<sup>(</sup>https://apps.fas.usda.gov/psdonline/app/index.html#/app/downloads?tabName=default)

412 Ibid.

413 Calculated based on USDA PSD online database "Grains" 8/10/2017 update

<sup>414</sup> Supra at note 402.

<sup>415</sup> Ibid.
416 Ibid.

institutional donors such as the US government's Millennium Challenge Corporation.

### ■CARD Secretariat

### Provision of personnel

The CARD secretariat has been very active in planning and implementing member country activities. The presence of its consultant every working week has been a catalyst for the success of CARD's activities at all levels in Burkina Faso.

### Challenges

#### **■**Government

### Financial resources

The lack of financial resources remains a big challenge when implementing the activities. The role of CARD focal point was not fully streamlined for greater efficiency due to the lack of financial resources.

#### **■**Other

### Awareness of CARD

There is a lack of information or awareness not only of partners or donors who can finance NRDS activities, but also on all rice sector related projects in the country in general. There is therefore a need to leverage on all rice-related projects as well as potential donors in Burkina Faso.

### 4.16 Group 2: Cote d'Ivoire

### 4.16.1. Context/background

### **Basic country information**

Republic of Côte d'Ivoire				An (COLO)		
Exchange rate (2017) <sup>418</sup>	601.999 XC	DF=1USD				
Land 419	322,463 sql	ĸm				
Population (2016) 420	23,740,424					
Climate <sup>421</sup>	Tropical ald	ong coast,				
		far north; three	, O			
	seasons - w	arm and dry		- Sylvania Sylvania		
		to March), hot and dry				
	`	May), hot and wet				
	(June to Oc	• / :				
Languages <sup>422</sup>	`	native dialects of				
		la is the most widely				
	spoken	,		0		
Ethnic Groups (2011-12 est.)	•	Akan, Voltaique or Gur, Northern Mande, Krou, Sout				
Etimie Groups (2011-12 est.)		Mande, other (Europea				
Per capita GDP (2017) 424			4.281	USD per capita		
Per capita GDP Growth rate	$(2017)^{425}$	6.9 %				
Population growth rate (2016)		7.7		9/0		
Age composition of population		0-14 years: 37.45%				
$(2016 \text{ est.})^{427}$	OII	(male 4,483,215/female 4,407,595)				
(2010 est.)		15-24 years: 20.93%				
		(male 2,504,188/female 2,463,970)				
		25-54 years: 34.05%				
		(male 4,133,975/female	e 3,950	0,734)		
		55-64 years: 4.15%				
		(male 493,722/female 4		50)		
		65 years and over: 3.42				
		(male 389,551/female 4	422,24	4)		
Population % between 15-54	years <sup>428</sup>	4	54.98	9⁄0		
Unemployment rate (both s	9.3 %		0/			
$(2016)^{429}$		9.3 %		70		
FDI Inflow (2015) 430			430	Million USD		

<sup>418</sup> Oanda <a href="https://www.oanda.com/lang/ja/currency/converter/">https://www.oanda.com/lang/ja/currency/converter/</a> (31st July 2017)
419 CIA (Central Intelligence Agency) "The World Factbook"
420 Ibid.
421 Ibid.
422 Ibid.
423 Ibid.
424 D.G.

<sup>&</sup>lt;sup>424</sup> IMF

<sup>&</sup>lt;sup>425</sup> Ibid. <sup>426</sup> CIA (Central Intelligence Agency) "The World Factbook" <sup>427</sup> Ibid.

Hold.
 Ibid.
 ILO STAT (http://bit.ly/2oIwFux)
 Worldbank World Development Indicators, 27/4/2017 update

Internet penetration (% of Individuals using the Internet) (2015) 431	21.00	%
Mobile penetration (Mobile-cellular telephone subscriptions) (2015) <sup>432</sup>	119.31	%
Consumer Price Index growth (1960-2016) 433	1.89	

### Information on the country's rice sector

### Level of rice demand

Rice is a staple food in Cote d'Ivoire, and it has been experiencing an increase in demand over the years. Although urban consumers are said to prefer rice to other cereals, rice does not occupy the position of main staple nationally, as cassava is more popular in many rural areas. However, as consumers reportedly prefer rice as incomes increase, rice demand is expected to grow further in Cote d'Ivoire based on the estimated population and income growth.<sup>434</sup>

### The importance of rice for the economy and food security

Although cacao and coffee are recognized as the most important crops in Cote d'Ivoire, rice is also an important commodity given its large demand, but the domestic demand for rice cannot be sufficiently met by domestic production and hence resulting in financial outflows due to large rice imports. This is despite the country's potential to grow more rice due to the availability of suitable land, favorable climate, high-yielding varieties and market potential. Cote d'Ivoire was once an exporter of rice, and it envisions returning to that position after satisfying domestic demand.

Further, about 2 million people are said to be involved in rice production in Cote d'Ivoire, and therefore rice development is also important in the country's fight against poverty.<sup>435</sup>

### Donors' interest in rice development

JICA, the Singapore government, FAO, AfDB, and NEPAD (Grow Africa) are donors with ongoing rice-related projects in Cote d'Ivoire. Furthermore, there is private sector interest in the sector, evidenced by numerous private investments in developing local rice systems.

### Positioning of rice development and NRDS within priority policies

Due to the importance placed on rice development by the government, different rice policies and

<sup>&</sup>lt;sup>431</sup> ITU Country ICT Data (until 2015)

<sup>432</sup> Ibid

<sup>&</sup>lt;sup>433</sup> AFDB Socio Economic Database

<sup>&</sup>lt;sup>434</sup> USDA Agricultural Services, "Grain and Feed Annual - 2017 West Africa Rice Annual", April 2017

<sup>435</sup> Ministry of Agriculture, "Revised National Rice Development Strategy for the Cote d'Ivoire Rice Sector (NRDS) 2012-2020", January 2012

programs have been implemented from as far back as the 1960s. In terms of priority policies that cover the period of the CARD initiative, the Agricultural Development Master Plan 1992-2015 advocated research on the topic of food security and food self-sufficiency through satisfying domestic rice demands and making national agricultural systems competitive. 436 In the Poverty Reduction Strategy Paper that was adopted in 2009, rice is referred to as a basic pillar in achieving food security and food self-sufficiency. 437 The revised NRDS constitutes the rice section of the National Agricultural Investment Program (NAIP) that was developed under the CAADP framework in 2010.

### Authorization status of NRDS

The revised NRDS was approved by the Ministry of Agriculture and Rural Development (MINADER) in 2012. The rice seed strategy and concept notes which were developed in 2014 have been submitted to MINADER for approval, but since the validation of other sector seed concept notes is still in progress, the final approval has yet to be obtained. The mechanization strategy was developed as part of an entire agricultural mechanization strategy that was JICA supported, and the said strategy was approved by MINADER in 2015. The strategy is currently awaiting Cabinet approval. All the strategy documents are well-known and respected within MINADER and the National Rice Development Office (ONDR), according to the interviewees.

### Existence of champions such as high-ranking ministry officials who support NRDS

The interviewees generally agree that the CARD focal point and the revised NRDS enjoy support form high-ranking officials at MINADER. They believe that such support is motivated by the dire need to ease pressure on foreign currency reserves which is caused by increasing rice imports.

### Government structure for NRDS implementation

ONDR is a statutory administrative body, established in 2010 with the mandate to develop the rice sector in Cote d'Ivoire, and therefore it has been charged with the role of implementing the NRDS through a 5-year contract with MINADER. The contract details the objectives, performance indicators and the modalities of evaluation in regard to NRDS implementation. The CARD focal point is the General Manager of ONDR and is assisted by the Chief of Department. Further, the board of administrators of ONDR functions as the taskforce for the NRDS.

Technical guidance is provided by MINADER, and financial guidance by the Ministry for Economy and Finance. They also administer oversight in terms of monitoring, control and evaluation.

<sup>&</sup>lt;sup>436</sup> Ibid. <sup>437</sup> Ibid.

### Status of the NRDS process

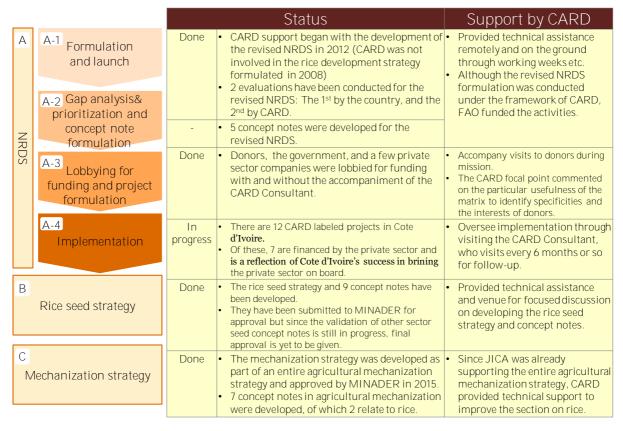


Figure 40: Status of NRDS Process in Cote d'Ivoire

### List of CARD-labeled projects

These CARD-labelled projects are/were implemented in Cote d'Ivoire according to the CARD Secretariat.

T-1-1- 16.	T :- 4 - C C	ADD 1-1-1		in Cote d'Ivoir	
Table 40:	LISLOIC	AKD-labelt	a profects	in Cole a Ivon	re

Name of Project	Donor	Durati on	Modality	Budget	Area of Intervention (Sub-Sector)	Area of Intervention (Geographic)	Outputs/Activities
Rice	Govern	2008-	Subsidies	1.2	Value chain	Whole country	Irrigation scheme development;
Emergency	ment			billion			acquisition of inputs; processing
Program				FCFA in			equipment and seed conditioning units;
				2015			promoting mechanization
Agricultural	AfDB	2012-	Subsidies	18.34	Production,	Abengourou,	Development of 923 ha irrigated area;
Infrastructure				billion	Irrigation,	Agnibilekrou,	acquisition of processing and
Support				FCFA	Mechanizati	Betie	mechanization equipment
Project of the					on		
Indenie-							
Duablin							

Region (PAIA-ID)							
Rice Development Program	Singapo re Gaelic Lions	2013-	Private investmen t		Value chain	Bondoukou, Agnibilekro, Abengourou, Tanda	Installing a hulling mill and supporting 7,500 rice farmers
Local Rice Production Project	OLAM/ IG8	2013-	Private investmen t	25 billion FCFA	Value chain	Gbeke and Iffou regions	Process started but is currently suspended
Rice Development Project	Louis Dreyfus Commo dities (LDC)	2013-	Private investmen t	22 billion FCFA	Value chain	Tchologo, Poro, and Bagoue regions	Establishment of a pilot farm; establishment of a pilot farm input distribution; purchase of paddy and rice processing; marketing
Local Rice Development Project		2013-	Private investmen t	25 billion FCFA	Value chain	Folon, Bafing, Worodougou and Bere regions	Rice production; purchase of paddy and rice processing; marketing
Local Rice Production and Marketing Project		2013-	Private investmen t	63 billion FCFA	Value chain	Belier region	Creating a farm for mechanization and a seed center; rehabilitation and extension of the irrigated perimeters on 15,000 ha; establishment of a complete processing rice unit and implementation of storage units
Rice Development Project	AMC	2013-	Private investmen t	Not available	Value chain	Nawa and Gbokle regions	Processing capacity: 60000 tons/year
Project for the	GAN LOGIS	2013-	Private investmen t	Not available	Value chain	Moronou, Lame, South Comoe, and Nzi regions	Development of 560 ha of irrigated area; purchase of paddy processing and marketing
Local Rice Promotion Project (PRORIL)	ЛСА	2014- 2019	Technical cooperatio n	500 million JPY	Value chain	de l'Abidjan special admistration, District Autonome du Yamoussoukro,	1. Stakeholder engagement is increased, 2. Knowledge/technology acquired through trainings are utilized by target group, 3. Capacity of selected producers, processors and distributers is strengthened, 4. Rice promotion by stakeholders is accelerated
Partnership for Sustainable Rice Systems Development in Sub-Saharan Africa (Cote d'Ivoire)	la/FAO	2018	Grant	350,000 USD	Value chain	and Medium-sized Agricultural Enterprises (PMEA): Gagnoa, Daloa, Sinfra, Yamoussoukro/ Rice promotion: Korhogo, Abidjan, San pedro / Seeds: Korhogo, Katiola, Bouaké, Dimbokro, Yamoussoukro /Rice diseases: West regions	Intensification of rice production in rainfed cultivation areas
	NEPAD /GROW AFRIC A	2017-	Subsidies		Value chain	Whole country	Implementation of a platform of all actors involved in the rice value chain

#### **Intervention areas**

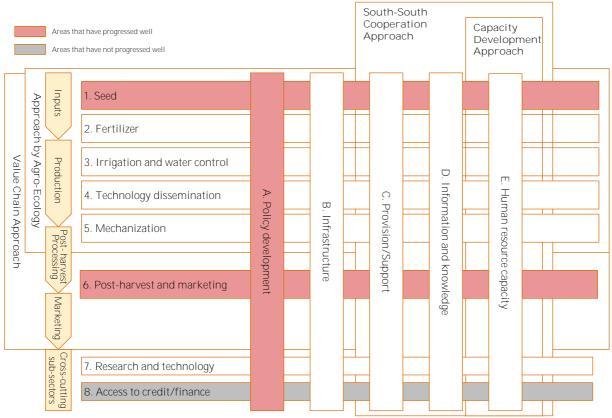


Figure 419: Intervention Areas in Cote d'Ivoire

According to the focal point, progress has been observed in the areas of <u>1. Seed</u> and <u>6. Post-harvest</u> <u>processing</u>. <u>A. Policy</u> has been developed for the seed sub-sector with CARD support, and the seed supply has improved, as evidenced by certified seed coverage increasing from 5 to 10% of the total cultivated area. This is expected to improve further through a project on conditioning centers that will begin soon. Further, capacity and quality improvements in post-harvest processing has been observed, helped by increased investment from the private sector.

On the other hand,  $\underline{8. \ Access \ to \ credit/finance}$  has not seen much improvement, as apparently the banks are still reluctant to finance the rice sector.

### 4.16.3. **Outcome**

### **Human resource development**

For policy makers, a number of training sessions have been organized in Japan and third countries. Although the interviewees could not cite specific examples of positive takeaways from the trainings, they did observe that the participant (the CARD focal point) was able to use the opportunity to

develop networks with his counterparts in others member countries and has been exchanging information beyond the training times. However, some of the challenges raised were that participation was usually the CARD focal point, and unless proactive actions are taken to disseminate the learnings, the impact of the trainings would remain rather limited (as noted in the case in Cote d'Ivoire by some stakeholders).

There were also opportunities for capacity development in the wider CARD task force through 1) videoconference-based training on thematic issues like seed, and 2) working weeks where CARD even brought experts to conduct presentations. These have been helpful building blocks for enhancing capacity within government institutions.

### Project formulation and implementation

### Contributions to increase in rice sector projects funded by the government and donors

While it could not be ascertained whether CARD contributed to the increased number of rice projects in Cote d'Ivoire, there were 13 rice-related projects developed within the course of the CARD initiative. These were financed by the government, development partners as well as by the private sector. While most of the projects were financed/implemented by multilateral or bilateral donors in other countries, in Cote d'Ivoire private sector players took up 7 out of the 13 projects.

### Contributions to efficient, effective, and strategic project formulation

According to some of the stakeholders from the SC members' local offices, the NRDS and concept notes have been helpful in facilitating discussions for project formulation with the Cote d'Ivoire government. The NRDS provides a coherent framework that functions as the reference point in developing projects. Some of the stakeholders also mentioned about the influence of CARD's approach in project formulation (e.g. JICA's PRORIL project was influenced by CARD's "Value-chain approach").

### Contribution of the CARD focal point in promoting projects

The CARD focal point is the head of ONDR, a statutory body in charge of promoting rice development in the country. While it is difficult to tell whether the appointment a "CARD focal point" specifically contributed to promoting rice projects, as the leader and point of contact for both the government and donors with regard to rice development and with a good relationship with MINADER, his contribution to project promotion was significant.

Contributions to correlative improvements and timing adjustments between governments and donors

No supporting evidence could be found. According to several stakeholders, donor coordination is generally weak in Cote d'Ivoire and no examples from the rice sector could be heard.

### 4.16.4. Impact

### Quantitative impact

Table 47: Production, consumption, and self-sufficiency of rice in Cote d'Ivoire

(1000MT)	2008	2009	2010	2011	2012	2013	2014	2015	2016	2017
Production of rice (paddy) FAO <sup>438</sup>	680	688	1,206	873	1,562	1,934	2,054	2,041	1,768	N/A
Production of rice (paddy) USDA <sup>439</sup>	680	688	1,206	872	1,538	1,846	2,062	2,154	2,054	2,200
Production of rice (milled) USDA <sup>440</sup>	442	447	784	567	1,015	1,257	1,335	1,399	1,335	1,430
Consumption of rice (milled) USDA <sup>441</sup>	1,350	1,330	1,450	1,600	1,900	2,200	2,400	2,600	2,800	2,900
Self-sufficiency of rice <sup>442</sup>	32.7%	33.6%	54.1%	35.4%	53.4%	57.1%	55.6%	53.8%	47.7%	49.3%

Table 48: Production targets of rice in NRDS

(1000MT)	2008	2018
Irrigation fed 443	180	500
Rain fed 444	480	2600
Flooded 445	1	150
Total	661	3,250

### Qualitative impact

### Influence to other sectors

Although results have not been achieved yet, Cote d'Ivoire has shown interest in structuring the maize and legume sectors, similar to its efforts for the rice sector (e.g. bringing together the different value chain actors etc.).

### Influence to other countries

Looking at the success of rice development through a dedicated institution for rice, other countries

<sup>&</sup>lt;sup>438</sup> FAO STAT database "Crops" (http://www.fao.org/faostat/en/#data/QC) 10/1/2018 update

<sup>439</sup> Calculated based on United States Department of Agriculture (USDA) PSD online database "Grains" 8/10/2017 update

 $<sup>^{440}</sup>$  USDA PSD online database "Grains" 8/10/2017 update

<sup>&</sup>lt;sup>442</sup> Calculated based on USDA PSD online database "Grains" 8/10/2017 update

<sup>443</sup> Supra note 435.
444 Ibid.

<sup>445</sup> Ibid.

(e.g. Guinea, Senegal) have been trying to replicate this model and establish an ONDR-like structure.

Further, as a result of information/experience-sharing that was facilitated by one of the CARD-labelled projects, namely the WAAPP, Cote d'Ivoire shared their strategy for milling and processing with the taskforce in Mali, and the Malian government later decided to invest in this sub-sector.

## 4.16.5. Success factors and challenges Success factors

#### **■**Government

### Number and capacity of government officials

Several stakeholders commended the high commitment and capacity of the CARD focal point and assistant focal point. Possessing technical skills and problem-solving capabilities, they are well equipped to lead the country's rice development. Increased participation of the private sector in Cote d'Ivoire was also as the result of their ability and initiative to capitalize on the know-how developed through their country's experience in cacao and coffee sectors. Further, some stakeholders mentioned that the CARD focal point takes the initiative to promote CARD, often referring to the rice development in Cote d'Ivoire as being promoted under the NRDS.

### Ownership and support from high-level government officials

Stakeholders generally agreed that the NRDS and CARD focal point enjoys high-level support even if rice is not the most important crop in Cote d'Ivoire, because rice is still strategically important in terms of food security and household income. ONDR has a good relationship with MINADER, and resources are allocated to fulfill their mandate.

#### Assignment of appropriate unit

Assignment of the CARD focal point at the ONDR was appropriate, asONDR is the sole governmental institution mandated with the development of the rice sector in Cote d'Ivoire. As such, the goals of ONDR and CARD are aligned and ONDR officials have incentives to promote rice development in their day-to-day work.

### Government structure for NRDS implementation

The institutional arrangement for NRDS was based on the existing/working structure at the ONDR. Several stakeholders believe that a dedicated office with clearly defined roles and responsibilities was instrumental in Cote d'Ivoire's implementation of the NRDS, especially in a country where there are other more prominent crops, namely coffee and cacao. Further, some noted the contributions of ONDR's result-based management-style in producing results.

### Other government policies

One of the stakeholders mentioned that Cote d'Ivoire's openness to donor support contributed to the successful formulation of several projects in the rice sector.

### **■**CARD Secretariat

### Provision of personnel/Communication

From the ONDR's perspective, the provision of support by and communication with the CARD Secretariat were key success factors for the smooth roll out of the NRDS process within the country. The CARD focal point maintains frequent communication with the CARD Consultant whose extensive knowledge of the member countries allows him to provide appropriate and comprehensive advice.

### Challenges

#### **■**Government

### Action plan for NRDS implementation

The lack of an action plan has inhibited implementation. For example, one of the approaches ONDR wanted to take was to promote private sector involvement. Although they had a few guidelines, the taskforce could not manage to develop specific actions plans for the different value-chain components.

### **Bureaucracy**

Operational hurdle has been one of the key reasons for slowing progress. Many protocols are in place, and much of the decision-making power is concentrated at the Minister-level in Cote d'Ivoire.

### Other government policies

In terms of private investments, although progress has been observed as previously mentioned, the lack of incentives from the government as well as the cumbersome administrative processes remain some of the challenges in promoting further investments.

### **■**CARD Secretariat

### Communication

Several SC local office representatives mentioned that the CARD Secretariat is not active enough in reaching out or communicating at the country-level. Expectations at the country-level are often for funding, however, and CARD's communication with decision makers was not visible.

### ■SC members and Partner Organizations

### Role of SC members

Clarity on the role and responsibilities and the expectations of CARD was not clear for many of the SC local office representatives, hence leading to the lack of involvement.

### Inclusion in organization's development assistance strategy/policy

There was lack of proactive effort to make sure that the rice agenda is reflected in the SC member's development assistance strategy or policy, which is necessary for the implementation of NRDS.

### **■**Other

### External factors

Cote d'Ivoire experienced a long period of instability, starting with the first Ivorian civil war in 2002 until about 2012. During this time, many donors and private investors scaled back their operations and only recently have they come back to resume their operations.

### 4.17Group 2: Central African Republic<sup>446</sup>

### 4.17.1. Context/background

### **Basic Information of the country**

<b>Central African Republic</b>				
Exchange rate (2017) <sup>447</sup>	601.999 XOF=1USD			
Land 448	622,984 sqkm			
Population (2016) 449	5,507,257			
Climate <sup>450</sup>	Tropical; ho	ot, dry winters; mild to	ساجة ال	
	hot, wet sur	nmers		
Languages <sup>451</sup>	French, Sar	igho (lingua franca and		
	national lan	guage), tribal		Fry &
	languages			
Ethnic Groups (2014 est.) 45	2	Baya, Banda, Mandjia,	, Sara,	Mboum, M'Baka, Yakoma
Per capita GDP (2017) 453		399.787 USD per capita		USD per capita
Per capita GDP Growth rate	$(2017)^{454}$	4.7 %		%
Population growth rate (2016	(i) 455		2.12	%
Age composition of population	on	0-14 years: 40.27%		
$(2016 \text{ est.})^{456}$		(male 1,114,727/femal	e 1,102	2,809)
		15-24 years: 19.98%		
		(male 553,264/female	547,30	08)
		25-54 years: 32.24%	00734	10)
		(male 888,304/female 55, 64 years) 4,049/	887,34	18)
		55-64 years: 4.04% (male 101,306/female	120.06	54)
		65 years and over: 3.47	-	, , , , , , , , , , , , , , , , , , ,
		(male 74,516/female 1		)
Population % between 15-54	years <sup>457</sup>		52.22	%

6.9

3

%

Million USD

Unemployment rate (both sex, age15+)

 $(2016)^{458}$ 

FDI Inflow (2015) 459

450 Ibid.

<sup>446</sup> Note that information on the CAR CARD initiatives is extremely limited due to the ongoing conflict there, and all information here was gathered from the former focal point, David Kadekoy-Tigague (University of Bangui) which may not be the most recent.

447 Oanda <a href="https://www.oanda.com/lang/ja/currency/converter/">https://www.oanda.com/lang/ja/currency/converter/</a> (31st July 2017)

<sup>448</sup> CIA (Central Intelligence Agency) "The World Factbook"

<sup>&</sup>lt;sup>449</sup> Ibid.

<sup>&</sup>lt;sup>451</sup> Ibid.

<sup>452</sup> Ibid.

<sup>&</sup>lt;sup>453</sup> IMF

<sup>&</sup>lt;sup>454</sup> Ibid.

<sup>&</sup>lt;sup>455</sup> CIA (Central Intelligence Agency) "The World Factbook"

<sup>&</sup>lt;sup>456</sup> Ibid.

<sup>458</sup> ILO STAT (http://bit.ly/2oIwFux)

<sup>459</sup> Worldbank World Development Indicators, 27/4/2017 update

Internet penetration (% of Individuals using the Internet) (2015) 460	4.56	%
Mobile penetration (Mobile-cellular telephone subscriptions) (2015) <sup>461</sup>	25.87	%
Consumer Price Index growth (1960-2016) 462	4.02	

### Information on the country's rice sector

### Level of rice demand

In the last ten years, the average consumption of rice increased from 4.5 kg per person annually to 5 kg per person annually. At the same time, the consumption of traditional cereals, mainly maize and sorghum, has declined from 21 to 27 kg per person annually for maize and from 7 to 9 kg per person annually for sorghum (FAOSTAT, 2009).463

### The importance of rice for the economy and food security

Rice is one of the major food crops that plays an important role in the economy of the CAR. Of the cereals grown in the country, rice ranks third after maize and sorghum, in terms of area and level of production.

### Donors' interest in rice development

The creation of the NRDS has contributed to the mobilization of financial resources from certain donors for the implementation of rice projects drawn up by the CAR. These include projects funded by the Common Fund for Commodities (CFC), the Food and Agriculture Organization (FAO) and Japan.

However, the government is currently unable to gather donor funds for project mobilization, due to the political instability.

### Positioning of rice development and NRDS within priority policies

NRDS is broadly in line with national strategies and policies, and are consistent with regional and sub-regional development strategies. In economic policy documents, the data for rice is rather general and not detailed, and the issue of rice production is integrated with that of food crops in general.

### Authorization status of NRDS

While the NRDS in CAR was validated and approved, the current conflict has disrupted its

<sup>460</sup> ITU Country ICT Data (until 2015)

<sup>&</sup>lt;sup>462</sup> AFDB Socio Economic Database

<sup>463</sup> CAR Ministry for Agriculture and Rural Development, "National Rice Development Strategy for the Central African Republic," October

implementation.

### Existence of champions such as high-ranking ministry officials who support NRDS

The selected focal point when the government joined CARD has significantly contributed to the NRDS's development in the CAR. However, the lack of leadership of the ministry in charge of the rice sector and its development to appeal to partners and to the government for resource mobilization, as well as the recurrence of the security crisis are major obstacles to the implementation of the NRDS.

### Government structure for NRDS implementation

The Ministry of Agriculture and Rural Development (MADR) is the ministry in charge for the development and implementation of the NRDS. However, currently no government official is assigned as a focal point.

### 4.17.2. **Output**

### Status of the NRDS process



Figure 42: Status of NRDS Process in Central African Republic (CAR)

### List of CARD-labeled projects

No CARD-labelled projects have been implemented in CAR according to the CARD Secretariat.

#### **Intervention areas**

Although NRDS is yet to be implemented, the former focal point mentioned that the relevant areas of the NRDS which have made some progress include:  $\underline{I.\ rice\ seeds}$  (production and growth, dissemination of adapted varieties and the structuring the network of seed growers among others);  $\underline{E.\ capacity\ building}$  for farmers through training on production and processing techniques; set up of  $\underline{6.\ Modern\ processing\ units.}$ 

However, generally intervention has been difficult since the political situation has become worse and many of the development partners were forced to close their local offices.

### 4.17.3. **Outcome**

### **Human resource development**

The CARD supported the NRDS drawing up process which in turn contributed to the capacity building of task force members who participated in the creation of the NRDS. In addition, the national validation workshop for this document provided an opportunity for all participants to exchange experiences and share information on the rice sector in the CAR.

### Project formulation and implementation

### Contributions to increase in rice sector projects funded by the government and donors

According to the former focal point, the creation of the NRDS contributed to an increase of projects financed by the government and donors through the provision of necessary human resources and infrastructure for project implementation. However, without a focal point at the ministry, there has been little activity regarding project formulation.

#### Contributions to efficient, effective, and strategic project formulation

The NRDS used to be able to contribute to better project planning and an efficient allocation of resources in priority sector areas. The former focal point mentioned that at the moment, the major challenge is better coordination of projects in the overall context of the country's Recovery Plan.

### Contribution of the CARD focal point in promoting projects

The designation of a focal point has indeed contributed to an increased number of rice-related projects, as it constantly reminds the various working groups involved in drawing up development projects, of the need to take into account projects or components related to the development of the rice

sector in the CAR. Currently, there is no focal point appointed for CARD activities in the CAR.

Contributions to correlative improvements and timing adjustments between governments and donors The said correlative improvements and timing adjustments might have been possible when NRDS was created but currently no CARD-labeled projects are being monitored.

### 4.17.4. Impact

### Quantitative impact

Table 49: Production, consumption, and self-sufficiency of rice in CAR

(1000MT)	2008	2009	2010	2011	2012	2013	2014	2015	2016	2017
Production of rice (paddy) FAO <sup>464</sup>	38	39	39	40	42	29	13	10	12	N/A
Production of rice (paddy) USDA <sup>465</sup>	N/A									
Production of rice (milled) USDA <sup>466</sup>	N/A									
Consumption of rice (milled) USDA <sup>467</sup>	N/A									
Self-sufficiency of rice <sup>468</sup>	N/A									

Table 50: Production targets of rice in NRDS

(1000MT)	2008	2018
Total <sup>469</sup>	112	188

 $<sup>^{464}</sup>$  FAO STAT database "Crops" (http://www.fao.org/faostat/en/#data/QC) 10/1/2018 update

<sup>&</sup>lt;sup>465</sup> Calculated based on United States Department of Agriculture (USDA) PSD online database "Grains" 8/10/2017 update

<sup>466</sup> USDA PSD online database "Grains" 8/10/2017 update

 $<sup>(</sup>https://apps.fas.usda.gov/psdonline/app/index.html \rlap//app/downloads?tabName=default)$ 

<sup>&</sup>lt;sup>467</sup> İbid.

<sup>468</sup> Calculated based on USDA PSD online database "Grains" 8/10/2017 update

<sup>469</sup> Supra note 463.

### 4.17.5. Success factors and challenges

### Challenges

### **■**Government

Ownership and support from high-level government officials

The Government's apparent lack of will is the decisive factor in hampering the implementation of the NRDS.

### ■SC members and partner organizations

### Donor presence and office functions

Due to the internal conflict some of the SC members have limited presence in CAR.

### **■**Other

### External factors

CAR's relapse to conflict is also a major obstacle to the said implementation.

### 4.18 Group 2: Democratic Republic of the Congo

### 4.18.1. Context/background

### **Basic Information of the country**

Democratic Republic of the	Congo			
Exchange rate (2017) <sup>470</sup>	1,361.00 CDF=1USD			
Land <sup>471</sup>	2,344,858 sqkm			
Population (2016) 472	81,331,050		- Y	
Climate <sup>473</sup>	Tropical; r	rainy season (March to	Or	
	June); dry s	eason (June to		
	October); p	ersistent high		
	temperature	es and humidity;		
		enervating climate		
	astride the l	•		
Languages <sup>474</sup>		gala (a lingua franca		
	_	age), Kingwana (a		
		iswahili or Swahili),		
495	Kikongo, T			
Ethnic Groups (2014 est.) 475		The four largest tribes - Mongo, Luba, Kongo (all Bantu),		
		and the Mangbetu-Azande (Hamitic) make up about 45		lamitic) make up about 45% of
D (2015) 476		the population		1100
Per capita GDP (2017) 476	(2017) 477	1477.309 USD per capita		
Per capita GDP Growth rate	` /		2.8	%
Population growth rate (2016		2.42   %		%
Age composition of population	on	0-14 years: 42.2%		
$(2016 \text{ est.})^{479}$		(male 17,300,707/female 17,024,082)		
		15-24 years: 21.44% (male 8,747,038/female 8,694,000)		
		25-54 years: 30.13%		
		(male 12,227,971/female 12,273,304)		
		55-64 years: 3.58%		
		(male 1,374,050/female 1,535,973)		5,973)
		65 years and over: 2.65%		160)
Population % between 15-54 years <sup>480</sup>		(male 910,456/female 1,243,469) 51.57 %		%
Unemployment rate (both se	<u> </u>	•		
$(2016)^{481}$	,8 )		3.6	%

<sup>470</sup> Oanda https://www.oanda.com/lang/ja/currency/converter/ (31st July 2017)
471 CIA (Central Intelligence Agency) "The World Factbook"
472 Ibid.
473 Ibid.
474 Ibid.
475 Ibid.
476 IME

<sup>476</sup> IMF 477 Ibid.

Hold.
 CIA (Central Intelligence Agency) "The World Factbook"
 Ibid.
 Ibid.
 ILO STAT (http://bit.ly/2oIwFux)

FDI Inflow (2015) 482	-508	Million USD
Internet penetration (% of Individuals using the Internet) (2015) 483	3.80	%
Mobile penetration (Mobile-cellular telephone subscriptions) (2015) <sup>484</sup>	52.99	%
Consumer Price Index growth (1960-2016) 485	2.55	

### Information on the country's rice sector

### Level of rice demand

In the Democratic Republic of Congo (DRC), rice ranks sixth after cassava, corn, sugar cane plantain and groundnut in regard to consumption of staples. Domestic consumption was estimated at 7kg of white rice per person annually. However, it reaches 9.4 kg in Orientale Province, 19.5 kg in the Kinshasa City Province and 17.5 kg in Sankuru District (Kasaï Oriental Province) and in Maniema Province. With Kinshasa's demand alone accounted for 33% of total supply, consumption has increased significantly in importance in this highly urbanized province.

### The importance of rice for the economy and food security

Rice is a significant food security crop in the DRC because rice is a staple food for several populations. However, the trade gap in rice is happening because national production does not cover country-wide rice requirements. Rice imports have been increasing over the years but there is not enough political will to reduce them, despite the fact that the country has a national strategy to develop the rice sector.

### Donors' interest in rice development

Many government agriculture projects have been drawn up and implemented with donor funds, and rice has been included as one of the key crops. This has had a positive impact on improving the production, productivity and consumption of rice.

### Positioning of rice development and NRDS within priority policies

In almost all agricultural policy documents, rice is regarded as a commodity of major importance. Such policy documents include Document de Stratégie de Réduction de la Pauvreté (DSRP),

<sup>485</sup> AFDB Socio Economic Database

<sup>&</sup>lt;sup>482</sup> Worldbank World Development Indicators, 27/4/2017 update

<sup>&</sup>lt;sup>483</sup> ITU Country ICT Data (until 2015)

<sup>484</sup> Ibid.

<sup>&</sup>lt;sup>486</sup> Questionnaire for INERA, Aug 25, 2017.

<sup>&</sup>lt;sup>487</sup> CARD and the Ministry of Agriculture and Rural Development of the DRC, National Rice Development Strategy, December 2013.

<sup>488</sup> Ibid

Document de Stratégie de Croissance et de Réduction de la Pauvreté (DSCRP), and the National Agricultural Investment Program 2013-2020 (PNIA) which was developed under CAADP.

### Authorization status of NRDS

The NRDS was validated in 2013, and the seed policy was validated in 2016. Many projects that have been implemented had taken into account certain components of the aforementioned documents.

In the DRC, the CARD development partners are integrating the NRDS into their projects. At the same time, the Rice Task Force is on the ground encouraging rice producers to take ownership of the said strategy.

However, the implementation of the aforementioned projects has been feeble, because no project that were centered specifically on rice cultivation and having emerged from the NRDS has been developed yet. But the Ministry of Agriculture is becoming increasingly aware of the situation, and the Ministry believes that a project that is 100% centered on rice cultivation will render its efforts successful both in terms of the NRDS and the seed policy.

### Existence of champions such as high-ranking ministry officials who support NRDS

In 2013-2017, rice has gained importance to DRC. The last former general secretary had pushed the rice sector to boost. The commitment by the Minister of Agriculture to support the various processes of the NRDS has contributed to the promotion of rice cultivation within the country.

### Government structure for NRDS implementation

The Director of Studies and Planning, Ministry of Agriculture is in charge of the development and implementation of NRDS. The focal point structure is placed in a stable and good position.

The task force is generally composed by staff from the Ministry and research institutions, NGOs and farmers' associations. In fact, two representatives from the association of farmers were focal points. One of the roles of the task force is to convince the financial partners the necessity of the implementation of rice strategies.

### 4.18.2. **Output**

### Status of the NRDS process

		Status	Support by CARD
Α	A-1 Formulation and launch	Done • NRDS was finalized and validated in 2013.	Provided technical assistance through working weeks etc.
NRDS	A-2 Gap analysis& prioritization and concept note formulation	Done  • The priorities in the concept notes developed for NRDS were: irrigation, field technology dissemination, extension, research development, and post-harvest infrastructure.	Gave guidance for elaborating concept notes, and for identifying and prioritizing projects
SC	A-3 Lobbying for funding and project formulation	<ul> <li>Arranged individual meetings and presented all the up-to-date concept notes.</li> <li>Some of the NRDS projects are formulated with the support of donors.</li> </ul>	Accompany visits to donors during mission.
	A-4 Implementation	In progress 2 projects have been implemented and 1 project is on negotiation phase.	Oversee implementation through visiting CARD Consultant.
В	Rice seed strategy	In progress In 2015, DRC started to develop a seed strategy It was validated with a national approval in 2016. Concept notes were developed.	Provided technical assistance and venue for focused discussion in developing rice seed strategy and concept notes.
C	lechanization strategy	Not started -	-

Figure 23: Status of NRDS Process in Democratic Republic of the Congo (DRC)

### List of CARD-labeled projects

These CARD-labeled projects are/were implemented in DRC according to the CARD Secretariat.

Table 51: List of CARD-labeled projects in DRC

Name of the Project	Dono r	Duration	Modality	<b>.</b>	Area of Intervention (Sub-Sector)	Intervention	Outputs/Activit ies
Study on the	WB	2010-2015	Grant. Through	120 million	Quality	National level,	
Competitiveness of			one component	USD	Improvement	and particularly	
Local Rice. [Support			of PARRSA.		,	in the 4 PDSR	
Project for the			Project		Commerciali	(Rice	
Rehabilitation and			implemented by		zation	Development	
Revival of the			a Project			Centers)	
Agricultural Sector			Management				
(PARRSA)]			Unit				
Agricultural Sector	IFAD	2015-2024	Loan and Grant.	53 million	Value chain	Beni, Lubero,	Development of
Support Project in North			Project	USD		Rutshuru,	4 agricultural
Kivu (PASA-NK).			implemented by			Nyiragongo and	sectors
			a Project			Masisi in the	including:
			Management			province of	potato, coffee,
			Unit.			North Kivu	maize and rice.
Integrated Program of	WB	Pre-	Loan and Grant.	Approximate	Value chain	Corridor	Development of

Agricultural Growth in	evaluation	Project	estimation:	Bukavu, Uvira,	the value chain
the Great Lakes Region	phase	implemented by	150 million	Fizi et Kalemie	of the 3 selected
[Formulation Stage] -		a Project	USD for RDC	(Sud Kivu et	sectors: Rice,
Regional Project (DRC -		Management	(to be	plaine Rusizi)	Milk, and Fish
Burundi) with 3 sectors:		Unit.	confirmed at		
Rice, Milk, Peach			Pre-evaluation		
			phase)		

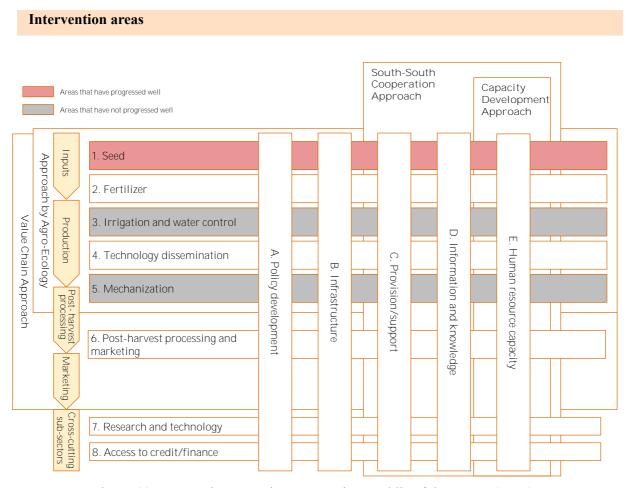


Figure 44: Intervention Areas in Democratic Republic of the Congo (DRC)

According to the CARD focal point, the production and distribution of <u>I. Seeds</u> contributed to the increased production of rice, as can be understood from the fact that projects formulated have included a seed production and distribution component with private sector involvement.

With regard to the action plan for the Rice Sector Development Poles as recommended in the NRDS, its execution is not quite started yet.

<u>5. Mechanization</u>, <u>3. Hydro-agricultural schemes</u>, <u>and irrigation</u> are the areas that have seen little progress. While the mechanization strategy is not being established yet, there were no activities or funding for the above.

#### 4.18.3. **Outcome**

### **Human resource development**

The work on capacity building has been carried out in a satisfactory manner. Thanks to the CARD initiative, the country found an opportunity to draw up the NRDS and seed policy. There were opportunities of training and exchanges of experience. All these helped to strengthen the capacity of the rice task force members.

### Project formulation and implementation

Contributions to increase in rice sector projects funded by the government and donors

Until now, the DRC government has not yet financed a project in the rice sector.

On the other hand, donors such as JICA, WB, AfDB, IFAD and USAID have funded rice projects in the country, some of which are targeting broader range of agricultural products with a rice component in them.

### Contributions to efficient, effective, and strategic project formulation

There is a proper planning of activities especially on varietal development and seed production, control and certification. Government resources are used effectively.

### Contribution of the CARD focal point in promoting projects

The focal point together with the rice task force has raised awareness among political authorities on the importance of rice and the country's potential for rice development. Also the involvement of the focal point and the members of the task force was decisive in influencing the integration of rice cultivation development into short and medium-term projects at a technical and financial partner levels, and on a nationwide scale.

#### Contributions to correlative improvements and timing adjustments between governments and donors

According to the focal point, the Ministry is in the process of raising awareness and mobilizing funds from the various partners to ensure the ownership and integration of priorities identified in the NRDS into the different projects being developed.

### 4.18.4. Impact

### **Quantitative impact**

Table 52: Production, consumption, and self-sufficiency of rice in DRC

(1000MT)	2008	2009	2010	2011	2012	2013	2014	2015	2016	2017
Production of rice (paddy) FAO <sup>489</sup>	317	317	318	319	315	307	309	307	306	N/A
Production of rice (paddy) USDA <sup>490</sup>	314	314	321	321	351	319	321	351	300	300
Production of rice (milled) USDA <sup>491</sup>	198	198	202	202	198	193	193	189	189	189
Consumption of rice (milled) USDA <sup>492</sup>	248	298	317	312	333	313	313	319	319	329
Self-sufficiency of rice <sup>493</sup>	79.8%	66.4%	63.7%	64.7%	59.5%	61.7%	61.7%	59.2%	59.2%	57.4%

Table 53: Production targets of rice in NRDS

(1000MT)	2008	2018
Total <sup>494</sup>	385	1,400

### Qualitative impact

### Application to other crops

Task force members are discussing whether the same NRDS approach could be transferred to another crop (maize), and asked whether the CARD initiative can support to transfer. This has illustrated that CARD has had a positive influence on other crop sectors.

### 4.18.5. Success factors and challenges

#### **Success factors**

### **■**Government

The importance of rice for the national economy and/or food security

For the DRC, rice is a staple food and very important. It is also a cash crop for several agricultural households.

### Ownership and support from high-level government officials

The commitment by the Minister of Agriculture to support the various processes including improved

 $<sup>^{489}</sup>$  FAO STAT database  $\,$  (http://www.fao.org/faostat/en/#data/QC) 10/1/2018 update

<sup>&</sup>lt;sup>490</sup> Calculated based on United States Department of Agriculture (USDA) PSD online database "Grains" 8/10/2017 update

<sup>&</sup>lt;sup>491</sup> USDA PSD online database "Grains" 8/10/2017 update

<sup>(</sup>https://apps.fas.usda.gov/psdonline/app/index.html#/app/downloads?tabName=default)

<sup>&</sup>lt;sup>492</sup> Ibid.

<sup>&</sup>lt;sup>493</sup> Calculated based on USDA PSD online database "Grains" 8/10/2017 update

<sup>&</sup>lt;sup>494</sup> Supra note 487.

seed production. Also some people mentioned the contribution of the former general secretary who demonstrated the leadership in promoting rice development.

Also the Minister's Cabinet has delegated a member to the rice task force. Discussions and debates that took place were made known to the Minister, who sometimes seeks to find out more through the task force coordinator. The task force remains an attractive forum where exchanges can take place and opinions are expressed.

### **■**CARD Secretariat

### Provision of personnel

CARD secretariat has provided support especially through a CARD Consultant with step by step approach which enabled to identify real challenges and what needs to be changed.

#### **■**Other

### Private-sector involvement

According to the government officials, involvement of private sector in a seed production is one of the reasons for success in production and distribution of improved seeds.

### Challenges

### **■**Government

### Financial resources

Lack of funding for organizing nationwide meetings has hindered motivating and requesting active participation of task force members.

### Number and capacity of government officials

The development of rice cultivation are handled via a structure operating within the Ministry of Agriculture called the "National Rice Program" (PNR). In addition to the limitation of financial resources, this structure does not have the necessary human and material resources for it to be active throughout the country.

### **■**Other

### External factors

Due to political instability and changes of constitution, the people of DRC are facing a difficult time, which has also been influencing the work of the taskforce. The weak implementation of the NRDS and the NRSDS is mainly due to weak government involvement, currently more concerned with political issues related to elections and other issues, as well as constant change of officials at a Ministerial level.

### 4.19 Group 2: Ethiopia

### 4.19.1. Context/background

### **Basic Information of the country**

Federal Democratic Republic of Ethiopia				4000
Exchange rate (2017) <sup>495</sup>	22.6874 ETB=1USD			
Land 496	1,104,300 sqkm			
Population (2016) 497	102,374,044		\$ C.	
400			Q.	
Climate <sup>498</sup>	Tropical; monsoon with wide			777
400	topographic-induced variation			
Languages <sup>499</sup>	Amheric, English, Arabic,			La training the same of the sa
	Oromo, Somali, Tigrigna,			
	Sidamo, Wolaytta, Gurage, Afar,			
	Hadiyya, Gamo, Gedeo, Opuuo,			
	Kafa			
Ethnic Groups (2014 est.) 500		Oromo, Amhara (A	.mara).	, Somali (Somalie), Tigray
Zumie Groups (2011 esu)		(Tigrinya), Sidama, Gurage, Welaita, Hadiya, Afar (Affar),		
		Gamo, Gedeo, Silte, K	•	• • • • • • • • • • • • • • • • • • • •
Per capita GDP (2017) 501		84	5.975	USD per capita
Per capita GDP Growth rate (2017) 502			7.5	%
Population growth rate (2016) 503			2.88	%
Age composition of population		0-14 years: 43.71%		
$(2016 \text{ est.})^{504}$		(male 22,430,798/female 22,316,910)		
		15-24 years: 20.04%		
		(male 10,182,973/female 10,332,626)		
		25-54 years: 29.45%		
		(male 14,970,645/female 15,178,999)		
		55-64 years: 3.89%		
		(male 1,939,635/female 2,047,041)		
		65 years and over: 2.91%		
505		(male 1,338,985/female 1,635,432)		
Population % between 15-54 years <sup>505</sup>			49.49	%

 <sup>495</sup> Oanda <a href="https://www.oanda.com/lang/ja/currency/converter/">https://www.oanda.com/lang/ja/currency/converter/</a> (31st July 2017)
 496 CIA (Central Intelligence Agency) "The World Factbook"
 497 Ibid.
 498 Ibid.
 500 Ibid.
 501 IMF
 502 Ibid.
 503 CIA (Central Intelligence Agency) "The World Factbook"

<sup>503</sup> CIA (Central Intelligence Agency) "The World Factbook"
504 Ibid.
505 Ibid.

Unemployment rate (both sex, age15+) (2016) <sup>506</sup>	5.7	%
FDI Inflow (2015) 507	2,168	Million USD
Internet penetration (% of Individuals using the Internet) (2015) 508	11.60	%
Mobile penetration (Mobile-cellular telephone subscriptions) (2015) <sup>509</sup>	42.76	%
Consumer Price Index growth (1960-2016) 510	8.93	

### Information on the country's rice sector

### Level of rice demand

In Ethiopia, traditionally teff is the most commonly eaten staple crop. Other crops include maize, wheat and sorghum. Rice has now become a substitute to teff, especially in making "injera", primarily because the cost necessary for making injera becomes lower. This has led to increased imports of broken rice mainly from Asian countries such as India, Pakistan and Vietnam.<sup>511</sup>

### The importance of rice for the economy and food security

Rice is considered as one of the major cereal crops for improved production and productivity of the agricultural sector. In 2010, rice was named as a "millennium crop" given its importance in ensuring food security and its potential for teff substitution and import substitution. <sup>512</sup> Rice is considered as a priority crop for commercial investment, which allows better access to land for commercial rice production. <sup>513</sup>

In terms of national economy, the expansion of rice consumption and production is associated with the possibility of producing it in marginal areas mainly on vertisol soil which is abundant in Ethiopia. And it has a relatively high level of productivity as compared to the main staple crop, tef, and the possibility of using in traditional injera-making.

### Donors' interest in rice development

Following the development of NRRDSE, a number of fundable projects were developed and shared to potential donors. A few of such projects are funded and are currently under implementation.

<sup>506</sup> ILO STAT (http://bit.ly/2oIwFux)

<sup>507</sup> Worldbank World Development Indicators, 27/4/2017 update

<sup>508</sup> ITU Country ICT Data (until 2015)

<sup>&</sup>lt;sup>509</sup> Ibid.

<sup>&</sup>lt;sup>510</sup> AFDB Socio Economic Database

<sup>&</sup>lt;sup>511</sup> Questionnaire former Focal Point for Ethiopia, Aug 8, 2017.

<sup>&</sup>lt;sup>512</sup> The Federal Democratic Republic of Ethiopia, Ministry of Agriculture and Rural Development, National Rice Research and Development Strategy(NRRDS)—Ethiopia, 2009.

<sup>513</sup> Ibid

### Positioning of rice development and NRDS within priority policies

The Ethiopian government has in place agricultural development policies and strategies including NRRDSE in line with the overall strategy framework of Agricultural Development Led Industrialization (ADLI) formulated in 1991. ADLI, which has been the Government's overarching policy to date,<sup>514</sup> places a very high priority on accelerating agricultural growth and achieving food security. Agriculture is also a main focus of the government's poverty reduction strategy.<sup>515</sup>

#### Authorization status of NRDS

The NRRDSE has already been developed, approved by the ministry and became a ministerial document. It has been implemented with a number of its targets achieved.

### Existence of champions such as high-ranking ministry officials who support NRDS

The governance structure put in place has significantly helped in sustaining the implementation process of the NRDS. Although it is difficult to say specifically which internal government champion is leading rice development, the minister of agriculture has been very supportive about conducting CARD activities in general.

### Government structure for NRDS implementation

Ministry of Agriculture and Natural Resources at the federal level and Regional Bureaus of Agriculture at the regional level are responsible for NRDS development and implementation. Currently the Senior Researcher (Plant Pathology) and Crop Research Director at Ethiopian Institute of Agricultural Research (EIAR) is assigned to be a focal point.

As the name of the strategy (National Rice Research and Development Strategy of Ethiopia) indicates, the Ethiopian government has put emphasis on research, thus the task force members are composed of officers from the ministry and research institutions. There is the NRRDSE technical committee that is supposed to be organized quarterly. The committee is actually working and organizes meetings once or twice a year.

515 Ibid

<sup>514</sup> Ethiopian Agricultural Transformation Agency "Ethiopian Agriculture and Strategies for Growth," 2017

#### 4.19.2. Output

#### Status of the NRDS process

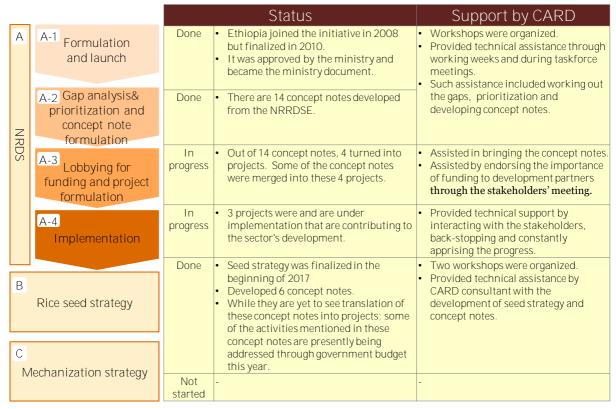


Figure 45: Status of NRDS Process in Ethiopia

## List of CARD-labeled projects

These CARD-labeled projects are/were implemented in Ethiopia according to the CARD Secretariat.

Table 54: List of CARD-labeled projects in Ethiopia

Name of the Project	Donor	Durati on	Modal ity	Budget		Area of Intervention (Geographic)	Outputs/Activities
Project for	JICA	2010-	Techni	630	Capacity	Whole country	(i) Research systems for FRG approach
Enhancing		2015	cal	million	building,		on Ethiopian agricultural research system
Development and			Coope	JPY	Research		is strengthened.; (ii) On grain seed
Dissemination of			ration				production, rice farming, as well as other
Agricultural							priority areas, development and
Innovations through							improvement of appropriate technologies
Farmer Research							takes place using FRG approach; (iii)
Groups (FRGs)							Skills of researchers for technology
							information preparation is strengthened.
Promoting Crop	JICA	2011-	Private	99.431	Production,	Tigray region	(i) Number of rice growing farmers is
Diversification and		2015	Sector	million	Post-Harvest		increased; (ii) Improved production and
Advanced			Partne	JPY	Processing,		milling technologies are introduced; (iii)
Technologies in			rship		Extension		Farmers' revenue is improved through
Tifray, Ethiopia-an							crop (rice/green gram) diversification
Opportunity to							
Improve Famer's							
Livelihoods and							

Food Security.							
Project for	JICA	2015-	Techni	827	Capacity	Fogera	(i) Appropriate technologies are identified
Functional		2020	cal	million	building,		by the National Rice Research and
Enhancement of the			Coope	JPY	Dissemination		Training Centre and are disseminated to
National Rice			ration				rice farmers in the country; (ii) Capacity
Research and							of the National Rice Research and
Training Centre							Training Centre (NRRTC) is
(EthioRice)							enhanced ;(iii) Appropriate technologies
							and information become available for rice
							industry.

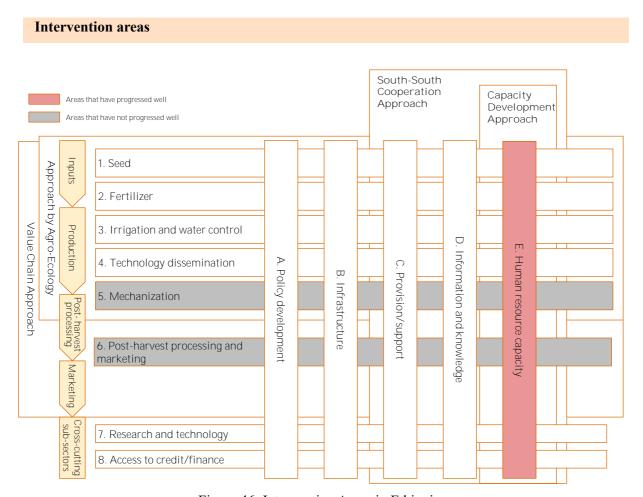


Figure 46: Intervention Areas in Ethiopia

The CARD focal point considers that an area of progress was the strengthening of <u>7. National rice</u> <u>research capacity</u>. Given the recent introduction of rice in the country, building research capacity both in terms of facilities and human resource was the priority agenda. Now, the country has a rice-specific research and training center funded by the government.

<u>E. Human resource development</u> was also a priority issue identified, and a lot of effort was expended on ensuring human capacity in the country. The national rice research and training center at Fogera was officially opened in October 2017 in the presence of top policy makers (the prime minister or his representative, regional president, donors, and other relevant stakeholders). The research center was

uniquely designed to also provide training for all rice sector actors.

Although Ethiopia emphasized development in research in its strategy, this did not hamper the development of other areas in the rice sector value chain. Their strategy had a positive impact on the sector as a whole. However, <u>5. Rice mechanization</u> and <u>6. Value addition</u> to rice cultivation have not progressed well. This is due to the lack of skilled manpower especially in research. Further, the interest of private actors to do business in rice mechanization and value addition is still limited.

#### 4.19.3. **Outcome**

#### **Human resource development**

As mentioned, Ethiopia has been strengthening its national rice research capacity; given the relatively recent introduction of rice in the country, building research capacity both in terms of facilities and human resource was the priority agenda.

## Project formulation and implementation

#### Contributions to increase in rice sector projects funded by the government and donors

In Ethiopia, in conjunction with the development of NRRDSE, rice was recognized as a millennium crop, which was a key factor for understanding its importance. The designed implementation plans at the national and regional levels have played a crucial role in financial and human resource allocation of the government. Also a number of donor projects were and are under implementation that are contributing to the sector's development.

#### Contributions to efficient, effective, and strategic project formulation

The design of the strategies has helped in (i) establishing stakeholders' linkages and collaboration, (ii) setting priority investment areas, (iii) demonstrating the importance of identified priority issues to policy makers at the regional and federal levels, and (iv) creation of a rice governance structure (national rice R&D steering committee, national technical committee, national rice secretariat, and regional focal persons). This has helped obtain due attention for rice R&D, especially in regard to public investment for rice research and training in the country.

#### Contribution of the CARD focal point in promoting projects

The establishment of the CARD focal point within the Ministry of Agriculture and Natural Resources has helped in creating linkages between the relevant stakeholders, especially through the national rice secretariat based within the Ministry of Agriculture and Natural Resources.

Contributions to correlative improvements and timing adjustments between governments and donors

The NRDSSE has assisted in aligning the different projects for synergy and collaboration. The

different public and donor funded rice projects were more or less aligned in addressing the challenges of rice sector in the country.

#### 4.19.4. Impact

#### Quantitative impact

Table 55: Production, consumption, and self-sufficiency of rice in Ethiopia

(1000MT)	2008	2009	2010	2011	2012	2013	2014	2015	2016	2017
Production of rice (paddy) FAO <sup>516</sup>	71	103	90	89	121	92	132	140	136	N/A
Production of rice (paddy) USDA <sup>517</sup>	N/A									
Production of rice (milled) USDA <sup>518</sup>	N/A									
Consumption of rice (milled) USDA <sup>519</sup>	N/A									
Self-sufficiency of rice <sup>520</sup>	N/A									

Table 56: Production targets of rice in NRDS

(1000MT)	2008	2018
Irrigation fed 521	107	1174
Rain fed highland <sup>522</sup>	118	570
Rain fed lowland 523	273	2214
Total	498	3,959

#### Qualitative impact

#### Application to other crops

CARD has played a catalytic role in bringing together policy makers, researchers, development partners, private actors and farmers through the aforementioned activities in an integrated manner, which makes CARD a unique initiative in promoting rice sector development. Indirectly, it has also contributed to the recognition of the need to have specific R&D strategy for other important crops in Ethiopia, with the NRRDSE serving as a model strategy.

<sup>516</sup> FAO STAT database "Crops" (http://www.fao.org/faostat/en/#data/QC) 10/1/2018 update

<sup>517</sup> Calculated based on United States Department of Agriculture (USDA) PSD online database "Grains" 8/10/2017 update

 $<sup>^{518}</sup>$  USDA PSD online database "Grains" 8/10/2017 update

<sup>(</sup>https://apps.fas.usda.gov/psdonline/app/index.html#/app/downloads?tabName=default)  $^{519}$  lbid.

<sup>&</sup>lt;sup>520</sup> Calculated based on USDA PSD online database "Grains" 8/10/2017 update

<sup>&</sup>lt;sup>521</sup> Supra note 512. <sup>522</sup> Ibid.

<sup>523</sup> Ibid.

#### 4.19.5. Success factors and challenges

#### **Success factors**

#### **■**Government

#### The importance of rice for the national economy and/or food security

In Ethiopia, linked with the development of NRRDSE, rice was recognized as the millennium crop, which was a key factor for understanding its importance and facilitating implementation.

#### Challenges

#### **■**Government

#### Government structure for implementation

The decentralization of the government is one of the challenges. The priorities at country level are not necessarily reflected in regional policies. Even if the central government selects a few regions as priority areas for rice cultivations, it happens that the regional strategies of these regions do not necessarily consider rice as important.

#### Number and capacity of government officials

Overall, there is limited human capacity to implement the different priority interventions identified in the NRRDE. In most cases, regional focal persons lack the required skills.

#### Continuity of CARD focal point /taskforce/high-ranking officials

The turnover of key government officials is another challenge. Even though the capacity of the officials including those in leadership roles within the Ministry has been improved, once they received training they are moved to other positions.

#### Other government policies

Public intervention in rice is very large. On the other hand, the Ethiopian government tends to set strict regulations on private sector due to the influence of socialism in the administration. Thus, it is not easy for private companies to start agri-business in Ethiopia, and the lack of commitment from private actors in developing the national rice value chain is an issue.

# 4.20 **Group 2: Gambia**

## 4.20.1. Context/background

## **Basic Information of the country**

Republic of The Gambia				A		
Exchange rate (2017) <sup>524</sup>	44 GMB=1	USD				
Land 525	11,295 sqkm					
Population (2016) 526	2,009,648					
Climate <sup>527</sup>	Tropical; l	not, rainy season (June	F.C.	To the same of the		
	to Novemb	er); cooler, dry season	Ò			
	(November	to May); hot, rainy		12/1		
	season (J	une to November);				
	cooler, dry	season (November to				
	May)					
Languages <sup>528</sup>	English, M	andinka, Wolof, Fula,				
	other indige	enous vernaculars				
Ethnic Groups (2013 est.) 529		Mandinka/Jahanka Fu	lani/Tı	ukulur/Lorobo, Wollof,		
Lumie Groups (2013 est.)		Jola/Karoninka, Serahuleh, Serere, Manjago, Bambara,				
		Creole/Aku Marabout,				
Per capita GDP (2017) 530		490.06 USD per capita				
Per capita GDP Growth rate (	$(2017)^{531}$		3	%		
Population growth rate (2016	) 532		2.11	%		
Age composition of population	on	0-14 years: 37.88%				
(2016 est.) <sup>533</sup>		(male 382,215/female 379,029)				
		15-24 years: 20.64%				
		(male 204,979/female 209,866)				
		25-54 years: 33.92%				
			(male 333,875/female 347,779)			
		55-64 years: 4.14%				
		(male 39,978/female 43,				
		65 years and over: 3.42%				
	(male 32,011/female 36,739)					
Population % between 15-54	54.56 %		%			
Unemployment rate (both so (2016) <sup>535</sup>	ex, age15+)	29.7 %				

<sup>524</sup> Oanda https://www.oanda.com/lang/ja/currency/converter/ (31st July 2017)
525 CIA (Central Intelligence Agency) "The World Factbook"
526 Ibid.
527 Ibid.
528 Ibid.
529 Ibid.
530 IME

<sup>530</sup> IMF 531 Ibid.

<sup>1514.
532</sup> CIA (Central Intelligence Agency) "The World Factbook"
533 Ibid.
534 Ibid.
535 ILO STAT (http://bit.ly/2oIwFux)

FDI Inflow (2015) 536	11	Million USD
Internet penetration (% of Individuals using the Internet) (2015) 537	17.12	%
Mobile penetration (Mobile-cellular telephone subscriptions) (2015) <sup>538</sup>	137.85	%
Consumer Price Index growth (1960-2016) 539	5.54	

#### Information on the country's rice sector

#### Level of rice demand

Rice is a staple crop. Its annual consumption is approximately 100 kg per person.<sup>540</sup> Rice consumption is 70% of consumption of staples.<sup>541</sup> Apart rice, groundnuts and maize are staples.<sup>542</sup> According to the estimation by the government, the national rice demand in metric tons will increase from 224,700 tons in 2013 to 273,800 tons in 2024.<sup>543</sup>

#### The importance of rice for the economy and food security

The government treats rice very importantly, because Gambia imports millions of US dollars' worth of rice per year.

The country has a long history of rice importation to meet its deficit in rice. The dependency on imports to meet the national rice deficit predisposes the food security situation in Gambia to the vulnerability of volatile global market trends. Decline in national rice production has significantly increased the dependency of rural population on imported rice, thus reducing their savings and net income. Income generated from other farming and off-season farm activities are inevitably used to procure imported rice. Improved rice production and productivity will have positive rural income-effect and scarce foreign exchange saving-effect. All of these will have positive impact on overall national socioeconomic growth.

#### Donors' interest in rice development

The country has seen increase funding coming from donors such as IFAD, WB, IDB and AfDB on rice related activities.

539 AFDB Socio Economic Database

<sup>536</sup> Worldbank World Development Indicators, 27/4/2017 update

<sup>537</sup> ITU Country ICT Data (until 2015)

<sup>&</sup>lt;sup>538</sup> Ibid.

<sup>540</sup> Calculated based on USDA PSD online database "Grains" 8/10/2017 update and CIA (Central Intelligence Agency) "The World Factbook"

<sup>&</sup>lt;sup>541</sup> Meeting with CARD Consultant, Nov 1, 2017.

<sup>542</sup> Ibid.

<sup>&</sup>lt;sup>543</sup> Gambia, Ministry of Agriculture, "National Rice Development Strategy(NRDS)" 2014

#### Positioning of rice development and NRDS within priority policies

Rice is given a high priority in national development agenda and food security policy-related documents including the national Poverty Reduction Strategy Paper 2007-2011 (PRSP II), Program for Accelerated Growth and Employment 2011-2015 (PAGE), and PAGE II covering the period 2017-2020.

Although NRDS is the baseline document for rice development in Gambia, alignment of NRDS with the Gambia National Agricultural Investment Plan 2011-2015 (GNAIP) and its successor plan, which are major agricultural documents in the country is not clear, nor is the National Development Plan.

#### Authorization status of NRDS

The NRDS has already been developed, validated and approved, and it is being used to formulate rice projects.

#### Existence of champions such as high-ranking ministry officials who support NRDS

There were no comments on whether the government has a rice champion. In general, the existence of the focal person, task force members and support from the government have contributed to the progress of NRDS implementation.

#### Government structure for NRDS implementation

The Director-General of the National Agricultural Research Institute (NARI), the Ministry of Agriculture is in charge of the development and implementation of NRDS. The CARD focal point from the Ministry sensitizes the key actors and participates in the formulation of rice project documents.

National Rice Development Steering Committee was established to provide the ministry, NARI and local governments with opportunities to discuss planning, evaluation and review of NRDS progress.

## 4.20.2. Output

## Status of the NRDS process

		Status	Support by CARD
Α	A-1 Formulation and launch	Done • The NRDS was developed in 2014.	Organized workshops.     Provided technical assistance through working weeks and during taskforce meetings.
NRDS	A-2 Gap analysis& prioritization and concept note formulation	Not started • Gambia did not develop concept notes for the NRDS, but they did so for the RSDS.	Such assistance included working out the gaps, prioritization and developing concept notes.
SC	A-3 Lobbying for funding and project formulation	Not started -	-
	A-4 Implementation	In progress • There were 2 CARD-labelled projects. One project was based on the NRDS.	Supported government officials through follow ups.
В	Rice seed strategy	<ul> <li>The seed strategy was developed in 2015.</li> <li>Concept notes were developed for RSDS in early 2016.</li> <li>Drafted but not approved yet.</li> </ul>	Provided technical assistance through CARD consultant with the development of the seed strategy and concept notes.
C	lechanization strategy	Not started	-

Figure 47: Status of NRDS Process in Gambia

## List of CARD-labeled projects

These CARD-labeled projects are/were implemented in Gambia according to the CARD Secretariat.

Table 57: List of CARD-labeled projects in Gambia

Name of the		Durati	Modal		Area of	Area of	
Project	Donor	on	ity	Budget	Intervention	Intervention	Outputs/Activities
Troject		OII	ity		(Sub-Sector)	(Geographic)	
Commercial	AfDB	2014-	Loan	19.27	Value chain	Central River	2,500ha of land rehabilitated, 40,000 farmers
Agriculture		2019		million		Region	reached (70% women),500 young entrepreneurs
and Value				USD		(CRR), West	trained, 3 large scale processing plants
Chain						Coast	established, capacity of stakeholders enhanced
Management						Region(WCR)	
Project						, North Bank	
						Region(NBR)	
Agriculture	AfDB	2016-	Loan	8.4	Value chain	Upper River	(i) 500ha of irrigation land developed; (ii)
Value Chain		2020		million		Region	Farming equipment provided (17 power tillers,
Developmen				USD			30 threshers, 3 warehouses with 100MT
t Project							capacity); (iii) Beneficiaries trained (20 ToT, 300
							for GAP, 300 for crop husbandry, 300 for post-
							harvest, 18 for farm equipment maintenance);
							(iv) Inputs provided (NPK 100 tons, Urea 50
							tons, Seeds 25 tons); (v) 6 dry floors provided.

#### **Intervention areas**

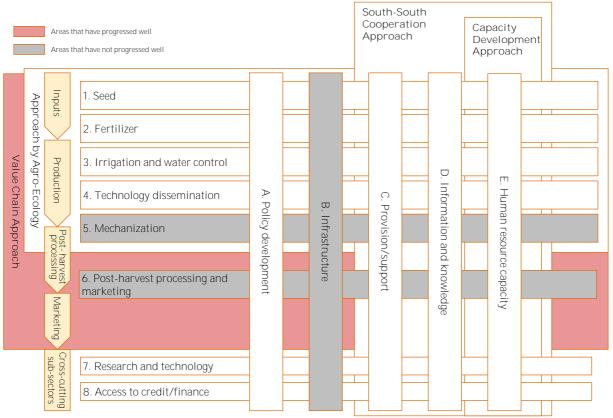


Figure 48: Intervention Areas in Gambia

On the one hand, the rice <u>value chain</u> is a success area for the government, due to the good projects formulated. Also <u>E. Capacity building</u> showed good progress as the capacity of researcher on rice value chain was enhanced, and farmers were trained on rice production value chain management techniques.

On the other hand, areas such as <u>6. Processing and marketing</u> still remain a major challenge to the development of the rice sector in this country, as the prerequisite <u>B. infrastructure</u> for the above mentioned areas is underdeveloped and insufficient. Also, while Gambia is interested, the <u>5. Mechanization</u> strategy has yet to be developed.

#### 4.20.3. **Outcome**

#### Human resource development

Information exchange and mutual personnel exchanges have been an integral part of CARD's human resource development for the Gambia. For example, an annual workshop in Japan is held for relevant officials and other stakeholders from the Anglophone and Francophone countries of Africa, so that the

participants can share the best practices of the respective countries.

#### Project formulation and implementation

#### Contributions to increase in rice sector projects funded by the government and donors

The Gambian government is currently collaborating with development partners in funding numerous projects such as Nema, AVCDP and FASDEP on land for rice production.

#### Contributions to efficient, effective, and strategic project formulation

The NRDS served as a reference tool for better implementation of rice projects. It helped guide the government in using government resources judiciously for the effective implementation of projects.

#### Contribution of the CARD focal point in promoting projects

The existence of the focal person and task force members has contributed to sanitizing the key actors and having them participate in the formulation of rice project documents.

#### Contributions to correlative improvements and timing adjustments between governments and donors

No concrete examples were mentioned. However, as all projects and government development strategies on rice were created based on the NRDS, it is expected that good correlation and timing adjustment are promoted.

#### 4.20.4. Impact

## Quantitative impact

Table 58: Production, consumption, and self-sufficiency of rice in Gambia

(1000MT)	2008	2009	2010	2011	2012	2013	2014	2015	2016	2017
Production of rice (paddy) FAO <sup>544</sup>	38	79	100	51	54	70	47	50	60	N/A
Production of rice (paddy) USDA <sup>545</sup>	38	78	102	51	54	71	15	54	49	55
Production of rice (milled) USDA <sup>546</sup>	25	51	66	33	35	46	31	45	32	36
Consumption of rice (milled) USDA <sup>547</sup>	115	116	171	180	188	190	185	195	195	200
Self-sufficiency of rice <sup>548</sup>	21.7%	44.0%	38.6%	18.3%	18.6%	24.2%	16.8%	23.1%	16.4%	18.0%

<sup>544</sup> FAO STAT database "Crops" (http://www.fao.org/faostat/en/#data/QC) 10/1/2018 update

(https://apps.fas.usda.gov/psdonline/app/index.html#/app/downloads?tabName=default)

<sup>&</sup>lt;sup>545</sup> Calculated based on United States Department of Agriculture (USDA) PSD online database "Grains" 8/10/2017 update

<sup>&</sup>lt;sup>546</sup> USDA PSD online database "Grains" 8/10/2017 update

<sup>548</sup> Calculated based on USDA PSD online database "Grains" 8/10/2017 update

Table 59: Production targets of rice in NRDS

(1000MT)	2008	2018
Total <sup>549</sup>	N/A	N/A

## 4.20.5. Success factors and challenges

#### **Success factors**

#### **■**Government

#### Authority of the NRDS

According to government officials, the NRDS document was always regarded as very important in the Gambia, and it has served as a baseline document for rice development whereby it promoted government intervention in the sector.

#### Challenges

#### **■**Government

#### Financial resources

CARD activities by the Gambian government is limited due to the lack of funding. This funding issue has limited the interaction with other countries, and the government has missed opportunities to exchange experience among member countries

#### **Bureaucracy**

Bureaucracy has delayed the approval process of the NRDS documents.

#### **■**Other

#### ICT infrastructure for communication

The lack of ICT technology and infrastructure has led to difficulty in communication via email and other electronic means.

\_

<sup>549</sup> Supra note 543.

# 4.21 Group 2: Liberia

## 4.21.1. Context/background

## **Basic Information of the country**

Republic of Liberia				
Exchange rate (2017) <sup>550</sup>	90 LRD=1USD			
Land 551	111,369 sql	Km .		
Population (2016) 552	4,299,944			
Climate <sup>553</sup>	Tropical; h	not, humid; dry winters	مريخ المنظمة ا منظمة المنظمة	WATER SALVE
	with hot d	ays and cool to cold	4	
	nights; wet	, cloudy summers with		
	frequent he	avy showers		
Languages <sup>554</sup>	English, so	ome 20 ethnic group		
	languages	few of which can be		
	written or u	sed in correspondence		
Ethnic Groups (2008 est.) 555		Kpelle, Bassa, Grebo, Gio, Mano, Kru, Lorma,		Iano, Kru, Lorma, Kissi, Gola
Per capita GDP (2017) 556		491.653 USD per capita		USD per capita
Per capita GDP Growth rate	$(2017)^{557}$		3	%
Population growth rate (2016) 558		2.44 %		%
Age composition of population		0-14 years: 42.3%		
$(2016 \text{ est.})^{559}$		(male 917,354/female 901,627)		
		15-24 years: 18.9%		
		(male 400,013/female	412,86	59)
		25-54 years: 31.32%		

	65 years and over: 3.17%				
	(male 66,658/female 69,689)				
Population % between 15-54 years <sup>560</sup>	52.22	%			
Unemployment rate (both sex, age15+)	6.9	9/0			
$(2016)^{561}$		70			
FDI Inflow (2015) <sup>562</sup>	3	Million USD			

55-64 years: 4.3%

(male 669,630/female 677,321)

(male 89,264/female 95,519)

554 Ibid. 555 Ibid.

<sup>550</sup> Oanda https://www.oanda.com/lang/ja/currency/converter/ (31st July 2017)
551 CIA (Central Intelligence Agency) "The World Factbook"

<sup>552</sup> Ibid. 553 Ibid.

<sup>&</sup>lt;sup>556</sup> IMF

<sup>557</sup> Ibid.

<sup>558</sup> CIA (Central Intelligence Agency) "The World Factbook"

<sup>&</sup>lt;sup>559</sup> Ibid.

<sup>560</sup> Ibid. 561 ILO STAT (http://bit.ly/2oIwFux)

<sup>&</sup>lt;sup>562</sup> Worldbank World Development Indicators, 27/4/2017 update

Internet penetration (% of Individuals using the Internet) (2015) <sup>563</sup>	4.56	%
Mobile penetration (Mobile-cellular telephone subscriptions) (2015) <sup>564</sup>	25.87	%
Consumer Price Index growth (1960-2016) 565	4.02	

#### Information on the country's rice sector

#### Level of rice demand

Rice is a staple crop, and its annual consumption is approximately 133 kg per person which is the highest in all of Africa.<sup>566</sup> Apart from rice, maize, soybeans and groundnuts are major staples in the country.<sup>567</sup>

#### The importance of rice for the economy and food security

Rice is given high priority because the demand for rice exceeds local production by a large margin; in 2016 Liberia spent about 88.7 million USD on the import of long grain rice and rice was the third most imported commodity in value after PMS (Petrol) and AGO (Diesel). The gap between demand and local production is met through the importation of rice from countries such as China, Thailand and the US. The large importation of rice puts pressure on country's trade balance and foreign currency earnings. Given the social and political significance of rice in Liberia, there is a strong need to increase domestic rice production. <sup>570</sup>

#### Donors' interest in rice development

For Liberia, concept notes have not been turned into donor projects. However, according to the CARD focal point, many potential donors have expressed interest when CARD Consultants conveyed to them about ensuring that Liberia move from concept notes to practical project implementation. Unfortunately they have not been able to get to the next level.

#### Positioning of rice development and NRDS within priority policies

According to the CARD focal point, rice is given a low priority in the country's economic policy-related documents, but it is given high priority in the country's food security-related documents. The NRDS was inspired by goals and objectives in Liberia's Food and Agriculture Policy Statement

<sup>565</sup> AFDB Socio Economic Database

<sup>563</sup> ITU Country ICT Data (until 2015)

<sup>564</sup> Ibid.

<sup>&</sup>lt;sup>566</sup> Ministry of Agriculture, National Rice Development Strategy(NRDS) - Monrovia, Liberia, 2012.

<sup>&</sup>lt;sup>567</sup> Interview with CARD Consultant, Nov 1, 2017.

<sup>&</sup>lt;sup>568</sup> Ministry of Commerce & Industry, "Annual Trade Bulletin," 2016

<sup>&</sup>lt;sup>569</sup> Supra note 566.

<sup>570</sup> Ibid.

developed in 2008 and is consistent with the CAADP.

#### Authorization status of NRDS

Liberia's NRDS has been developed and approved by the ministry in 2012. Although NDRS is a baseline document for rice development in Liberia, very little has been done in terms of implementation of the NRDS as anticipated.

#### Existence of champions such as high-ranking ministry officials who support NRDS

The NRDS was not fully supported by the entire Ministry. The various taskforces also did not have the capacity to function due to reasons such as the lack of human resources — only a few committed staff members were available to see through the process.

#### Government structure for NRDS implementation

The focal point is the Executive Director of the Ministry of Agriculture who is in charge of the development and implementation of NRDS in Liberia.

Task force members comprise officials who belong to the Ministry of Agriculture, some from research institutes, and one from an NGO. There is no implementation mechanism established by the government, and basically all meetings related to CARD are funded by the CARD Secretariat.

## 4.21.2. Output

#### Status of the NRDS process

		Status	Support by CARD
Α	A-1 Formulation and launch	In progress  The NRDS was developed in 2012, but not approved or launched, and very little has been done in terms of implementation of the NRDS as anticipated.	<ul> <li>Task force was set up.</li> <li>Workshops were organized.</li> <li>Provided technical assistance through working weeks and during taskforce meetings.</li> </ul>
NRDS	A-2 Gap analysis& prioritization and concept note formulation	Done • 5 concept notes were developed.	Such assistance included working out the gaps, prioritization and developing concept notes.
SC	A-3 Lobbying for funding and project formulation	Not started • Liberia most of the NRDS concept notes were never turn in to full proposal.	-
	A-4 Implementation	Not - started	-
В	Rice seed strategy	<ul> <li>Developed a draft seed strategy in 2016.</li> <li>Developed concept notes.</li> <li>Drafted but not approved yet.</li> </ul>	Provided technical assistance by CARD consultant with the development of seed strategy and concept notes.
C	lechanization strategy	Not - started	-

Figure 49: Status of NRDS Process in Liberia

#### List of CARD-labeled projects

No CARD-labelled projects have been implemented in Liberia according to the CARD Secretariat.

#### **Intervention areas**

Although the projects were not implemented, the CARD focal point said that <u>1. Rice seed</u> <u>development</u> has progressed well. The CARD initiative has spurred rice seed development in Liberia which ultimately led to the enactment of the Seed Act and the establishment of the Seed Board.

<u>7. Research</u> had sprung up around rice seed multiplication through the Ministry's research station, CARI and AfricaRice.

However, <u>5. Mechanization</u> has been very slow, and there is currently no policy on mechanization in the country. Another area where not much work has been done is <u>2.fertilizer</u>, according to the focal point.

#### 4.21.3. **Outcome**

#### **Human resource development**

The training of agronomist in rice development research in the country has been a success. As a result, there are now personnel working on rice development issues in Liberia, such as through AfricaRice.

#### **Project formulation and implementation**

#### Contributions to increase in rice sector projects funded by the government and donors

None of the concept notes became a full proposal for project implementation. Although there were indeed projects that have been carried out, it is hard to gauge whether there has been an increase in government-funded projects due to limited time monitoring. It seems that NRDS has not yet contributed to increasing the projects.

#### Contributions to efficient, effective, and strategic project formulation

N/A (CARD-labeled projects were not formulated)

#### Contribution of the CARD focal point in promoting projects

Implementing structure for NRDS in Liberia has not been coherent and functional as unit. The focal point said that he has been lobbying by himself for rice projects.

Contributions to correlative improvements and timing adjustments between governments and donors N/A (CARD-labeled projects were not formulated)

#### 4.21.4. Impact

#### Quantitative impact

Table 60: Production, consumption, and self-sufficiency of rice in Liberia

(1000MT)	2008	2009	2010	2011	2012	2013	2014	2015	2016	2017
Production of rice (paddy) FAO <sup>571</sup>	295	293	296	290	291	270	237	286	309	N/A
Production of rice (paddy) USDA <sup>572</sup>	287	294	297	290	298	270	237	251	270	270
Production of rice (milled) USDA <sup>573</sup>	181	185	187	184	183	170	149	186	170	170
Consumption of	331	385	402	384	455	460	450	420	420	430

<sup>571</sup> FAO STAT database "Crops" (http://www.fao.org/faostat/en/#data/QC) 10/1/2018 update

<sup>&</sup>lt;sup>572</sup> Calculated based on United States Department of Agriculture (USDA) PSD online database "Grains" 8/10/2017 update

<sup>&</sup>lt;sup>573</sup> USDA PSD online database "Grains" 8/10/2017 update

<sup>(</sup>https://apps.fas.usda.gov/psdonline/app/index.html#/app/downloads?tabName=default)

rice (milled) USDA <sup>574</sup>										
Self-sufficiency of rice <sup>575</sup>	54.7%	48.1%	46.5%	47.9%	40.2%	37.0%	33.1%	44.3%	40.5%	39.5%

Table 61: Production targets of rice in NRDS

(1000MT)	2008	2018
Total <sup>576</sup>	199	879

## 4.21.5. Success factors and challenges

**Success factors** 

#### Authority of the NRDS

CARD Consultant mentioned as a success factor that at least NRDS worked as a baseline document.

#### Challenges

#### **■**Government

## Ownership and support from high-level government officials

There was very limited commitment from the Liberian government on the NRD. Also, despite the good development of seed policy in Liberia and the fact that CARD has given the Liberian government assistance in drafting a seed strategy, the government has not responded. As a result, Liberia's seed strategy development has been slow.

#### Financial resources

The lack of funding at the national level to finance the planned activities has been a major challenge for the development of NRDS projects, among others.

#### **Bureaucracy**

Because of bureaucratic red tape, the approval process of the strategy documents have been slow, even though no one in the Liberian government has disagreed with the necessity of such documents.

#### **■**Other

#### ICT infrastructure for communication

The lack of sufficient ICT infrastructure such as computers and stable internet access has hampered smooth communication between the CARD Secretariat and the focal point.

Ī

<sup>574</sup> Ibid

<sup>&</sup>lt;sup>575</sup> Calculated based on USDA PSD online database "Grains" 8/10/2017 update

<sup>&</sup>lt;sup>576</sup> Supra note 566569.

# 4.22 Group 2 Rwanda

## 4.22.1. Context/Background

## **Basic country information**

Republic of Rwanda					
Exchange rate (2017) <sup>577</sup>	811.150 RWF = 1USD				
Land <sup>578</sup>	26,338				
Population (2016) <sup>579</sup>	12,988,423				
Climate <sup>580</sup>		two rainy seasons	Or		
	,	o April, November to			
	• / .	aild in mountains with			
		ow possible		La participation of the second	
Languages <sup>581</sup> (2002 est.)	7	da (official), French			
	` '	nglish (official),			
	,	Kiswahili, used in			
		centers), other,			
<b>500</b>	unspecified				
Ethnic groups (2014 est.) <sup>582</sup>		Hutu (Bantu) 84%, Tutsi (Hamitic) 15%, Twa (Pygmy) 1%			
Per capita GDP (2017) 583	(2.2.1) 504	754.194 USD per capita			
Per capita GDP Growth rate	` ′	6.1 %			
Population growth rate (2016	*	2.53   %			
Age composition of population	on	0-14 years: 41.53%			
$(2016 \text{ est.})^{586}$		(male 2,719,248/female	e 2,6%	4,688)	
		15-24 years: 18.87%	1.00	<b>5</b> 000)	
		(male 1,226,141/female	e 1,22	5,009)	
		25-54 years: 32.93%	- 2 12	4.064)	
		(male 2,142,936/female 55-64 years: 4.09%	e 2,13	4,064)	
		•	າຍາ າາ	35)	
		(male 249,447/female 282 65 years and over: 2.58%		.5)	
		(male 138,834/female		(1)	
Population % between 15-54	vears <sup>587</sup>	(maic 130,034/10maic	51.8	0/0	
Unemployment rate (both s		2.4	9/0		
$(2016)^{588}$		<b>∠.</b> r	, •		
FDI inflow (2015) <sup>589</sup>			323	Million USD	

 $<sup>^{577}</sup>O$ anda, https://www.oanda.com/lang/ja/currency/converter/  $(31\,^{st}$  July 2017)

<sup>&</sup>lt;sup>578</sup>CIA (Central Intelligence Agency), "The World Factbook"

<sup>&</sup>lt;sup>579</sup>Ibid. <sup>580</sup>Ibid. <sup>581</sup>Ibid.

<sup>&</sup>lt;sup>582</sup>Ibid. <sup>583</sup> IMF

<sup>584</sup> Ibid. 585 CIA (Central Intelligence Agency) "The World Factbook"

<sup>586</sup> Ibid. 587 Ibid. 588ILO STAT (http://bit.ly/2oIwFux)

<sup>&</sup>lt;sup>589</sup>Worldbank World Development Indicators, 27/4/2017 update

Internet penetration (percentage of	18	%
individuals using the Internet) (2015) <sup>590</sup>		
Mobile penetration (mobile-cellular	70.48	%
telephone subscriptions) (2015) <sup>591</sup>		
Consumer Price Index growth	3.05	
(1960-2016) 592		

#### Information on the country's rice sector

#### Level of rice demand

Rice started becoming popular in the 2000s and is now replacing traditional staple crops such as maize and beans, especially in the cities. The people of Rwanda consume a lot of imported rice, indicating a strong demand for rice. Per capita consumption in 2008 was 6.1 kg/year but is increasing, and is expected to reach 15.6 kg/year in 2018.<sup>593</sup>

#### The importance of rice for the economy and the food security

Rice is an important crop that is contributing to both food security and the national economy, and is therefore a priority for the government. Also, rice is seen as an income-generating crop and is becoming increasingly attractive for farmers.

#### Donors' interest in rice development

Compared to the time when the NRDS was formulated, donor interest in the development of the rice sector has declined. While they have invested adequately in rice, especially in infrastructure projects—most of which have recently ended or will be completed soon—some donors are shifting attention to other crops.

#### Positioning of rice development and NRDS within priority policies

The rice strategy was referred to in the Strategic Plan for the Transformation of Agriculture in Rwanda, Phase 3 (2012-2017) (PSTA III), with which it is in alignment. Pillar 3 of the Strategic Plan is the value chain, which covers all the areas of production including seed farm organizations and technologies. Rice is a priority and will therefore require special focus. Strategic Plans are understood to be implementation frameworks for the CAADP agenda.

#### Authorization status of NRDS

Donors tend to determine areas and priorities for intervention based on the topics identified in the

<sup>&</sup>lt;sup>590</sup>ITU Country ICT Data (until 2015)

<sup>&</sup>lt;sup>592</sup>AFDB Socio Economic Database

<sup>&</sup>lt;sup>593</sup>Ministry of Agriculture And Animal Resources, "National Rice Development Strategy (2011-2018)", August 2013

Strategic Plan. Once they decide to focus on rice, the NRDS can be regarded as the master strategy, as donor groups and stakeholders have validated the document and the Ministry of Agriculture and Animal Resources (MINAGRI) has given official approval. In addition, NRDS is clearly mentioned in PSTA III.

#### Existence of champions such as high-ranking ministry officials who support NRDS

The then-Minister of Agriculture took the lead when Rwanda joined CARD in 2011. She was very passionate about marshland development and confident about the potential it offered the country. Some projects including Rural Community Support Project (RCSP) of KOICA were formulated as a result of her leadership.

#### Government structure for NRDS implementation

The CARD focal point is the Director General of Agriculture Development of MINAGRI. The NRDS taskforce members consist of the Director General of Agriculture Development of MINAGRI and an officer from the department, as well as 3 officers from the Rwanda Agricultural Board (RAB) rice program who comprise the head and other staff of the program.

Previously there was a platform for stakeholders in the rice sector for NRDS development that was organized by CARD, but this forum has not been very active since the NRDS was approved. The CARD Secretariat suggested the establishment of a Rice Steering Committee at the end of 2014 and the government agreed.

In addition to the forum set up specifically for CARD/NRDS, there are coordination meetings for the agricultural sector as a whole.

- 1) Sectoral meetings: the Agriculture Working Group is a forum held annually in which all donors participate and which is based on the Strategic Plan. Under the Working Group are sub-sector groups for discussing specific crop issues.
- 2) Seasonal meetings: a joint sector review is organized twice a year where stakeholders—including MINAGRI, the Ministry of Trade, Industry and EAC Affairs, rice millers, and farmers—discuss planning and post-harvest evaluation.

## 4.22.2. Output

## Status of the NRDS process

		Status	Sup	port by CARD
A	A-1 Formulation and launch	<ul> <li>Started to develop the NRDS</li> <li>Conducted a survey in 2008 information for NRDS.</li> <li>NRDS was revised in 2013 to PSTA III.</li> </ul>	and 2009 to collect  The C sent to be aligned with	shops was organized. ARD consultant was o help the nment/task force in ng, identifying potential
NRDS	A-2 Gap analysis& prioritization and concept note formulation	<ul> <li>Identified potential areas fo</li> <li>Developed more than 10 cor</li> </ul>	rice. areas	for rice, and developing pt notes.
DS	A-3 Lobbying for funding and project formulation	<ul> <li>4 concept notes were transformers</li> <li>The then-Minister brought of developed based on the NRI partners for funding, and Kontrol</li> <li>formulated.</li> </ul>	oncept notes notes OS to development	ed in bringing concept
	A-4 Implementation	<ul> <li>There are 5 CARD-labeled p</li> <li>Most of these projects funds and donors will end by the e</li> </ul>	d by the government specife of next year. • Work	o consultant is sent for ic tasks as needed. shop was scheduled in out postponed.
В	Rice seed strategy	<ul> <li>Joined the rice seed initiative rice seed roadmap in 2015.</li> <li>The development of concept within this year.</li> </ul>	notes will be done notes will be done The coassist	ded technical assistance g the development of oadmap . onsultant will be sent to in the concept notes opment.
C N	lechanization strategy	<ul> <li>The mechanization strategy 2010.</li> <li>The development or implem concept notes has not yet states.</li> </ul>	was established in Suppomechation of the entation	ort was provided for anization policy opment.

Figure 5010: Status of NRDS Process in Rwanda

## List of CARD-labeled projects

These CARD-labelled projects are/were implemented in Rwanda according to the CARD Secretariat.

Table 62: List of CARD-labeled projects in Rwanda

Name of the Project	Donor	Durati on	Modality	Budget	Area of Intervention (Sub-Sector)	Area of Intervention (Geographic)	Outputs/Activities
Project for	JICA	2010-	Technical	620	Production,	Ngoma	(i) The rice cultivation techniques of
Increasing Crop		2013	cooperation	million	Extension		farmer organizations are improved;
Production with				Yen			(ii) The management capacity of
Quality							farmer organization is improved; (iii)
Extension							Local government officers,
Services in the							agronomists and other
Eastern Province							players/supporters engaged in
							agricultural extension provide quality
							services.
Development of	JICA	2014-	Grant	1.549	Irrigation,	Ngoma	Rehabilitation of (i) hillside (120 Ha)
Irrigation		2017		billion	Infrastructure		irrigation and (ii) marshland (35 Ha)
Scheme in				Yen			irrigation in Ngoma district
Ngoma District							
Rural	KOIC	2014-	Grant	12.5	Extension of	Southern and	(i) Marshland area to be used for rice

Community	A	2018		million	rice cultivation	Eastern	cultivation will be increased by 700
Support Project				USD	area, Production	provinces	Ha; (ii) The rice cultivation capacity
(RCSP)							of farmers will be improved
Smallholder	JICA	2014-	Technical	8	Production,	Southern (3	(i) Improve market orientation of rice
Market-oriented		2019	Cooperation	million	Extension	districts) and	growers; (ii) Enhance extension
Agriculture			_	USD		Eastern (4	services
Project (SMAP)						districts)	
						provinces	
the Project for	JICA	2017-	Grant	2.077	Irrigation,	Rwamagana	Improve the agricultural productivity
Rehabilitation of		2022		billion	Infrastructure	District	in Rwamagana District, Eastern
Irrigation				Yen			Province by irrigation infrastructure
Facilities in							rehabilitation.
Rwamagana							
District							

#### **Intervention areas** South-South Cooperation Capacity Areas that have progressed well Approach Development Areas that have not progressed well Approach Inputs 1. Seed Approach by Agro-Ecology 2. Fertilizer Value Chain Approach 3. Irrigation and water control Production $\Box$ Information and knowledge A. Policy development Human resource capacity 4. Technology dissemination Provision/support Infrastructure 5. Mechanization Post- harvest processing 6. Post-harvest processing and marketing Marketing Cross-cutting sub-sectors 7. Research and technology 8. Access to credit/finance

Figure 51: Intervention Areas in Rwanda

According to the focal point, the government has achieved some progress in marshland development, which has been their main focus in past years. For marshland development, Rwanda invested in the area of <u>3. Irrigation and water control</u> by building <u>B. Irrigation infrastructures</u> and <u>E. Deploying irrigation engineers</u> to help farmers with water distribution. Such interventions (RSSP1 and 2) rehabilitated 6,440 ha of marshlands areas for rice cultivation, that are now producing 77,280 tons of

paddy rice per year.<sup>594</sup>

1. Production of quality seed and 7. Research of new local brands are the areas that require more interventions and improvements. Sufficient amounts of good quality seeds are not available due to the absence of an efficient public seed production and distribution system. The research capacity of Rwanda is not high enough to enable the creation of new seeds by local brands. The government has no choice but to introduce seeds from Asia (e.g. China), which are resistant to temperature but not necessarily preferred by the local population.

Despite efforts to accelerate <u>5. Mechanization</u> (production-level), the government officials consider its progress to have been slow up until now because farmers are still following traditional rice cultivation practices.

#### 4.22.3. **Outcome**

#### **Human resource development**

CARD provided training opportunities to Rwandan rice researchers and research technicians as well as extension officers to improve skills in the rice value chain. This training was conducted in partnership with IRRI and JICA. One example of good capacity development experience is that Rwandan scientists learned about seed production and breeding technologies from the Philippines through this training.

#### Project formulation and implementation

Contributions to increase in rice sector projects funded by the government and donors

MINAGRI understands that government funding as well as donor funding increased with regard to marshland development. At the same time, not all of the projects were started after the launch of the NRDS, and so they consider NRDS to have been partially, but not solely, responsible for the increase in rice projects.

In relation to donor interest, according to the CARD focal point, it was originally only a few development partners who were driving rice development in the country. They believe that the NRDS contributed to attracting more donors and supported their understanding of the situation regarding rice.

<sup>&</sup>lt;sup>594</sup> Ministry of Agriculture and Animal Resources, "LWH-RSSP," http://www.lwh-rssp.minagri.gov.rw/rssp/

#### Contributions to efficient, effective, and strategic project formulation

NRDS facilitated the articulation of the government's desires and compiled them into a document in an actionable manner. People believe that thanks to the existence of the NRDS, donors were able to identify where the government really needs external support. Hence better planning, coordination among stakeholders, and efficient allocation of budget were possible. However, in terms of the formulation and implementation of projects, little activity has been observed since about 3 years ago.

#### Contribution of the CARD focal point to the promotion of projects

Initially, a taskforce was formed and some concept notes were transformed into projects in collaboration with the CARD Secretariat. Some respondents said that there was a stronger commitment from the government at that time. Nowadays, marketing of concept notes is not always possible for the CARD focal point, who oversees a diverse range of crops without a coordinator who can focus exclusively on rice.

Contributions to correlative improvements and timing adjustments between governments and donors No concrete examples were mentioned.

# 4.22.4. Impact Quantitative impact

Table 63: Production, consumption, and self-sufficiency of rice in Rwanda

(1000MT)	2008	2009	2010	2011	2012	2013	2014	2015	2016	2017
Production of rice (paddy) FAO <sup>595</sup>	82	81	67	81	84	94	73	97	111	N/A
Production of rice (paddy) USDA <sup>596</sup>	82	82	68	82	85	89	N/A	N/A	N/A	N/A
Production of rice (milled) USDA <sup>597</sup>	53	53	44	53	55	58	N/A	N/A	N/A	N/A
Consumption of rice (milled) USDA <sup>598</sup>	78	73	79	93	115	98	N/A	N/A	N/A	N/A
Self-sufficiency of rice <sup>599</sup>	67.9%	72.6%	55.7%	57.0%	47.8%	59.2%	N/A	N/A	N/A	N/A

<sup>&</sup>lt;sup>595</sup> FAO STAT database "Crops" (http://www.fao.org/faostat/en/#data/QC) 10/1/2018 update

<sup>&</sup>lt;sup>596</sup> Calculated based on United States Department of Agriculture (USDA) PSD online database "Grains" 8/10/2017 update

<sup>&</sup>lt;sup>597</sup> USDA PSD online database "Grains" 8/10/2017 update, for milling rate 2013. (https://apps.fas.usda.gov/psdonline/app/index.html#/app/downloads?tabName=default)

<sup>(</sup>https://apps.tas.asta.gov/pstomme/app/moex.nom//app/downloads.tab/vame\_dolar

<sup>&</sup>lt;sup>599</sup> Calculated based on USDA PSD online database "Grains" 8/10/2017 update

Table 64: Production targets for rice in the NRDS

(1000 MT)	2008	2018
Irrigated <sup>600</sup>	66	369
Rain-fed upland <sup>601</sup>	-	-
Rain-fed lowland <sup>602</sup>	-	5
Total	66	374

#### 4.22.5. Success factors and challenges

#### **Success factors**

#### **■**Government

#### The importance of rice for the national economy and/or food security

Rice is a priority crops in Rwanda as a commodity that contributes to food security and the economy, which has resulted in investment by the government and donors in marshland development

#### Ownership and support from high-level government officials

The Minister of Agriculture took the lead in formulating projects for marshland development, and the area of irrigated marshland has doubled since the 2000s.

#### **■**Other

#### Other government policies

The government subsidizes fertilizers. In addition, at the end of each rice season, the government invites representatives of farmers and processors to a meeting organized to discuss and fix the price of paddy rice. Such subsidies and meetings (and fair prices decided during these meetings) consequently motivate farmers to continue cultivating rice in the following season.

#### Challenges

#### **■**Government

#### Authority/level of CARD focal point

A high-ranking official who is responsible for multiple crops inevitably devotes little time to one crop (rice). Also, when the government was invited to the CARD General Meeting, there were difficulties in deciding who in the Ministry and RAB should be participating.

#### Continuity of CARD focal point/taskforce/high-ranking officials

The NRDS is not necessarily well-shared within the government due to changes in human resources, including the Minister of Agriculture. There was little time available for a handover briefing for the

<sup>600</sup> Supra note 593.

<sup>601</sup> Ibid. 602 Ibid.

new CARD focal point.

## Number and capacity of government officials

Full implementation of the NRDS has been limited due to the lack of sufficient personnel within MINAGRI, especially under the CARD focal point as well as related institutions such as the Rwanda Agriculture Board.

## Government structure for implementation

A Rice Steering Committee has not yet been established to mobilize resources, facilitate coordination, and follow-up on NRDS implementation.

#### Financial resources

Not all the activities described in the NRDS are implemented due to financial constraints within MINAGRI.

#### ■CARD Secretariat

#### Provision of personnel

Dispatching CARD Consultants was helpful, but having permanent staff in the country or more frequent visits would have been better for increasing the visibility of CARD.

#### Financial resources

CARD should be extended with a larger budget with which to operate.

## Number and capacity of human resources

Due to the limited number of staff under the CARD Secretariat, the time allocated for each process was not sufficient to carry out the planned work.

#### ■SC members and Partner Organizations

## Incentive to participate

The involvement and ownership of development partners in Rwanda was not especially high. Some donors are shifting to other crops as they believe they have invested sufficiently in rice and now should look at other crops, too.

#### Number and capacity of human resources

Communication between headquarters and country offices is a big challenge.

#### **■**Other

#### Indicators and baseline data

Once NRDS is established, the major activity of the CARD Secretariat is to organize workshops. However, the current system does not provide baseline data for understanding the outcomes/impacts of such workshops. For instance, records of the number of participants at workshops as well as monitoring the level of participants' understanding of the topics discussed would be helpful in demonstrating the contribution made by CARD.

#### Awareness of CARD

The awareness and visibility of CARD in the country, particularly by donors, is extremely limited. CARD/NRDS is not discussed in key meetings such as agricultural working groups where relevant government agencies and donors gather regularly.

# 4.23 Group 2: Togo

## 4.23.1. Context/background

## **Basic Information of the country**

Togolese Republic				45	
Exchange rate (2017) <sup>603</sup>	601.999 XOF=1USD				
Land 604	56,785 sqkm				
Population (2016) 605	7,756,937				
Climate <sup>606</sup>	Tropical; 1	not, humid in south;			
	semiarid in	north			
Languages <sup>607</sup>	French, Ew	e and Mina (the two			
	major Afric	an languages in the			
	south), Kab	ye (sometimes spelled		July July	
	Kabiye) and	d Dagomba (the two			
	major Afric	an languages in the			
	north)				
Ethnic Groups (2014 est.) <sup>608</sup>		African (37 tribes; largest and most important are E Mina, and Kabre), European and Syrian-Lebanese			
Per capita GDP (2017) 609			•		
Per capita GDP Growth rate	(2017) 610			%	
_	,				
Population growth rate (2016				%	
Age composition of population	on	0-14 years: 40.44%			
$(2016 \text{ est.})^{612}$		(male 1,573,363/female 1,563,267) 15-24 years: 19.34%			
		(male 749,002/female 751,571)			
		25-54 years: 32.58%			
		(male 1,255,524/female 1,271,804)			
		55-64 years: 4.27%			
		(male 156,249/female 1		9)	
		65 years and over: 3.37		2)	
Population % between 15-54	(male 112,845/female 1	148,22 51.92	3)   %		
Unemployment rate (both sex, age15+)					
$(2016)^{614}$		6.8	9/0		
FDI Inflow (2015) 615		258	Million USD		

<sup>&</sup>lt;sup>603</sup> Oanda <a href="https://www.oanda.com/lang/ja/currency/converter/">https://www.oanda.com/lang/ja/currency/converter/</a> (31st July 2017)

<sup>604</sup> CIA (Central Intelligence Agency) "The World Factbook"

<sup>605</sup> Ibid. 606 Ibid. 607 Ibid. 608 Ibid. 609 IMF

<sup>610</sup> Ibid.

<sup>611</sup> CIA (Central Intelligence Agency) "The World Factbook"

<sup>612</sup> Ibid.

<sup>613</sup> Ibid. 614 ILO STAT (http://bit.ly/2oIwFux)

<sup>615</sup> Worldbank World Development Indicators, 27/4/2017 update

Internet penetration (% of Individuals	7.12	0/0
using the Internet) (2015) 616		, ,
Mobile penetration (Mobile-cellular	67.71	0/
telephone subscriptions) (2015) <sup>617</sup>	07.71	70
Consumer Price Index growth	2.22	
(1960-2016) <sup>618</sup>	2.22	

#### Information on the country's rice sector

#### Level of rice demand

In Togo, rice consumption ranks third after maize and sorghum, and it is widely consumed in both the rural and urban areas. The increase in consumption per capita of this commodity in Togo is growing strongly, with an average rate of population increase of 2.4% per annum. 619 The national annual per capita consumption of white rice averages 15 kg, representing 90,000 tons for a population of 6 million inhabitants.620

#### The importance of rice for the economy and food security

Rice has gained importance in Togo, although in some sense, it is not a high ranked crop in the ministry. Yet, it remains as one of the main crops in the national strategy, and the rice sector has been identified to be among the promising sectors chosen to revive Togolese agriculture. The development of rice production in Togo is a three-pronged issue: sovereignty and food security, the reduction of the volume of imports, and economic and social growth.

According to available statistics, local rice production can supply barely half of the country's needs, and the deficit is being made up by imports. These imports rose from 36,270 tons in 2000 to 73,976 tons in 2008, an increase of 103%. In terms of value, the cost of the imports during the same period rose from 2.048 billion FCFA to 4.166 billion FCFA.<sup>621</sup>

#### Donors' interest in rice development

Although many projects have been initiated and financed after the finalization of NRDS in 2010 including those of IFAD, WB, the West African Development Bank (BOAD) and the Arab Bank for Economic Development in Africa (BADEA), due to the instability of the government, the donors/financial partners cut relations with Togo for some years prior to 2015. The government seems to have been able to rebuild trust with financial partners through implementing the National

618 AFDB Socio Economic Database

<sup>616</sup> ITU Country ICT Data (until 2015)

<sup>619</sup> Republic of Togo, Ministry of Agriculture, Livestock and Fisheries (MAEP), "National Rice Development Strategy

<sup>620</sup> Ibid.

<sup>621</sup> Ibid.

Agriculture and Food Security Investment Program (PNIASA).

## Positioning of rice development and NRDS within priority policies

The National Agricultural Investment and Food Security Plan (PNIASA) which was rooted in the ECOWAP/CAADP indicates that the Togolese government has been placing the emphasis on growth market crops such as maize, rice, sorghum, cassava, yam, and beans. The NRDS has been aligned with CAADP, and the PNIASA reflects the contents of NRDS. As the second phase of the CAADP document, the PNIASAN (National Agriculture and Food Security Investment Program) was created as a framework for intervention in the agricultural sector up to 2026. According to the government officials, the NRDS is being implemented through the PNIASAN projects.

#### Authorization status of NRDS

NRDS finalized and validated in November 2010. The country's seed strategy was nationally validated by the secretary general in 2016.

#### Existence of champions such as high-ranking ministry officials who support NRDS

The implementation of projects to support the rice sector in Togo is linked to the political will of the Togolese government. However, the government does not have a rice champion due to several changes of the government and focal points.

#### Government structure for NRDS implementation

An officer at the Direction des semences agricoles et plants, the Ministry of Agriculture, Livestock and Hydraulics is the focal point and is in charge of the development and implementation of NRDS.

The current focal point is originally a seed focal point. Generally, NRDS and seed focal points are different; however, due to the unstable structure of focal points, the seed focal point is currently playing both roles.

As alluded to, the institutional framework on NRDS development is one of the main challenges. This is caused mainly due to the government having changed the focal points and the NRDS task force in particular many times. Contrary to the seed task force's admirable performance, NRDS task force is not functional and dynamic.

-

<sup>622</sup> Republique Togolaise, Le ministère de l'agriculture, de l'elevage et de la peche, "le Programme national d'investissement agricole et de sécurité alimentaire (PNIASA)"

## 4.23.2. Output

## Status of the NRDS process

		Status	Support by CARD
A	A-1 Formulation and launch	Done • NRDS finalized and validated in N 2010.	<ul> <li>Workshops was organized.</li> <li>CARD consultant was sent to help the government/task force in drafting, identifying potential areas for rice, and</li> </ul>
NRDS	A-2 Gap analysis& prioritization and concept note formulation	The government has started to dr notes after the validation and pric projects.	aft concept developing concept notes.
DS	A-3 Lobbying for funding and project formulation	• Some projects have been initiated	<ul> <li>Assisted in bringing concept notes.</li> <li>Visited financial partners with the task force.</li> </ul>
	A-4 Implementation	<ul> <li>There are 11 CARD-labeled project</li> <li>The government is increasing the rice sector projects with other fur</li> </ul>	number of specific tasks as needed.
В	Rice seed strategy	<ul> <li>Seed strategy national validation secretary general in 2016.</li> <li>Started to draft concept notes after validation and prioritized projects not approved yet.</li> </ul>	in development of seed er the strategy.
C	lechanization strategy	Not - started	-

Figure 52: Status of NRDS Process in Togo

# List of CARD-labeled projects

These CARD-labelled projects are/were implemented in Togo according to the CARD Secretariat.

Table 65: List of CARD-labeled projects in Togo

Name of the Project	Donor	Duratio n	Modali ty	Budget	Area of Intervention (Sub-Sector)	Area of Intervention (Geographic)	Outputs/Activities
Development	BADEA,	2006-	Loan	1.5	Irrigation,	Prefecture of	Rehabilitation of 89 ha, and
Project of the	Banque Ouest	2016		billion	Infrastructure,	Bas-Mono	development of 496.5 ha of irrigated
Lower Mono	Africaine de			FCFA	Mechanization,		perimeter. Supply of agricultural
Valley (PBVM)	Développeme				Post-harvest		equipment and machinery:
	nt (BOAD),				Processing		cultivators, combine harvester,
	IMF, Togo						construction of storage warehouse,
							and development of access roads
Agricultural Land	BOAD, Togo	2006-	Loan	9.76	Irrigation,	Prefecture of	Development of 600 ha of irrigated
Improvement and		2017		billion	Infrastructure,	Zio	perimeter. Supply of farm
Rehabilitation				FCFA	Mechanization,		machinery: farm tractors, combine
Project of the					Post-harvest		harvester, sorting machine,
Mission-Tové					Processing,		construction of a storage shop, and
(PARTAM)					Access to		development of access roads
					Credit		_
Kara Region Rice	Arab Bank for	2011-	Loan	2.95	Irrigation,	Region of Kara	Development of 448 ha shallows on
Perimeter	Economic	2016		billion	Infrastructure,		8 sites. /Opening of 9, 25 km access

Project (PDPR-K)	Development in Africa (BADEA), Togo			FCFA	Extension, Mechanization, Post-harvest Processing		roads. Construction of 3 stores and 8 drying areas. Acquisition of 4 tractors with accessories, 4 hullers, 5 threshing machines, and 11 power tillers with accessories
Project of Support to Agricultural Development in Togo (PADAT)	IFAD, Global Agriculture and Food Security Program (GAFSP), FEM		Loan, Grant	38.3 billion FCFA	Irrigation, Infrastructure, Mechanization, Post-harvest Processing		53,500 kits of fertilizers and seeds distributed. 613 training center for farmers with the building capacity of 2,912 OP. /Distribution of 100 hullers, 700 gins, 250 rawers / presses and 150 threshing machines for rice. /Construction of stores, equipment shelters, hangars, and micro irrigation kits. /Reforestation of 846 hectares.
Acquisition of Agricultural Equipment	India, Togo	2015	Loan	6.5 billion FCFA			172 tractors purchased. 5 excavators purchased. 5 hydraulic excavators and other agricultural equipment purchased.
Agricultural Productivity Program in West Africa (PAPAO- Togo)	IDA/WB	2012- 2016	Grant	8.12 billion FCFA	Irrigation, Infrastructure, Productivity Improvement, Extension,		Testing and providing of improved technologies. Creation of 3 ESOP seeds. Distribution of quality rice seed to cover 111050 ha.  /Strengthening the skills of the participants (training of researchers and technicians)
PASA (Agricultural Sector Support Program)	IDA/WB	2012- 2017	Loan	25.87 billion FCFA	Post-harvest Processing	-	Support for the creation of 10 new Service Firms in the POs (ESOP- Riz)
Rural Development Project of the Djagblé Plain (PDRD)	BADEA, BID, GdT	2013- 2016	Loan	9.6 billion FCFA	Irrigation, Infrastructure, Extension, Mechanization, Post-harvest Processing		Rehabilitation of 89 ha, and development of 496.5 ha of irrigated perimeter. Supply of agricultural machinery and equipment: farmers, threshing machine, construction of storage warehouse, development of access roads, and building capacity of 2000 workers.
Promotion and Dissemination of the Intensive Rice Farming System (Sri) in Agricultural Production Systems in Togo	Worldbank, Togo	2016	Grant	187 000 Euros	Extension		Training in the production of rice using the SRI technique. /Installation of the SRI plots on 832.5 ha distributed throughout the national territory.
Agricultural Land Planning Project of the Oti Plain (PATA-Oti)	OPEC Fund for International Development (OFID), GdT	2016- 2019	Loan	10.75 billion FCFA	Infrastructure, Mechanization, Marketing	the Oti	Development of 776 ha managed irrigated areas, and 71000 ha lowlands developed for rainfed cultivation. Acquisition of 11 tractors. Development of 5.5 km of agricultural tracks.
Project to Support the Structuring and Strengthening of Governance Capacities of the Rice Sector in Togo	UEMOA, Togo	Unkno wn (3 years)	Grant	0.23 billion FCFA	Structuring of rice producers	Whole country	Organization of rice farmers from grass-roots level to the national (federal) level

#### **Intervention areas**

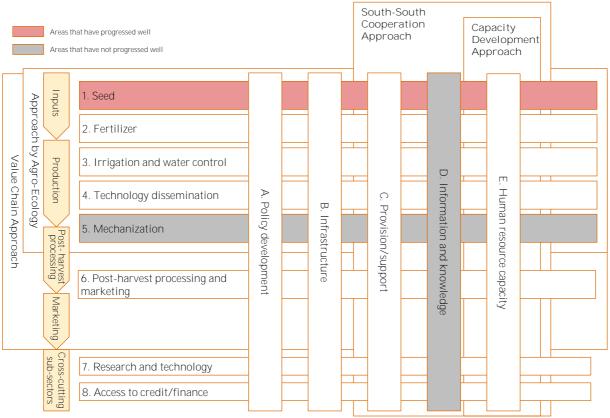


Figure 53: Intervention Areas in Togo

The focal point considers that the improved fields are <u>1. Seed</u> production and organization among producers. Producers' centers now belong to a network and all producers use the selected seeds. Seed and Plant Improvement Institute, and its control laboratory have been established, and this allows the seed sector to rejuvenate for a period of time, even when there is a shortage.

However, <u>5. Mechanization</u> has shown little progress. The number of tractors available in the fields remains insufficient for producers at the time of plowing and harvesting.

There is <u>D. Insufficient information</u> at the sector level, such as information on the availability of seed stock, seed value and others. Very few rice grain producers have access to rice seeds at the right time either because of a lack of information on the availability of stock, or because of a lack of knowledge on the value of the seed whose price is often deemed too high compared to the subsidized price or market price of grain rice.

Another area that was raised by the focal point was that the partnership between seed producers and grain rice producers remains to be strengthened. Very often, seed production does not meet the demand for improved seeds. The stakeholders are not organized enough to develop business relationships.

#### 4.23.3. **Outcome**

#### **Human resource development**

Through its consultants, the CARD initiative's technical support has strengthened government efforts in building the capacity of researchers. Following the preparation of the concept notes, these project documents are submitted to Togo's technical and financial partners. If there is funding for these projects, researchers will work with farmers to develop the rice sector in Togo.

#### Project formulation and implementation

#### Contributions to increase in rice sector projects funded by the government and donors

In regard to Togo, there were already initiatives on rice development but the CARD initiative's involvement has reinforced this existing initiative by drawing up and updating the NRDS. The government is also increasing the number of rice sector projects base on NRDS with other funding schemes (e.g. the Project to Support Agricultural Development in Togo implemented in collaboration with the West African Economic and Monetary Union (UEMOA)).

Further, drawing up the NRDS has significantly contributed to an increase of donor-funded projects as this strategy introduced a new development model for the rice sector, making the sector more attractive and more profitable.

#### Contributions to efficient, effective, and strategic project formulation

Projects are now well-planned, and they endorse the notion of management which is focused on results.

#### Contribution of the CARD focal point in promoting projects

The increase in the number of projects related to rice is mainly due to the priority given by the government to the rice sector. The focal point has contacted technical and financial partners to discuss funding the projects that were the outcome of the concept notes on rice seed.

Contributions to correlative improvements and timing adjustments between governments and donors

There were not concrete evidence suggesting improved correlation and timing, although the

government seed the improved synergies through the PNIASA and PNIASAN.

## 4.23.4. Impact

## Quantitative impact

Table 66: Production, consumption, and self-sufficiency of rice in Togo

(1000MT)	2008	2009	2010	2011	2012	2013	2014	2015	2016	2017
Production of rice (paddy) FAO <sup>623</sup>	86	121	110	112	161	260	148	141	137	N/A
Production of rice (paddy) USDA <sup>624</sup>	86	120	111	112	162	154	146	154	123	123
Production of rice (milled) USDA <sup>625</sup>	56	78	72	73	105	63	95	77	80	80
Consumption of rice (milled) USDA <sup>626</sup>	136	168	172	168	215	163	185	227	230	230
Self-sufficiency of rice <sup>627</sup>	41.2%	46.4%	41.9%	43.5%	48.8%	38.7%	51.4%	33.9%	34.8%	34.8%

Table 67: Production targets of rice in NRDS

(1000MT)	2008	2018
Irrigation fed 628	26	70
Rain fed highland 629	9	23
Rain fed lowland 630	51	140
Total	86	233

#### Qualitative impact

#### Establishment of other partner collaborations

Support from the CARD initiative also paved the road for the establishment of collaborations with other partners such as the Food and Agriculture Organization (FAO) and the United Nations Development Program (UNDP) in Togo, to whom the project proposals that were the outcome of the concept notes on rice seed were submitted for funding.

<sup>623</sup> FAO STAT database "Crops" (http://www.fao.org/faostat/en/#data/QC) 10/1/2018 update

<sup>624</sup> Calculated based on United States Department of Agriculture (USDA) PSD online database "Grains" 8/10/2017 update

<sup>625</sup> USDA PSD online database "Grains" 8/10/2017 update

<sup>(</sup>https://apps.fas.usda.gov/psdonline/app/index.html #/app/downloads?tabName=default)

<sup>627</sup> Calculated based on USDA PSD online database "Grains" 8/10/2017 update

<sup>628</sup> Supra note 619. 629 Ibid.

<sup>630</sup> Ibid.

## 4.23.5. Success factors and challenges

#### **Success factors**

#### **■**Government

#### Authority/level of CARD focal point

NRDS has been aligned with CAADP, and the PNIASA/ PNIASAN is based on the content of NRDS. Any project that is funded by development partners should receive an approval from the general secretary who is a strategic coordinator of PNIASA/ PNIASAN. This is a well-structured process, and it has contributed to the implementation of projects under the PNIASA/ PNIASAN which led to the implementation of NRDs.

#### Challenges

#### **■**Government

#### Government structure for implementation

The institutional framework is one of the main challenges that needs to be addressed. This is due mainly by the instability of the government causing many changes of focal points especially for the NRDS task force - contrary to the Seed Task force's admirable function, NRDS task force is not dynamic and functioning well.

#### Ownership and support from high-level government officials

The CARD in Togo should be more national government-driven. As this initiative is a major tool for the Togo government to develop the rice sector, it should not be regarded as a "JICA project".

#### <u>Incentives for rice development promotion</u>

There is lack of financial incentives for taskforce members to promote implementation. The task force's motivation is largely affected by provision of a budget or subsidies for their activities. For example, whether the task force receives a fee for coffee break at monthly meetings has a large impact on their motivation to develop and implement the NRDS, among others.

# 4.24 **Group 2: Zambia**

# 4.24.1. Context/Background

# **Basic country information**

Republic of Zambia					
Exchange rate (2017) <sup>631</sup>	8.82580 ZN	MW = 1USD			
Land <sup>632</sup>	752,618				
Population (2016) <sup>633</sup>	15,510,711			The state of the s	
Climate <sup>634</sup>	Tropical		O.	MI AMENI S	
Languages <sup>635</sup>	English (of	ficial) 1.7%, Bembe		-	
	33.4%, Nya	anja 14.7%, Tonga			
	11.4%, Loz	i 5.5%, Chewa 4.5%,			
	Nsenga 2.9	%, Tumbuka 2.5%,			
	Lunda (Nor	rth Western) 1.9%,			
	Kaonde 1.8	%, Lala 1.8%, Lamba			
	1.8%, Luva	le 1.5%, Mambwe			
	1.3%, Nam	wanga 1.2%, Lenje			
	1.1%, Bisa	1%, other 9.7%,			
	unspecified	0.2%			
Ethnic groups (2012 est.) <sup>636</sup>		·*		intly Shona; Ndebele is the	
		second largest ethnic g	roup),	other 0.4%, unspecified 0.2%	
Per capita GDP (2017) <sup>637</sup>		1342.215 USD per capita			
Per capita GDP Growth rate	` ′		3.5	%	
Population growth rate (2016			2.94	%	
Age composition of population	on	0-14 years: 46.08%			
$(2016 \text{ est.})^{640}$		(male 3,590,466/female	e 3,55	6,756)	
		15-24 years: 20%			
		(male 1,550,183/female	e 1,55	2,706)	
		25-54 years: 28.65%			
		(male 2,239,661/female	e 2,20	4,823)	
		55-64 years: 2.91%			
		(male 211,039/female 2		56)	
		65 years and over: 2.35%			
	(1)	(male 158,827/female 206,094)			
Population % between 15-54	years <sup>641</sup>		48.65	%	

<sup>631</sup> Oanda, https://www.oanda.com/lang/ja/currency/converter/ (31st July 2017)
632 CIA (Central Intelligence Agency), "The World Factbook"
633 Ibid.
634 Ibid.
635 Ibid.
636 Ibid.
637 IMF
638 Ibid.
639 CIA (Central Intelligence Agency) "The World Factbook"

 <sup>639</sup> CIA (Central Intelligence Agency) "The World Factbook"
 640 Ibid.
 641 Ibid.

Unemployment rate (both sexes, aged	7.4	%
15+) (2016) <sup>642</sup>		
FDI inflow (2015) 643	1583	Million USD
Internet penetration (percentage of	21	%
individuals using the Internet) (2015) <sup>644</sup>		
Mobile penetration (mobile-cellular	74.47	%
telephone subscriptions) (2015) <sup>645</sup>		
Consumer Price Index growth	8.9	
$(1960-2016)^{646}$		

#### Information on the country's rice sector

#### Level of rice demand

Rice is becoming an important staple food in Zambia, as evidenced by its increased consumption both in terms of total volume as well as on a per capita basis. In the 10 years between 2005/6 and 2014/15, the total consumption of rice increased from 24,673 MT to 59,728 MT, and per capita consumption increased from 2.15kg to 4.11kg.<sup>647</sup> With the increase in population and per capita consumption anticipated, it is expected that rice consumption will continue to grow in the coming years.<sup>648</sup>

#### The importance of rice for the economy and food security

Although rice production has also increased within the same period - from 13,964 MT in 2005/6 to 25,514 MT in 2014/2015, it has not kept pace with consumption growth, and the deficit was met by imports, mainly from Asia.<sup>649</sup> Currently rice is the only crop with a deficit, and this deficit has been increasing each year, putting increasing strain on the trade balance, and food security.

Increased rice production is also regarded as a contributing factor in enhancing the living standards of farm households. Over 70% of the population depends on agriculture for their livelihoods and 67% of the labor force is engaged in agriculture.<sup>650</sup> In a country that has mainly been producing maize, rice is important for crop diversification and sustainable agriculture.

#### Donors' interest in rice development

Although rice is still a relatively new crop in Zambia, donors such as JICA, FAO, the WB, the AfDB, and IFAD have rice projects or projects with rice components, indicating their interest in rice

<sup>646</sup>AFDB Socio Economic Database

<sup>642</sup>ILO STAT (http://bit.ly/2oIwFux)

<sup>&</sup>lt;sup>643</sup>Worldbank World Development Indicators, 27/4/2017 update

<sup>&</sup>lt;sup>644</sup>ITU Country ICT Data (until 2015)

<sup>645</sup> Ibid.

<sup>&</sup>lt;sup>647</sup>The Ministry of Agriculture, "Second National Rice Development Strategy 2016-2020", July 2016

<sup>648</sup>Ibid.

<sup>649</sup> Ibid.

<sup>650</sup> Ibid.

development in the country.

# Positioning of rice development and NRDS within priority policies

The Ministry of Agriculture (MA) has recognized rice as a strategic commodity that contributes to food security and the reduction of import bills, in addition to contributing to improvements in income and employment for rural communities. This recognition has led to rice being identified as one of the 9 crops supported by the Farmer Input Support Program (FISP) along with maize, sorghum, groundnuts, soy beans, sunflower, cotton, and orange maize. Rice is also recognized as a crop targeted by the Food Reserve Agency.

The NRDS is aligned with the government's National Agriculture Investment Plan (NAIP) under the CAADP.

#### Authorization status of NRDS

The NRDS was revised and approved by both the Minister of Agriculture and the Permanent Secretary in July 2016. A wide range of stakeholders were invited to the validation meeting. Furthermore, about 500 copies were distributed to other ministries, and agriculture-related officials in every region and sub-region of Zambia were given copies. Copies were also quickly shared with members of parliament to ensure awareness and recognition.

#### Existence of champions such as high-ranking ministry officials who support NRDS

Zambia understandably does not yet have a "rice champion" as rice is a relatively new crop in the country. However, the Permanent Secretary is very receptive to CARD support and through sensitization, increased support is expected and future champions will be nurtured.

#### Government structure for NRDS implementation

The Deputy Director, Crop Production Branch, Department of Agriculture is appointed as the CARD focal point and headed the taskforce for NRDS development.

The Zambia Consortium for Accelerated Rice Development (ZCARD) was established in order to oversee the implementation of the NRDS, ensuring stakeholder coordination and lobbying for resources. Members include both public and private sector players appointed by the Permanent Secretary of the MA. The Permanent Secretary initially chaired ZCARD, but the role was later delegated to the Director of the Department of Agriculture due to the Permanent Secretary's busy schedule. The Agricultural Consultative Forum (ACF), an NGO, functions as the ZCARD Secretariat.

# 4.24.2. Output

# Status of the NRDS process



Figure 54: Status of NRDS Process in Zambia

#### List of CARD-labeled projects

These CARD-labelled projects are/were implemented in Zambia according to the CARD Secretariat.

Table 68: List of CARD-labeled projects in Zambia

Name of the		Durati			Area of	Area of	
Project	Donor	on	Modality	Budget		Intervention	Outputs/Activities
Troject					(Sub-Sector)	(Geographic)	
Food Crop	JICA	2012-	Technical	210	Research,	Eastern	(i) Strengthen ZARI research capabilities
Diversification		2015	cooperatio	million	extension,	Lusaka,	in rice cultivation and rice-seed breeding;
Support Project			n	Yen	seed,	Southern,	(ii) Utilize the findings and
Focusing on Rice					stakeholder	Western,	recommendations of research on extension
Production					linkages,	Northern, and	work in targeted areas; (iii) Improve the
(FoDis-R)					marketing	Muchinga	link between research and extension at
						provinces	MACO (Ministry of Agriculture and Co-
							operatives) and at the field level
Technical	JICA	2013-	Technical	212	Irrigation,	Whole country	(i)Through hands-on experience, practical
Cooperation		2017	Cooperatio	million	Capacity		skills
Project on			n	Yen	building		in design, construction, operation, and
Community-							maintenance of simple and permanent
based							irrigation facilities for smallholder
Smallholder							irrigation schemes are transferred to
Irrigation (T-							Technical Staff from TSB (ii) Through
COBSI)							hands
							-on experience, practical skills in

							construction, operation, and maintenance of simple and permanent irrigation weirs for smallholder irrigation weirs are transferred to MoA extension officers. (iii) Knowledge and skills of farmers in irrigated farming and operation and maintenance of simple and upgraded permanent irrigation schemes are improved.
Rice	JICA	2015-	Technical	367	Caacity	Northern,	(i) Effective technical packages for rice
Dissemination		2019	Cooperatio	million	Building	Luapula,	cultivation are formulated (ii) Capacity to
Project			n	Yen	(Research),	Muchinga,	conduct extension
					Extension,	Western,	activities is strengthened (iii).Capacity to
					Production	Eastern,	implement research activities are
					packages,	Copper-belt	strengthened (iv) Collaboration among the
					Collaboration	and Lusaka	stakeholders in rice subsector and their
					with	provinces	involvement are strengthened
					Stakeholders		

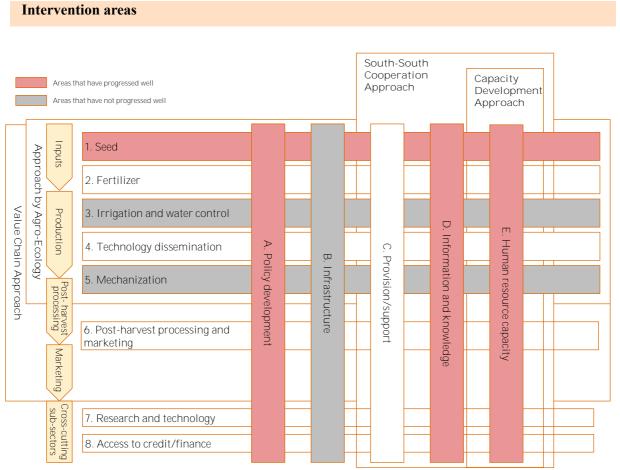


Figure 5511: Intervention Areas in Zambia

According to the focal point, the <u>1. Seed</u> sector has shown good progress. <u>A. Policy development</u> is progressing, with the rice seed sub-sector strategy being articulated to stakeholders, during which there has been <u>D. Information and knowledge sharing</u>. The FoDis-R and Rice Dissemination Project have both provided technical assistance in the rice seed sector, and <u>H. Human resource capacity</u> is

expected to be enhanced.

The focal point mentioned that the <u>3. Irrigation/water control</u> and <u>5. Mechanization</u> sub-sectors remain weak. Although there has been some intervention and interest from a potential donor in these areas, the private sector remains reluctant to buy-in as these are capital-intensive areas and are hence regarded as costly.

#### 4.24.3. **Outcome**

# **Human resource development**

For policy makers, a number of training sessions targeting taskforce members have been organized in Japan and third party countries. The provision of technical advice and information-sharing at these forums have contributed to the policy-making capabilities of participants as well as to boosting their morale.

An opinion was shared that the NRDS elaboration process prompted information and experience sharing between member countries, which contributed to knowledge and skill enhancement regarding rice development for policy makers.

#### Project formulation and implementation

# Contributions to increase in rice sector projects funded by the government and donors

An advisor to the Department of Agriculture at the MA mentioned that from around 2015, the rice component started to appear in WB, AfDB, IFAD, and FAO projects in Zambia. Although not all of these are CARD-labeled projects, these could be considered as the indirect outcome of the CARD initiative.

In addition, as one of the budget lines for crops under the government's crop diversification strategy, a new budget-line for rice was introduced this year. The government has committed about 30,000 USD to rice development in the 2017 budget, giving hope for increased funding on the part of the government.

#### Contributions to efficient, effective, and strategic project formulation

NRDS now functions as the point of reference for the MA in developing rice-related projects. For one donor project which will be ending soon, its second phase is being planned within the framework of NRDS II, in line with the strategic priorities of the Zambian government.

#### Contribution of the CARD focal point to the promotion of projects

In Zambia, the current CARD focal point is Deputy Director, Crop Production Branch, Department of Agriculture, who is in charge of crop production. Some respondents expressed the view that the CARD focal point's position and leaderships skills equip him with the required leverage to lobby for an increase in rice projects both within the government and among donors.

# Contributions to correlative improvements and timing adjustments between governments and donors

There were neither anecdotes nor concrete evidence suggesting improved correlation and timing between the government and donors at this point. However, the newly established ZCARD is expected to play this role, and all rice projects now report to ZCARD. If ZCARD operates well, these improvements may be realized in the future.

# 4.24.4. Impact

# Quantitative impact

Table 69: Production, consumption, and self-sufficiency of rice in Zambia

(1000MT)	2008	2009	2010	2011	2012	2013	2014	2015	2016	2017
Production of rice (paddy) FAO <sup>651</sup>	24	42	52	49	45	45	50	26	27	N/A
Production of rice (paddy) USDA <sup>652</sup>	24	41	53	48	45	45	N/A	N/A	N/A	N/A
Production of rice (milled) USDA <sup>653</sup>	16	27	35	32	30	30	N/A	N/A	N/A	N/A
Consumption of rice (milled) USDA <sup>654</sup>	26	32	40	37	40	40	N/A	N/A	N/A	N/A
Self-sufficiency of rice <sup>655</sup>	61.5%	84.4%	87.5%	86.5%	75.0%	75.0%	N/A	N/A	N/A	N/A

Table 70: Production targets for rice in the NRDS

(1000 MT)	2008	2018
Irrigated <sup>656</sup>	8	32
Rain-fed upland <sup>657</sup>	37	63
Rain-fed lowland <sup>658</sup>	3	32
Total	48	127

<sup>651</sup> FAO STAT database "Crops" (http://www.fao.org/faostat/en/#data/QC) 10/1/2018 update

<sup>652</sup> Calculated based on United States Department of Agriculture (USDA) PSD online database "Grains" 8/10/2017 update

<sup>653</sup> USDA PSD online database "Grains" 8/10/2017 update, for milling rate 2013.

<sup>(</sup>https://apps.fas.usda.gov/psdonline/app/index.html#/app/downloads?tabName=default)

<sup>655</sup> Calculated based on USDA PSD online database "Grains" 8/10/2017 update

<sup>656</sup> Supra note 647. 657 Ibid.

<sup>&</sup>lt;sup>658</sup> Ibid.

#### Qualitative impact

# Increased sensitization of the government, donors, and other stakeholders

Some respondents mentioned that although CARD was not the sole reason, it was one of the factors behind the gradual increase in government ownership and commitment towards rice development. The MA has been using the NRDS for policy lobbying, pitching rice as an important crop in terms of food security and a profitable cash crops at the high-level. Furthermore, although JICA experts have encouraged it, the decision to develop a revised NRDS emanated from the MA itself.

In addition, private sector participation in countrywide discussions on rice development was facilitated through the NRDS development and implementation process.

Donors now collectively have 10 projects that include rice components.

#### Receptiveness to crop specific approaches

According to the Advisor to the Department of Agriculture at the MA, the MA is very receptive to crop-specific approaches as a result of their CARD experience. This is beneficial for efforts to support the country's crop diversification strategy as CARD-like support for other crops is very much welcomed (the Advisor participates in and supports a CARD-like function for cassava).

# 4.24.5. Success factors and challenges Success factors

#### **■**Government

#### The importance of rice for the national economy and/or food security

According to a co-chair of the taskforce, by the time the NRDS was revised, the importance of the rice sector had become more apparent, with increasing demands and lagging production. Hence higher commitment was observed on the part of taskforce members to ensure the success of NRDS II formulation and implementation.

#### Authority/level of CARD focal point

Some of the stakeholders mentioned that the appointment of Deputy Director, Crop Production Branch, Department of Agriculture as the CARD focal point was appropriate for ensuring a successful CARD promotion. As the Deputy Director, he is adequately equipped with the authority necessary to influence other departments within the MA; the former FP was a principal and had difficulties exercising influence over and coordinating stakeholders. Additionally, several stakeholders have commented that this particular individual is very capable and has a strong political desire to develop

the rice sector in Zambia, which are important qualities for securing budget resources for the sector.

# Government structure for implementation

The Permanent Secretary of the Ministry of Agriculture initially chaired ZCARD, but the role was later delegated to the Director of the Department of Agriculture. According to a SC local office staff member, this was an important change because with the Permanent Secretary, meetings would suddenly be canceled and the initiative was seen as a strictly "government initiative", discouraging stakeholders (especially the private sector) from participation.

Furthermore, the ACF now functions as the ZCARD Secretariat. According to the co-chair of the taskforce, the ACF has a history of coordinating agricultural activities as an NGO and has both the experience and capacity to mobilize stakeholders, and is therefore suited to carrying out the day-to-day work in NRDS implementation.

# ■SC members and Partner Organizations

#### JICA's support

The Advisor to the Department of Agriculture who was dispatched by JICA played a major role in promoting CARD within the MA. CARD promotion is explicitly mentioned in the current advisor's TOR, and although there is no clear guidance on how advice and support should be provided, both the current and the former advisors were members of the taskforce and were involved in the discussions for drafting the revised NRDS. In fact, this advisor and other technical project advisors, also dispatched by JICA, encouraged the revision of the NRDS.

After the revised NRDS was adopted, the current advisor became a member of ZCARD. His support also extends to the ZCARD Secretariat, namely the ACF, allowing him to provide oversight internally and externally. Furthermore, he facilitated support for ACF operating costs through mobilizing funds accumulated by the MA through a Japanese grant project.

#### **■**Other

#### Availability of reliable statistics and evaluation of progress

Zambia allocates a budget every year to statistics, even on rice, and for government levels even below the district level, which would help to objectively showcase the achievements of CARD at a later stage of implementation.

#### Challenges

#### **■**Government

#### Financial resources

MA has limited financial resources for implementing the NRDS by themselves. The concept notes developed with the revised NRDS budgets 21 million USD for implementing the strategy, of which 10 million USD is already committed with ongoing projects and the rest is being sought.

# Number and capacity of government officials

According to some stakeholders, the MA has insufficient human resource capacity. To begin with, there is a lack of rice specialists in the country, and there are insufficient higher education institutions offering classes on rice. It took time for capacity development within the MA, as most of the officers had never studied rice. This was also the case for researchers and extension workers.

Furthermore, the CARD focal point, although commended for his leadership skills, has been tasked with multiple job duties as Deputy Director of the Crop Production Branch and has limited support staff, though this situation is expected to improve slightly as some staff are expected to come back from prolonged leave). Additionally, his leave from office for about 2 years during the CARD initiative meant that progress was very limited during this period.

The co-chair of the taskforce also pointed to the MA's capacity constraints regarding donor coordination and project management, which pose challenges for implementation.

#### Authority of the NRDS

There are currently 10 rice-related projects in Zambia, but only two are CARD-labeled projects. The MA has not yet been successful in fully institutionalizing the NRDS as the point of reference for rice development projects in Zambia.

#### Ownership and support from high-level government officials

Some stakeholders commented that commitment from high-level officials is a work in progress. This is understandable given that maize has been the country's main staple crop and rice is a relatively new addition, but it is a challenge for the implementation of NRDS.

#### Number and capacity of government officials

There was a period when the personal circumstances of the focal point, according to one stakeholder, contributed to a loss of leadership, which was one of the reasons for the limited implementation of

#### NRDS I.

#### **■**CARD Secretariat

#### Communication

There was lack of communication between country-level SC members and Partner Organizations. Whether this was due to strategy deficiencies or failure to implement the strategy could not be gauged from discussions with stakeholders at the country-level.

#### **Authority**

Without a financial mechanism, the CARD Secretariat lacks a powerful means of influencing donor coordination at the country-level.

#### ■SC members and Partner Organizations

#### Awareness of CARD

There is a lack of knowledge regarding CARD among some of the SC local offices, as CARD's follow-up was predominantly carried out at a high level. One SC local office staff member did not even know of CARD's existence, even when they were operating rice-related projects.

#### Communication between SC member representative and SC local office

A general disconnect between the HQ-level SC member participating in the SC and the SC local office was observed.

#### **■**Other

# Distribution of roles among the CARD Secretariat, JICA, and other SC members

Although JICA is formally only one of the SC members, it seems that a few SC members saw the benefit of a partnership with Japan through the CARD Initiative as opposed to it being seen as a wider coalition of donors and institutions.

However, some donors look upon CARD as being controlled by JICA. Even if donors implement projects under the CARD initiative, there is a risk that the government might mistake them as being a contribution of Japan. Also, from the donors' perspective, Japan can implement their projects independently while exerting sufficient influence on the government. Therefore, other donors do not necessarily consider CARD to be attractive.

# 5. Output, outcome, and impact at the initiative level

# 5.1 **Output**

# 5.1.1. Overview of CARD promotion at the initiative level

Information exchange among CARD member countries and SC members has been facilitated at all the General Meetings, SC meetings, and other events that CARD has organized. Information exchange includes sharing of good practices and success factor analysis for mutual learning by member countries. The support provided by the CARD Secretariat in relation to information sharing is primarily intended for country CARD focal points, taskforce members, and other stakeholders in the rice sector. Opportunities for networking and connecting with various stakeholders in the rice sector are also provided through these CARD meetings.

In addition, some technical materials (e.g., manuals, technical guidelines) and analytical work produced by SC members are shared on the CARD website. The CARD Secretariat has also been facilitating information exchange among countries and SC members through e-mail correspondence.

# 5.1.2. Status of the NRDS process

Policy development:

- The NRDSs have been developed in 23 countries
- 21 countries have either approved or are developing rice seeds strategies
- 5 countries have developed or are finalizing the mechanization strategies with support from CARD.

Concept notes development: Concept notes were developed in 20 countries.

CARD-labeled projects formulation: In 21 countries it is recognized that at least one CARD-labeled project has been formulated.

Monitoring of the implementation: Evaluation reports have been drafted in 11 countries.

Table 71: Status of NRDS process

	Country	NRDS			Rice	Mechaniz	NRDS	No. of	Evaluation
		Status		Period covered	Seeds		note	CARD- labeled projects	
$1^{st}$	Cameroon	Approved	2009	2008-2018	Drafted	Drafted	Created		Being conducted

	Ghana	Drafted*	2009	-2020	Drafted		Created	13	
	Guinea	Approved	2009	2008-2018	Approved		Created	7	Being conducted
	Kenya	Approved	2009/ 2014	2008-2018	Approved		Created	4	Being conducted
	Madagasc ar	Approved	2009/ 2016	2008-2018 2016-2020	Approved	Approved	Created	13	Being conducted
		Approved	2009	2008-2018	Drafted		Created	18	Being conducted
	Mozambiq ue	Approved	2011/ 2016	2008-2018 2016-2027	Drafted		Created	4	
	Nigeria	Approved		2007-2018	Drafted		Created	20	Being conducted
	Senegal	Approved	2009/ 2012/ 2014	-2017	Drafted	Drafted	Created	14	Being conducted
	Sierra Leone	Approved	2009	2008-2018	Drafted		-	3	
	Tanzania	Approved	2009	2008-2018	Drafted		Created	15	Being conducted
	Uganda	Approved	2012	2008-2018	Drafted		Created	7	Being conducted
_	Benin	Approved	2011	2008-2018	Drafted		Created	7	Being conducted
Group	Burkina Faso	Approved	2011	2008-2018	Drafted	Drafted	Created	9	
	CAR	Approved	2012	2008-2025	-		-	N/A	
	Cote d'Ivoire	Approved	2012	2012-2020	Drafted	Approved	Created	12	Being conducted
	DRC	Approved	2013	2008-2018	Drafted		Created	3	
	Ethiopia	Approved	2010	2009-2019	Approved		Created	3	
	Gambia	Approved	2014	2015-2024	Drafted		-	2	
	Liberia	Approved	2012	2008-2018	Drafted		Created	N/A	
	Rwanda		2011/ 2013	2011-2018	Drafted		Created	5	
	Togo	Approved		2008-2018	Drafted		Created	11	
		Approved	2011/ 2016	2016-2020	-		Created	3	

<sup>\*</sup> The list was created based on the information as of June 2017 (August 2017 for CARD labeled projects) which was shared by the CARD Secretariat. Ghana's revised version is currently undergoing approval process.

# 5.1.3. CARD-labeled projects

Below is a list of CARD-labeled projects implemented at the regional level.

Table 72: List of CARD-labeled projects at the regional level

Country	Name of Project	Donor	Impleme nting Agency	Durati on	Modality	Budget	Area of Intervention (Sub-Sector)	Outputs/ Activities
Ghana,	Development of	Japanese	JIRCAS	2008-	Research	4 million	Research	Small scale irrigation
Ethiopia and	Improved	government		2012	/Technolo	USD		infrastructure and

	Infrastructure				gy			cultivation technologies
	and Technology for Rice Production in Africa				developme nt			were developed and demonstrated.
Benin, Burkina Faso, Côte d'Ivoire, The Gambia, Ghana, Guinea, Liberia, Mali, Niger, Nigeria, Senegal, Sierra Leone and Togo	Agricultural Productivity	WB	Each governm ent/ECO WAS	2008-	Loan/Gran t		Extension, Research	-Innovate, generate, disseminate and adopt improved technologies -Create enabling conditions for regional cooperation -Build human and institutional capacity across the sub-region -Create youth employment, engage women and adapt to climate change.
Tanzania, Kenya, Uganda	Agricultural Productivity Project (EAAPP)	WB	Each governm ent		Loan/Gran t	n USD	Extension, Research	(i) To enhance regional specialization in agricultural research; (ii) enhance collaboration in agriculture training and dissemination; and (iii) facilitate increased sharing of agricultural information, knowledge and technology across Recipients' boundaries
	Development of Rice Production Technologies in Africa		JIRCAS	2011- 2016	/Technolo	USD (except	Research	Breeding materials were selected and developed. Cultivation technologies (fertilization weeding etc.) were verified.
Burkina Faso,	Improving Food Security Information in Africa	Japanese government	AfricaRi ce	2013- 2016	Technical cooperatio n	1.0 million USD	Capacity building	To improve the availability and reliability of agricultural statistics such as rice production in support of the objectives of the CARD initiative.
other six	Improvement of Micro Reservoir Technologies	Japanese government	JIRCAS	2013- 2017	Research /Technolo gy developme nt	million USD	Capacity building	Micro reservoir technologies (supplemental irrigation) were developed and demonstrated.
Kenya, Cote I'voire, Madagascar, Benin, Ethiopia	Agricultural Statistics and Food Security Information in CARD Countries through South- South Cooperation	Japanese government	FAO	2013- 2018		million USD	Research	To improve capacity of CARD countries for timely collection and provision of reliable statistics on rice planted area and/or yield, particularly at field level, drawing from statistical methods currently implemented in ASEAN countries and taking advantage of FAO's SSC scheme in synergy with the statistical project in progress carried out by the Africa Rice Centre (IAEC1-5623-JAPN25).
Malawi, Mozambique,		WB	Govern ment	2013- 2020	Loan/Gran t		Capacity building	-Improve technology generation and

Zambia	Program for Southern Africa (APPSA)					dissemination within and among participating countries in southern Africa by building capacity within national R&D systems and enhancing regional
						collaboration.
27 SSA countries	~	Japanese government	AfricaRi ce	2014-		To boost rice production through improved farmer access to quality seeds and reduced post-harvest losses, thereby reducing rice imports and averting the need for costly food relief actions.

	4. Gener		
No.		City	Key discussion points
1	Oct. 30 –	Nairobi,	1. Objectives
	Nov. 1,	Kenya	-To discuss the management and operational guidelines (MOG) of CARD
	2008		-To present the members of the SC
			-To present the candidate country groupings
			-To discuss the formulation of NRDS
			-To reach agreement on the work plan for 2009 for CARD Secretariat
			2. Decisions
			-The General Meeting adopted the proposed final draft of the MOG
			-The CARD Secretariat was established with 3 members; the office
			located in AGRA Kenya -The initial SC members were confirmed
			- Some financial institutions expressed strong interest to actively engage in CARD activities
			-List of candidate countries for 1 <sup>st</sup> Group and 2 <sup>nd</sup> Group was proposed, and
			it was officially accepted
			- The first draft of NRDS template was revised by a few SC members
			-The Work Plan for 2009 was adopted as proposed
			-Dr. Ngongi (President of AGRA) was appointed as the Director of the
			Secretariat for at least in the immediate term
			-The need for financial or in-kind contributions from CARD members to
			facilitate the operation of the CARD Secretariat was acknowledged
2	Jun. 3-4,	Tokyo,	1. Objectives of the meeting
	2009	Japan	-To present NRDS by 12 countries from the 1st Group
			-To discuss possible support from the donors on the implementation of the
			NRDS
			-To discuss possible support from the South-South Cooperation for the
			development of rice sector
			2.Decisions
			- New members joined as SC members
			-The agreement on the required actions were:

			<ul> <li>To facilitate country level coordination among the stakeholders for the purpose of NRDS implementation</li> <li>To facilitate effective coordination between the donors while leveraging on the comparative advantages of each donor.</li> <li>To accelerate South-South cooperation</li> </ul>
3	May 17- 20, 2010	Arusha, Tanzania	1. Objective  -To update on the progress regarding CARD activities/NRDS process for the 1 <sup>st</sup> Group countries  -To update on the progress regarding of donor support for the rice development and coordination  -To share the status quo of rice production in the 2 <sup>nd</sup> Group countries and initiation of CARD support  -To discuss the high level development policies, such as PRSP and CAADP  2.Decisions
			- NRDS taskforces for the 2 <sup>nd</sup> Group countries were officially appointed -NRDS development support and other CARD activities would take place after the 3 <sup>rd</sup> General Meeting -A new member joined as a SC member -The agreement on the required actions were: ■ To continue the expansion of South-South Cooperation ■ To continue policy development for the rice development and prioritization of sector in each country ■ To strengthen the integration of NRDS into each country's high policy as the next agenda
4	Nov. 7-11, 2011	Kampala, Uganda	1.Objectives -To update on the progress of the CARD activities/NRDS process for the member countries -To update on the progress of rice development in the member countries -To discuss the South-South Cooperation and donor support  2.Decisions -Human resource development for researchers and extension officers remained an important factor for the development of the rice sector -The agreement on the required actions were:  ■ To actively hold dialogues with the private sector ■ To discuss how to further facilitate South-South cooperation among the donors and South-South cooperation countries ■ To focus on strengthening the prioritization of sectors/issues in order
5	Feb. 4-6, 2013	Dakar, Senegal	to allocate government and donor budgets  1.Objectives  -To update on the progress of the production volume of rice -To share up-to-date outcomes of CARD

	ı	ı	
			-To highlight the importance of contributions from both the government
			and the private sector
			-To discuss and conduct the exchange of information between the donors,
			South-South cooperation countries, and the private sector
			2. Decisions
			-The importance of the private sector's role was especially emphasized
			-The agreement on the required actions were:
			■ To establish a monitoring system for each member country's progress
			■ To strengthen coordination with other initiatives
			■ To attract investments from the government and partners in order to
			execute projects which address high priority issues
			-The agreement on the required actions for the government were:
			■ To develop infrastructure such as road and irrigation systems
			■ To strengthen financial services which are accessible to farmers
			■ To develop policy on the private sector investment
			■ To develop human resources and technical support
6	Nov. 17-	Accra,	1.Objectives
	19, 2015	Ghana	- To update on the progress of the production volume of rice
	, , , , , , ,		-To update on the progress of the CARD activities/NRDS process for the
			member countries
			- To notify the current results of the interim review of the CARD initiative
			- To discuss the sustainability of the CARD initiative beyond 2018
			10 0120 0120 0110 011111111111111111111
			2. Decisions
			- Expansion of production area with sustainable means was confirmed as a
			future priority issue
			-The agreement on the required actions for promotion of mechanization
			and good quality seed production were:
			■ To exchange information and experiences between African countries
			and South-South Corporation countries
			■ To promote the private sector's investment for the improvement of
			the production environment and the development of the entire value
			chain
			-The agreement on the required actions for the government to promote
			private sector investment were:
			■ To develop road and water irrigation infrastructure
			■ To strengthen accessible financial services for farmers
			■ To develop mid-long term private sector investment policy
			■ To develop technology services and human resources
			-The agreement on the evaluation process were:
			■ To thoroughly evaluate the final achievements of CARD to determine
			the necessary activities and target crops for the next phase of CARD
			(beyond 2018)
			■ To conduct further and deeper discussion on the next phase of CARD
			among the SC members
			among the SC memoers

■ To conclude a final international agreement on the direction of CARD
at the next 7th CARD General meeting and TICADVII in 2019

5.1.5.	Steering	Committee (	(SC)
--------	----------	-------------	------

5.1.		ng Comn	nittee (SC)
No.	Date	City	Key discussion points
1	Oct. 2,	Nairobi,	1. Objectives
	2008	Kenya	-To discuss the management and operational guidelines (MOG) of CARD
			2.Decisions
			- The SC approved the CARD Secretariat office which is located in AGRA
			Kenya -The list of candidate countries for 1 <sup>st</sup> Group and 2 <sup>nd</sup> Group was discussed
			and confirmed
			-Dr. Ngongi (President of AGRA) was appointed as the Director of the
			Secretariat
2	Jun. 2,	Tokyo,	1. Objectives
	2009	Japan	- To agree on the agenda for the 2 <sup>nd</sup> General Meeting
			- To discuss and agree on the technical comments as SC members for the
			draft NRDS of the 1 <sup>st</sup> Group Countries.
			2.Decisions
			-New member (WB, AfDB, IFAD) joined as SC members (formally
			approved as members in the 2 <sup>nd</sup> General Meeting)
3	Nov. 25-	Accra,	1.Objectives
	26, 2009	Ghana	- To update on the progress of the CARD initiative
			- To notify the newly added countries for the 2 <sup>nd</sup> Group Countries
			- To update on the progress on the rice related projects by the SC and the
			donors
			- To notify the CARD Secretariat's 2010 Action Plan
			2.Decisions
			- Some countries were officially approved as 2 <sup>nd</sup> Group Countries
			- The SC approved the CARD Secretariat 2010 Action plan
			-The Action plan entailed:
			■ Monitoring support of CARD/NRDS processes for the 1st Group Countries
			■ Development support for the NRDS process
			■ Execution of IFAD projects
			Research work
			■ Information update on the webpage
			■ Convention of the CARD general meeting and SC meeting
			-The agreement on the required actions were:
			■ To have the Africa Rice Center and not JICA manage the progress of
L	ı	1	

CARD/NRDS process for the Central African Republic, Côte d'Ivoire, the Gambia and Togo. (AGRA would take part for Togo)  To start having the CARD Secretariat provide technical assistance to the 2nd Group To hold the orientation of CARD and preparation session of NRDS for the 2nd Group To hold the workshop for NRDS development for the 2nd group after the 3rd General Meeting  Arusha, 2010 Tanzania Cobjectives To discuss how SC members would coordinate as a result of the 3rd General Meeting  Feb. 23- Frectown, 24, 2011 Sierra Leone To update on the progress of the CARD initiative To update on the progress of SC members To update on the progress of South-South Cooperation To update on the progress of South-South Cooperation To update on the progress of South-South Cooperation For update on the progress of South-South Cooperation To update on the progress of South-South Cooperation For update on the progress of South-South-South Cooperation For update on the progress of South-South-South Candon For update on the progress of South-South-South Candon For update Candon For update Candon For update Candon For update Can			ı	CARDAIDE A 1 C 1101 TO 111 CT
■ To start having the CARD Secretariat provide technical assistance to the 2nd Group Countries. ■ To hold the orientation of CARD and preparation session of NRDS for the 2nd Group ■ To hold the workshop for NRDS development for the 2nd group after the 3rd General Meeting  4 May 18, Arusha, 2010 Tanzania  5 Frectown, 24, 2011 Sierra Leone To update on the progress of the CARD initiative To update on the progress of SC members To update on the progress of South-South Cooperation For update on the progress of South-South Cooperation To update on the progress of South-South Cooperation facilitation with the support of a few SC members  A new member was officially approved to participate in the CARD initiative with facilitation by the CARD Secretariat The agreement on the required actions were: ■ To have the CARD Secretariat provide information on the activities of SC to NRDS task forces ■ To have the CARD Secretariat conduct a study on good practices for the value chain ■ To involve the private sector more ■ To examine the roles of private sector by the SC members and present their views at the 3rd General Meeting ■ To have the CARD SC Offices report information to taskforces in order to execute CARD related projects.  Country strategy papers and other relevant information to taskforces in order to execute CARD related projects.  To discuss and agree on the comments to the Co-chairs' draft summary of the 4rd General Meeting  To have the Card SC member's presentation given during the General Meeting  To update on the progress of SC members To share the country presentations  Decisions  To update on the progress of SC members To share the country prese				*
the 2nd Group Countries.  To hold the orientation of CARD and preparation session of NRDS for the 2nd Group To hold the workshop for NRDS development for the 2nd group after the 3rd General Meeting  May 18, 2010 Tanzania Tanzania To discuss how SC members would coordinate as a result of the 3rd General Meeting  Feb. 23- Frectown, 1. Objectives Leone To update on the progress of the CARD initiative To update on the progress of SC members To update on the progress of Scuth- South Cooperation To update on the progress of south- South Cooperation To update on the progress of fice statistics To notify the 2011 CARD Secretariat Action Plan  2. Decisions CARD Secretariat would be the focal point of South-South Cooperation facilitation with the support of a few SC members A new member was officially approved to participate in the CARD initiative with facilitation by the CARD Secretariat The agreement on the required actions were:  To have the CARD Secretariat provide information on the activities of SC to NRDS task forces To have the CARD Secretariat conduct a study on good practices for the value chain To involve the private sector more To examine the roles of private sector by the SC members and present their views at the 3rd General Meeting To have the CARD SC Offices report information on their projects, country strategy papers and other relevant information to taskforces in order to execute CARD related projects  Mov. 7-11, Kampala, Uganda To discuss and agree on the comments to the Co-chairs' draft summary of the 4rd General Meeting To share the contents of each SC member's presentation given during the 4rd General Meeting To update on the progress of SC members To update on the progress of SC membe				
■ To hold the orientation of CARD and preparation session of NRDS for the 2nd Group ■ To hold the workshop for NRDS development for the 2nd group after the 3rd General Meeting  Arusha, 2010 Tanzania  Freetown, 1. Objectives 24, 2011 Sicrra Leone  To update on the progress of the CARD initiative - To update on the progress of SC members - To update on the progress of Scouth- South Cooperation - To update on the progress of Scouth- South Cooperation - To notify the 2011 CARD Secretariat Action Plan  2. Decisions - CARD Secretariat would be the focal point of South-South Cooperation facilitation with the support of a few SC members - A new member was officially approved to participate in the CARD initiative with facilitation by the CARD Secretariat - The agreement on the required actions were: ■ To have the CARD Secretariat provide information on the activities of SC to NRDS task forces ■ To have the CARD Secretariat conduct a study on good practices for the value chain ■ To involve the private sector more ■ To examine the roles of private sector by the SC members and present their views at the 3rd General Meeting ■ To have the CARD SC Offices report information on their projects, country strategy papers and other relevant information to taskforces in order to execute CARD related projects  Objectives  To discuss and agree on the comments to the Co-chairs' draft summary of the 4 <sup>nd</sup> General Meeting - To share the contents of each SC members's presentation given during the 4 <sup>nd</sup> General Meeting - To share the country presentations  Decisions  To update on the progress of SC members - To update on the progress of SC members - To share the country presentations - To update on the progress of SC members - To share the country presentations - Decisions				· · · · · · · · · · · · · · · · · · ·
for the 2nd Group  To hold the workshop for NRDS development for the 2nd group after the 3rd General Meeting  Arusha, 2010  Feeb. 23- Frectown, 1. Objectives  To discuss how SC members would coordinate as a result of the 3rd General Meeting  Frectown, 24, 2011  Frectown, 1. Objectives  To update on the progress of the CARD initiative  To update on the progress of SC members  To update on the progress of Sc members  To update on the progress of rice statistics  To notify the 2011 CARD Secretariat Action Plan  2. Decisions  CARD Secretariat would be the focal point of South-South Cooperation facilitation with the support of a few SC members  A new member was officially approved to participate in the CARD initiative with facilitation by the CARD Secretariat  The agreement on the required actions were:  To have the CARD Secretariat provide information on the activities of SC to NRDS task forces  To have the CARD Secretariat conduct a study on good practices for the value chain  To involve the private sector more  To examine the roles of private sector by the SC members and present their views at the 3rd General Meeting  To have the CARD SC Offices report information on their projects, country strategy papers and other relevant information to taskforces in order to execute CARD related projects  To a was a discrete to the comments to the Co-chairs' draft summary of the 4rd General Meeting  To share the contents of each SC member's presentation given during the 4rd General Meeting  To share the contents of each SC member's presentation given during the 4rd General Meeting  To update on the progress of SC members  To to update on the progress of SC members				_
■ To hold the workshop for NRDS development for the 2nd group after the 3rd General Meeting   Arusha, 2010   Tanzania   To discuss how SC members would coordinate as a result of the 3rd General Meeting   5   Feb. 23- 24, 2011   Sierra   To update on the progress of the CARD initiative   To update on the progress of SC members   To notify the 2011 CARD Secretariat Action Plan   2. Decisions   CARD Secretariat would be the focal point of South-South Cooperation facilitation with the support of a few SC members   A new member was officially approved to participate in the CARD initiative with facilitation by the CARD Secretariat   The agreement on the required actions were:   To have the CARD Secretariat provide information on the activities of SC to NRDS task forces   To have the CARD Secretariat conduct a study on good practices for the value chain   To involve the private sector more   To examine the roles of private sector by the SC members and present their views at the 3rd General Meeting   To have the CARD SC Offices report information on their projects, country strategy papers and other relevant information to taskforces in order to execute CARD related projects   To discuss and agree on the comments to the Co-chairs' draft summary of the 4 <sup>th</sup> General Meeting   To discuss and agree on the comments to the Co-chairs' draft summary of the 4 <sup>th</sup> General Meeting   To objectives   To update on the progress of the CARD initiative   To update on the progress of SC members   To share the country presentations   To becisions   To becisions   To becisions   To becisions   To become the progress of SC members   To becisions   To becisions   To become the progress of SC members   To becisions   To becisions   To become the progress of SC members   To becisions   To become the progress of SC members   To becisions   To become the progress of SC members				■ To hold the orientation of CARD and preparation session of NRDS
the 3rd General Meeting  Objectives Tanzania Tan				for the 2nd Group
May 18,				■ To hold the workshop for NRDS development for the 2nd group after
Tanzania				the 3rd General Meeting
General Meeting   1. Objectives   24, 2011   Sierra   Leone   To update on the progress of the CARD initiative   To update on the progress of SC members   To update on the progress of Scouth-South Cooperation   To update on the progress of rice statistics   To notify the 2011 CARD Secretariat Action Plan	4	May 18,	Arusha,	Objectives
Freetown, 24, 2011   Frectown, 24, 2011   Freetown, 24, 2011   Leone   To update on the progress of SC members   To update on the progress of SC members   To update on the progress of South South Cooperation   To update on the progress of South South Cooperation   To update on the progress of rice statistics   To notify the 2011 CARD Secretariat Action Plan		2010	Tanzania	- To discuss how SC members would coordinate as a result of the 3 <sup>rd</sup>
24, 2011 Sierra Leone   - To update on the progress of the CARD initiative - To update on the progress of SC members - To update on the progress of Scuth-South Cooperation - To update on the progress of rice statistics - To notify the 2011 CARD Secretariat Action Plan  2. Decisions - CARD Secretariat would be the focal point of South-South Cooperation facilitation with the support of a few SC members - A new member was officially approved to participate in the CARD initiative with facilitation by the CARD Secretariat - The agreement on the required actions were:  - To have the CARD Secretariat provide information on the activities of SC to NRDS task forces - To have the CARD Secretariat conduct a study on good practices for the value chain - To involve the private sector more - To examine the roles of private sector by the SC members and present their views at the 3rd General Meeting - To have the CARD SC Offices report information on their projects, country strategy papers and other relevant information to taskforces in order to execute CARD related projects  6 Nov. 7-11, Kampala, 2011 Uganda - To discuss and agree on the comments to the Co-chairs' draft summary of the 4 <sup>nd</sup> General Meeting - To share the contents of each SC member's presentation given during the 4 <sup>nd</sup> General Meeting  7 Nov. 8-9, Yaoundé, 2012 Cameroo - To update on the progress of SC members - To whate on the progress of SC members - To share the country presentations 2. Decisions				General Meeting
24, 2011 Sierra Leone   - To update on the progress of the CARD initiative - To update on the progress of SC members - To update on the progress of Scuth- South Cooperation - To update on the progress of rice statistics - To notify the 2011 CARD Secretariat Action Plan  2. Decisions - CARD Secretariat would be the focal point of South-South Cooperation facilitation with the support of a few SC members - A new member was officially approved to participate in the CARD initiative with facilitation by the CARD Secretariat - The agreement on the required actions were:  To have the CARD Secretariat provide information on the activities of SC to NRDS task forces To have the CARD Secretariat conduct a study on good practices for the value chain To involve the private sector more To examine the roles of private sector by the SC members and present their views at the 3rd General Meeting To have the CARD SC Offices report information on their projects, country strategy papers and other relevant information to taskforces in order to execute CARD related projects  Nov. 7-11, Kampala, 2011 Uganda Uganda Objectives To share the contents of each SC member's presentation given during the 4th General Meeting To share the contents of each SC member's presentation given during the 4th General Meeting To update on the progress of SC members - To update on the progress of SC members - To share the country presentations  2. Decisions				
Leone  - To update on the progress of SC members - To update on the progress of South- South Cooperation - To update on the progress of rice statistics - To notify the 2011 CARD Secretariat Action Plan  2. Decisions - CARD Secretariat would be the focal point of South-South Cooperation facilitation with the support of a few SC members - A new member was officially approved to participate in the CARD initiative with facilitation by the CARD Secretariat - The agreement on the required actions were:  To have the CARD Secretariat provide information on the activities of SC to NRDS task forces To have the CARD Secretariat conduct a study on good practices for the value chain To involve the private sector more To examine the roles of private sector by the SC members and present their views at the 3rd General Meeting To have the CARD SC Offices report information on their projects, country strategy papers and other relevant information to taskforces in order to execute CARD related projects  Nov. 7-11, Kampala, 2011 Uganda Uganda Uganda To indicuss and agree on the comments to the Co-chairs' draft summary of the 4 <sup>pd</sup> General Meeting To share the contents of each SC member's presentation given during the 4 <sup>pd</sup> General Meeting To share the contents of each SC member's presentation given during the 4 <sup>pd</sup> General Meeting To update on the progress of SC members - To update on the progress of SC members - To share the country presentations  2. Decisions	5	Feb. 23-	Freetown,	1. Objectives
- To update on the progress of South- South Cooperation - To update on the progress of rice statistics - To notify the 2011 CARD Secretariat Action Plan  2. Decisions - CARD Secretariat would be the focal point of South-South Cooperation facilitation with the support of a few SC members - A new member was officially approved to participate in the CARD initiative with facilitation by the CARD Secretariat - The agreement on the required actions were:  To have the CARD Secretariat provide information on the activities of SC to NRDS task forces To have the CARD Secretariat conduct a study on good practices for the value chain To involve the private sector more To examine the roles of private sector by the SC members and present their views at the 3rd General Meeting To have the CARD SC Offices report information on their projects, country strategy papers and other relevant information to taskforces in order to execute CARD related projects  Nov. 7-11, Kampala, Uganda Uganda To discuss and agree on the comments to the Co-chairs' draft summary of the 4 <sup>nd</sup> General Meeting - To share the contents of each SC member's presentation given during the 4 <sup>th</sup> General Meeting - To update on the progress of the CARD initiative - To update on the progress of SC members - To update on the progress of SC members - To share the country presentations 2. Decisions		24, 2011	Sierra	- To update on the progress of the CARD initiative
- To update on the progress of South- South Cooperation - To update on the progress of rice statistics - To notify the 2011 CARD Secretariat Action Plan  2. Decisions - CARD Secretariat would be the focal point of South-South Cooperation facilitation with the support of a few SC members - A new member was officially approved to participate in the CARD initiative with facilitation by the CARD Secretariat - The agreement on the required actions were:  To have the CARD Secretariat provide information on the activities of SC to NRDS task forces To have the CARD Secretariat conduct a study on good practices for the value chain To involve the private sector more To examine the roles of private sector by the SC members and present their views at the 3rd General Meeting To have the CARD SC Offices report information on their projects, country strategy papers and other relevant information to taskforces in order to execute CARD related projects  Nov. 7-11, Kampala, Uganda Uganda To discuss and agree on the comments to the Co-chairs' draft summary of the 4 <sup>nd</sup> General Meeting - To share the contents of each SC member's presentation given during the 4 <sup>th</sup> General Meeting - To update on the progress of the CARD initiative - To update on the progress of SC members - To update on the progress of SC members - To share the country presentations 2. Decisions			Leone	- To update on the progress of SC members
- To update on the progress of rice statistics - To notify the 2011 CARD Secretariat Action Plan  2. Decisions - CARD Secretariat would be the focal point of South-South Cooperation facilitation with the support of a few SC members - A new member was officially approved to participate in the CARD initiative with facilitation by the CARD Secretariat - The agreement on the required actions were:  To have the CARD Secretariat provide information on the activities of SC to NRDS task forces To have the CARD Secretariat conduct a study on good practices for the value chain To involve the private sector more To examine the roles of private sector by the SC members and present their views at the 3rd General Meeting To have the CARD SC Offices report information on their projects, country strategy papers and other relevant information to taskforces in order to execute CARD related projects  Nov. 7-11, Kampala, 2011 Uganda Objectives - To discuss and agree on the comments to the Co-chairs' draft summary of the 4 <sup>nd</sup> General Meeting - To share the contents of each SC member's presentation given during the 4 <sup>th</sup> General Meeting  Nov. 8-9, Yaoundé, 2012 Cameroo  Nov. 8-9, Yaoundé, - To update on the progress of the CARD initiative - To update on the progress of SC members - To share the country presentations 2. Decisions				- To update on the progress of South- South Cooperation
2. Decisions  - CARD Secretariat would be the focal point of South-South Cooperation facilitation with the support of a few SC members  - A new member was officially approved to participate in the CARD initiative with facilitation by the CARD Secretariat  - The agreement on the required actions were:  ■ To have the CARD Secretariat provide information on the activities of SC to NRDS task forces  ■ To have the CARD Secretariat conduct a study on good practices for the value chain  ■ To involve the private sector more  ■ To examine the roles of private sector by the SC members and present their views at the 3rd General Meeting  ■ To have the CARD SC Offices report information on their projects, country strategy papers and other relevant information to taskforces in order to execute CARD related projects  6 Nov. 7-11, Kampala, Objectives  - To discuss and agree on the comments to the Co-chairs' draft summary of the 4 <sup>nd</sup> General Meeting  - To share the contents of each SC member's presentation given during the 4 <sup>th</sup> General Meeting  7 Nov. 8-9, Yaoundé, 1. Objectives  - To update on the progress of the CARD initiative  - To update on the progress of SC members  - To share the country presentations  2. Decisions				
2. Decisions - CARD Secretariat would be the focal point of South-South Cooperation facilitation with the support of a few SC members - A new member was officially approved to participate in the CARD initiative with facilitation by the CARD Secretariat - The agreement on the required actions were:  To have the CARD Secretariat provide information on the activities of SC to NRDS task forces To have the CARD Secretariat conduct a study on good practices for the value chain To involve the private sector more To examine the roles of private sector by the SC members and present their views at the 3rd General Meeting To have the CARD SC Offices report information on their projects, country strategy papers and other relevant information to taskforces in order to execute CARD related projects  Nov. 7-11, Kampala, Uganda Uganda Uganda Objectives - To share the contents of each SC member's presentation given during the 4 <sup>nd</sup> General Meeting To share the contents of the CARD initiative - To update on the progress of SC members - To share the country presentations 2. Decisions				
- CARD Secretariat would be the focal point of South-South Cooperation facilitation with the support of a few SC members - A new member was officially approved to participate in the CARD initiative with facilitation by the CARD Secretariat - The agreement on the required actions were:  ■ To have the CARD Secretariat provide information on the activities of SC to NRDS task forces ■ To have the CARD Secretariat conduct a study on good practices for the value chain ■ To involve the private sector more ■ To examine the roles of private sector by the SC members and present their views at the 3rd General Meeting ■ To have the CARD SC Offices report information on their projects, country strategy papers and other relevant information to taskforces in order to execute CARD related projects    Objectives				
- CARD Secretariat would be the focal point of South-South Cooperation facilitation with the support of a few SC members - A new member was officially approved to participate in the CARD initiative with facilitation by the CARD Secretariat - The agreement on the required actions were:  ■ To have the CARD Secretariat provide information on the activities of SC to NRDS task forces ■ To have the CARD Secretariat conduct a study on good practices for the value chain ■ To involve the private sector more ■ To examine the roles of private sector by the SC members and present their views at the 3rd General Meeting ■ To have the CARD SC Offices report information on their projects, country strategy papers and other relevant information to taskforces in order to execute CARD related projects    Objectives				2. Decisions
facilitation with the support of a few SC members  - A new member was officially approved to participate in the CARD initiative with facilitation by the CARD Secretariat  - The agreement on the required actions were:  To have the CARD Secretariat provide information on the activities of SC to NRDS task forces  To have the CARD Secretariat conduct a study on good practices for the value chain  To involve the private sector more  To examine the roles of private sector by the SC members and present their views at the 3rd General Meeting  To have the CARD SC Offices report information on their projects, country strategy papers and other relevant information to taskforces in order to execute CARD related projects  Objectives  To discuss and agree on the comments to the Co-chairs' draft summary of the 4rd General Meeting  To share the contents of each SC member's presentation given during the 4rd General Meeting  Nov. 8-9, Yaoundé, Cameroo n  Nov. 8-9, Yaoundé, Cameroo n  To update on the progress of the CARD initiative  To update on the progress of SC members  To share the country presentations  Decisions				- CARD Secretariat would be the focal point of South-South Cooperation
- A new member was officially approved to participate in the CARD initiative with facilitation by the CARD Secretariat - The agreement on the required actions were:  ■ To have the CARD Secretariat provide information on the activities of SC to NRDS task forces  ■ To have the CARD Secretariat conduct a study on good practices for the value chain  ■ To involve the private sector more  ■ To examine the roles of private sector by the SC members and present their views at the 3rd General Meeting  ■ To have the CARD SC Offices report information on their projects, country strategy papers and other relevant information to taskforces in order to execute CARD related projects  6 Nov. 7-11, Kampala, 2011 Uganda  To discuss and agree on the comments to the Co-chairs' draft summary of the 4 <sup>nd</sup> General Meeting - To share the contents of each SC member's presentation given during the 4 <sup>th</sup> General Meeting  7 Nov. 8-9, Yaoundé, 2012 Cameroo n  1.Objectives - To update on the progress of the CARD initiative - To update on the progress of SC members - To share the country presentations 2. Decisions				
initiative with facilitation by the CARD Secretariat  -The agreement on the required actions were:  To have the CARD Secretariat provide information on the activities of SC to NRDS task forces  To have the CARD Secretariat conduct a study on good practices for the value chain  To involve the private sector more  To examine the roles of private sector by the SC members and present their views at the 3rd General Meeting  To have the CARD SC Offices report information on their projects, country strategy papers and other relevant information to taskforces in order to execute CARD related projects  Nov. 7-11, Kampala, 2011  Uganda  Objectives  To discuss and agree on the comments to the Co-chairs' draft summary of the 4 <sup>nd</sup> General Meeting  To share the contents of each SC member's presentation given during the 4 <sup>th</sup> General Meeting  Nov. 8-9, 2012  Nov. 8-9, 2012  Nov. 8-9, 2012  To update on the progress of the CARD initiative  To update on the progress of SC members  To share the country presentations  2. Decisions				
-The agreement on the required actions were:  To have the CARD Secretariat provide information on the activities of SC to NRDS task forces  To have the CARD Secretariat conduct a study on good practices for the value chain  To involve the private sector more  To examine the roles of private sector by the SC members and present their views at the 3rd General Meeting  To have the CARD SC Offices report information on their projects, country strategy papers and other relevant information to taskforces in order to execute CARD related projects  Nov. 7-11, Kampala, 2011  Uganda  Objectives  To discuss and agree on the comments to the Co-chairs' draft summary of the 4 <sup>nd</sup> General Meeting  To share the contents of each SC member's presentation given during the 4 <sup>th</sup> General Meeting  Nov. 8-9, Yaoundé, 1.Objectives  To update on the progress of the CARD initiative  To update on the progress of SC members  To share the country presentations  2. Decisions				
■ To have the CARD Secretariat provide information on the activities of SC to NRDS task forces ■ To have the CARD Secretariat conduct a study on good practices for the value chain ■ To involve the private sector more ■ To examine the roles of private sector by the SC members and present their views at the 3rd General Meeting ■ To have the CARD SC Offices report information on their projects, country strategy papers and other relevant information to taskforces in order to execute CARD related projects  6 Nov. 7-11, Kampala, 2011 Uganda  Cobjectives ■ To discuss and agree on the comments to the Co-chairs' draft summary of the 4 <sup>nd</sup> General Meeting ■ To share the contents of each SC member's presentation given during the 4 <sup>th</sup> General Meeting  7 Nov. 8-9, Yaoundé, 1.Objectives ■ To update on the progress of the CARD initiative ■ To update on the progress of SC members ■ To share the country presentations  2. Decisions				· · · · · · · · · · · · · · · · · · ·
SC to NRDS task forces  To have the CARD Secretariat conduct a study on good practices for the value chain  To involve the private sector more  To examine the roles of private sector by the SC members and present their views at the 3rd General Meeting  To have the CARD SC Offices report information on their projects, country strategy papers and other relevant information to taskforces in order to execute CARD related projects  Nov. 7-11, Kampala, 2011  Uganda  Objectives  To discuss and agree on the comments to the Co-chairs' draft summary of the 4nd General Meeting  To share the contents of each SC member's presentation given during the 4nd General Meeting  Nov. 8-9, Yaoundé, 2012  Nov. 8-9, Yaoundé, 1.Objectives  To update on the progress of the CARD initiative  To update on the progress of SC members  To share the country presentations  2. Decisions				· · · · · · · · · · · · · · · · · · ·
■ To have the CARD Secretariat conduct a study on good practices for the value chain ■ To involve the private sector more ■ To examine the roles of private sector by the SC members and present their views at the 3rd General Meeting ■ To have the CARD SC Offices report information on their projects, country strategy papers and other relevant information to taskforces in order to execute CARD related projects  6 Nov. 7-11, Kampala, 2011 Uganda  Cobjectives  - To discuss and agree on the comments to the Co-chairs' draft summary of the 4 <sup>nd</sup> General Meeting - To share the contents of each SC member's presentation given during the 4 <sup>th</sup> General Meeting  7 Nov. 8-9, Yaoundé, Cameroo n  1.Objectives - To update on the progress of the CARD initiative - To update on the progress of SC members - To share the country presentations 2. Decisions				
the value chain  To involve the private sector more  To examine the roles of private sector by the SC members and present their views at the 3rd General Meeting  To have the CARD SC Offices report information on their projects, country strategy papers and other relevant information to taskforces in order to execute CARD related projects  Objectives  To discuss and agree on the comments to the Co-chairs' draft summary of the 4 <sup>nd</sup> General Meeting  To share the contents of each SC member's presentation given during the 4 <sup>th</sup> General Meeting  Nov. 8-9, Yaoundé, Cameroo  Nov. 8-9, Yaoundé, Cameroo  To update on the progress of the CARD initiative  To update on the progress of SC members  To share the country presentations  2. Decisions				
■ To involve the private sector more ■ To examine the roles of private sector by the SC members and present their views at the 3rd General Meeting ■ To have the CARD SC Offices report information on their projects, country strategy papers and other relevant information to taskforces in order to execute CARD related projects  6 Nov. 7-11, Kampala, 2011 Uganda  Cobjectives  - To discuss and agree on the comments to the Co-chairs' draft summary of the 4 <sup>nd</sup> General Meeting  - To share the contents of each SC member's presentation given during the 4 <sup>th</sup> General Meeting  Nov. 8-9, Yaoundé, 1.Objectives  - To update on the progress of the CARD initiative  - To update on the progress of SC members  - To share the country presentations  2. Decisions				
To examine the roles of private sector by the SC members and present their views at the 3rd General Meeting  To have the CARD SC Offices report information on their projects, country strategy papers and other relevant information to taskforces in order to execute CARD related projects  Nov. 7-11, Kampala, 2011  Uganda  To discuss and agree on the comments to the Co-chairs' draft summary of the 4 <sup>nd</sup> General Meeting  To share the contents of each SC member's presentation given during the 4 <sup>th</sup> General Meeting  Nov. 8-9, Yaoundé, 2012  Cameroo  To update on the progress of the CARD initiative  To update on the progress of SC members  To share the country presentations  2. Decisions				
their views at the 3rd General Meeting  To have the CARD SC Offices report information on their projects, country strategy papers and other relevant information to taskforces in order to execute CARD related projects  Nov. 7-11, Kampala, Objectives  Uganda  Uganda  To discuss and agree on the comments to the Co-chairs' draft summary of the 4 <sup>nd</sup> General Meeting  To share the contents of each SC member's presentation given during the 4 <sup>th</sup> General Meeting  Nov. 8-9, Yaoundé, Cameroo  Cameroo  To update on the progress of the CARD initiative  To update on the progress of SC members  To share the country presentations  Decisions				_
To have the CARD SC Offices report information on their projects, country strategy papers and other relevant information to taskforces in order to execute CARD related projects  Nov. 7-11, Kampala, Uganda  Uganda  Objectives  To discuss and agree on the comments to the Co-chairs' draft summary of the 4 <sup>nd</sup> General Meeting  To share the contents of each SC member's presentation given during the 4 <sup>th</sup> General Meeting  Nov. 8-9, Yaoundé, 1.Objectives  To update on the progress of the CARD initiative  To update on the progress of SC members  To share the country presentations  2. Decisions				
country strategy papers and other relevant information to taskforces in order to execute CARD related projects  Nov. 7-11, Kampala, Uganda  Uganda  To discuss and agree on the comments to the Co-chairs' draft summary of the 4 <sup>nd</sup> General Meeting  To share the contents of each SC member's presentation given during the 4 <sup>th</sup> General Meeting  Nov. 8-9, Yaoundé, 2012  Cameroo  n  1.Objectives  To update on the progress of the CARD initiative  To update on the progress of SC members  To share the country presentations  2. Decisions				
order to execute CARD related projects  Nov. 7-11, Kampala, Uganda  Uganda  To discuss and agree on the comments to the Co-chairs' draft summary of the 4 <sup>nd</sup> General Meeting  To share the contents of each SC member's presentation given during the 4 <sup>th</sup> General Meeting  Nov. 8-9, Yaoundé,  Cameroo  To update on the progress of the CARD initiative  To update on the progress of SC members  To share the country presentations  Decisions				
Nov. 7-11, Kampala, Uganda  To discuss and agree on the comments to the Co-chairs' draft summary of the 4 <sup>nd</sup> General Meeting  To share the contents of each SC member's presentation given during the 4 <sup>th</sup> General Meeting  Nov. 8-9, Yaoundé, Cameroo  To update on the progress of the CARD initiative  To update on the progress of SC members  To share the country presentations  2. Decisions				
2011 Uganda - To discuss and agree on the comments to the Co-chairs' draft summary of the 4 <sup>nd</sup> General Meeting - To share the contents of each SC member's presentation given during the 4 <sup>th</sup> General Meeting  7 Nov. 8-9, Yaoundé, Cameroo n - To update on the progress of the CARD initiative - To update on the progress of SC members - To share the country presentations 2. Decisions	-	NI 711	TZ 1	2 7
the 4 <sup>nd</sup> General Meeting  To share the contents of each SC member's presentation given during the 4 <sup>th</sup> General Meeting  Nov. 8-9, Yaoundé, Cameroo  To update on the progress of the CARD initiative  To update on the progress of SC members  To share the country presentations  2. Decisions	6		_	
- To share the contents of each SC member's presentation given during the 4th General Meeting  Nov. 8-9, Yaoundé, Cameroo n - To update on the progress of the CARD initiative n - To update on the progress of SC members - To share the country presentations  2. Decisions		2011	Uganda	
7 Nov. 8-9, Yaoundé, 2012 Cameroo n Cameroo n To update on the progress of the CARD initiative - To update on the progress of SC members - To share the country presentations 2. Decisions				
Nov. 8-9, Yaoundé, 2012  Cameroo  n  1.Objectives  - To update on the progress of the CARD initiative  - To update on the progress of SC members  - To share the country presentations  2. Decisions				
2012 Cameroo - To update on the progress of the CARD initiative - To update on the progress of SC members - To share the country presentations  2. Decisions				
n - To update on the progress of SC members - To share the country presentations 2. Decisions	7	-	•	
- To share the country presentations 2. Decisions		2012	Cameroo	
2. Decisions			n	
- Consensus on the direction of the CARD initiative was reconfirmed and				2. Decisions
				- Consensus on the direction of the CARD initiative was reconfirmed and

			the agreement on the required actions were  To create synergies with limited resources To develop the capacity of the government To improve the environment for accelerating private sector investment -The agreement on the required actions were: To strengthen the linkages between CARD and CAADP/national high policy in the sector To gather information on the private sector investment
8	Feb. 4-6,	Dakar,	1. Objectives
	2013	Senegal	<ul> <li>To synthesize the progress made by SC members for the 5<sup>th</sup> General Meeting</li> <li>To reach a general consensus on the key messages to be conveyed during the 5<sup>th</sup> General Meeting (Progress and Outlook)</li> <li>To agree on the schedule of future CARD meetings</li> <li>2. Decisions</li> <li>An agreement between IFAD and AfricaRice was concluded for the South-South Cooperation (SSC) platform with a specific focus on Agriculture Mechanization</li> <li>The agreement on the required actions were:</li> </ul>
			<ul> <li>To revise presentation formats on the CARD Secretariat's SC activities</li> <li>To develop a result monitoring matrix for each of the member countries, not only for the SC</li> <li>To be open for discussions with US Government/USAID</li> </ul>
9	Jun. 3,	Tokvo/Yo	1. Objectives
	2013	kohama, Japan	<ul> <li>To agree on the process of PPP pilot in seed sector development</li> <li>To discuss the management of the CARD initiative in the next 5 years</li> <li>To update the SC members on CARD related activities</li> </ul>
			<ul> <li>2. Decisions</li> <li>-Selection criteria for co-chairs from the member countries were agreed upon</li> <li>-The agreement on the required actions were:</li> <li>To proceed with the process as proposed in the Concept Note by the CARD Secretariat</li> <li>To share information on existing and forthcoming related initiatives on rice seed sector development for stocktaking by the SC members</li> </ul>
			and the second s
10	Oct. 26, 2014	Bangkok, Thailand	<ul> <li>1. Objectives</li> <li>- To update on the progress of CARD activities since the last SC meeting</li> <li>- To discuss and agree on the way forward for future CARD activities</li> <li>2. Decisions</li> </ul>

			- The meeting endorsed the plan for the scaling up of the rice seed pilot as well as the one for the follow up of the mechanization pilot -The agreement on the required actions were:  ■ To focus on CARD's progress against the set target in both overall rice production and productivity at the 6th General meeting (GM6)  ■ To include a significant number of presentations by member countries for the program of GM6 (e.g. NRDS implementation status, seed pilot initiative)  ■ To include more presentations on the SC members' activities at GM6 ■ To assist the proposed country level coordination – draft the concept note by the CARD Secretariat ■ Conduct a mid-term review on CARD, and the result should be presented at GM6 -The agreement on the evaluation process was on the following: ■ To conduct the mid-term evaluation by an external evaluator with an African perspective ■ To assess the CARD Secretariat activities and the CARD SC members ■ To review the modality of the CARD initiative ■ To assess the implementation and management mechanisms, the methodology and partnerships. ■ To assess a set of quantitative and qualitative indicators, figures and narratives to assure comprehensiveness, as not all of CARD's
			narratives to assure comprehensiveness, as not all of CARD's contributions to rice sector development could be quantitatively evaluated  ■ To draft the TOR for the mid-term review by AfricaRice, and have SC members finalize by the end of 2014, especially with the contribution by FAO.
			■ To explore the possibility of mobilizing their financial resources for the mid-term review process among SC members with financial resources
11	Nov. 17,	Accra,	1. Objectives
	2015	Ghana	<ul> <li>To reach a general consensus on the key messages/ discussion points to be covered during the 6<sup>th</sup> General Meeting</li> <li>To agree on the schedule of future CARD meetings</li> </ul>
			<ul> <li>2. Decisions</li> <li>The agreement on the required actions were:</li> <li>■ To primarily pursue productivity increase as a measure for its rice production growth</li> <li>■ To expand production areas in order to achieve the overall goals of CARD, which should be pursued in a balanced way</li> <li>■ Assist the member countries to achieve the abovementioned points by the implementation of the right set of policies and strong political will</li> <li>■ To suggest the GM 6 that CARD continues to support member countries to enhance implementation of rice and related strategies</li> <li>■ To conduct a brainstorming session on the final evaluation and the</li> </ul>

			future of CARD after 2018 at GM6
12	Aug. 29,	Nairobi,	1.Objectives
	2016	Kenya	- To update on the progress of the CARD initiative
			- To update on the progress of SC members
			- To discuss the final evaluation of the CARD initiative and post-CARD
			direction
			2. Decisions
			-The agreement on the required actions was on the following:
			■ To have JICA cover the cost of the final CARD evaluation
			■ To h have a Japanese consultant firm conduct the evaluation in joint
			partnership of a local consultant
			■ To decide on the TOR among the SC members
			■ To continue the focus on the rice sector for the next phase, and use the
			CARD initiative frame work for other crops

# 5.1.6. Workshops and seminars

011101 1101	monops un		
Type of Workshop	Date	City	Content
Video	Sep. 19,	_	South-South Cooperation Video Seminar:
conference	Oct. 19,		The seminar was organized to share the experiences and knowledge
seminar	Nov.		of CARD South-South Cooperation countries in the key areas
	16,2012		(Seminar 1: Seed distribution, Seminar 2:Quality assurance,
			Seminar 3: Water user association) to promote rice production and
			utilize the gained insights as a reference in the implementation of
			NRDS.
	Apr. 23-	-	Quality Assurance in Rice Seed Production:
	24, 2014		The seminar was organized to form common understanding about
			the seed production/multiplication system as well as to deepen the
			understanding of participants regarding issues of seed quality and
			technically sound solutions.
Regional	Feb. 2-5,	Cotonou,	NRDS Support Workshop for 1st group countries:
workshop	2009	Benin	Participants from African governments as well as resource persons
			from FARA and AGRA discussed key issues for enhanced rice
			production through review of all draft NRDS.
	Jul. 5-9,	Cotonou,	NRDS Support Workshop for 2 <sup>nd</sup> group countries
	2010	Benin	Participants from African governments as well as resource persons
			from Africa Rice Center, FARA, IFAD, IRRI, JICA, ReKASS/IITA,
			conducted a review of the preliminary draft NRDS.
	Feb. 28-	Nairobi,	1st Agricultural Mechanization Workshop:
	Mar. 2	Kenya	Support was given to participating countries to discuss about
	&		stakeholders, enabling environments and policy tools of
	Oct. 22-		mechanization, and to create roadmaps.
	24, 2012		2nd Agricultural Mechanization Workshop:
			The progress since the first workshop was reviewed and the way
			forward was discussed.
	Sep. 18-	Dakar,	JICA West Africa Regional Seminar on Rice Development:
	19, 2012	Senegal	West African rice producing countries were invited to discuss the
			progress to date and exchange experience on various cases of rice-
			based development.

	E-1- 4.6	NIa in a la i	C-1 D-4 D-4 1 L 1 D- C-1 C-4
	Feb. 4-6,	Nairobi,	Scaling up Best Practices and Improved Rice Seed Sector:
	2014	Kenya	The progress made in; i) the analytical work under the IFAD funded
			project for scaling successful models of intervention in CARD
			countries, and ii) the development of "Seed Road Map" in the CARD
	3.5.15		Pilot Initiative for Improved Rice Seed Sector was shared.
Pre-	May 17,	Arusha,	(Before the 3rd General Meeting)
conference seminar	2010	Tanzania	"Current Achievement and Emerging Challenges in CARD" (a satellite seminar organized by JIRCAS). The sessions had
			discussions on the achievement and challenges in production
			expansion and technology development.
	Nov. 7,	Kampala,	(Before the 4 <sup>th</sup> General Meeting)
	2011	Uganda	Sessions on mechanization, public-sector involvement in
			agribusiness, and capacity building were held.
	Feb. 4,	Dakar,	(Before the 5 <sup>th</sup> General Meeting)
	Feb	Senegal	Sessions on rice value chain, private sector involvement, and
		8	transformation of industrial clusters, mechanization, and research
			were held.
	Nov. 17,	Accra,	(Before the 6 <sup>th</sup> General Meeting)
	2015	Ghana	Sessions on private sector involvement, private investment,
	2015	Gilaila	production and marketing, and Public Private Partnership were held.
Side event	May 3-4,	Nairobi,	"Contribution of the Coalition for African Rice Development for
Side event	2012	Kenya	the implementation of CAADP" at the 8th CAADP Partnership
	2012	Renya	Platform:
			Further alignment between the NRDS of participating countries with
			their National Agriculture and Food Security Investment Plans,
			collaboration with regional economic communities, and private
	I 2	Yokoham	sector support were emphasized.
	Jun. 3, 2013		"An Innovative Attempt toward Food Security and Agricultural Development in Africa" at TICAD V:
	2013	a, Japan	_
			Participants presented the achievements of the CARD initiative,
			reviewed issues and challenges and guiding principles of the next five years. In addition, they acknowledged the existence of various
			levels of private-sector players that are active in Africa and can play
			significant roles for Africa's economic development through
			agriculture, and understood that the need for creating enabling
			environment in order to facilitate local activities of various private-
	0 . 20	D 1 1	sector players.
	Oct. 29,	Bangkok,	"An Innovative Attempt toward Rice Sector Development in
	2014	Thailand	Africa" at the International Rice Congress:
			In the event 1) CARD as an innovative initiative for rice sector
			development in Africa and 2) the CARD partnership with prominent
			research institutions were presented. The effort made by the CARD
			initiative, multi donor commodity plus value chain approach in rice
		NT 1 1 1	were highly appreciated by the audience.
	Aug. 25,	Nairobi,	"Progress of CARD and the Future of Rice Sector Development
	2016	Kenya	in Africa" at TICAD VI:
			The event was organized to present and review general achievements
			of CARD and country-level achievements in rice sector development
			in a few CARD countries. Moreover, future direction for Rice Sector
			Development in Africa was presented and discussed.
Tsukuba	Aug. 28-	Tsukuba,	Workshop on Planning, Implementation and Monitoring of
seminar	Sep. 30,	Japan	NRDS for SSA:
	2011		The participants developed "Common Needs Matrix". After the

			workshop, the participants brought back the matrix to utilize it as a
			reference for policy dialogue and strategic planning of
			program/projects through their NRDS process.
	ıg. 26-	Tsukuba,	Workshop on Planning, Implementation and Monitoring of
		Japan	NRDS for SSA:
201	12		The participants revised "Common Needs Matrix" developed in the
			workshop in 2011. After the workshop, these matrices are combined
			and distributed to 23 CARD countries to be utilized as a reference
			for policy dialogue and strategic planning of program/projects
			through their NRDS process.
Au	ıg. 25-	Tsukuba,	Promotion of African Rice Development through Strengthening
Sep	p. 6,	Japan	Coordination between CARD and CAADP for Sub-Saharan
201		•	Countries:
			The seminar was organized to develop a common understanding
			among the participants that CARD is in charge of a part of rice
			sector under the framework of CAADP and that the CARD initiative
			contributed to the implementation of CAADP process, to make a
			common guideline as well as country-specific action plans on how to
			strengthen alignment between CAADP and CARD and to learn
			about Japanese agricultural policy in the rice sector as well as
			observe rice cultivation sites in Japan.
Jul	1. 28-	Tsukuba,	Promotion of African Rice Development through Strengthening
Au	ıg. 8,	Japan	Coordination between CARD and CAADP for Sub-Saharan
201	14	-	Countries:
			The seminar was organized to learn about the CARD process and the
			necessity in strengthening its alignment with CAADP, to review and
			improve Country Action Plans formulated in the first year of the
			improve Country Action Plans formulated in the first year of the program, and to learn about the Japanese experience in agricultural policies through lectures and field visits.
Au	ıg. 17-	Tsukuba,	program, and to learn about the Japanese experience in agricultural policies through lectures and field visits.
	ıg. 17- p. 4,	Tsukuba, Japan	program, and to learn about the Japanese experience in agricultural
	p. 4,		program, and to learn about the Japanese experience in agricultural policies through lectures and field visits.  Promotion of African Rice Development through Strengthening
Sep	p. 4,		program, and to learn about the Japanese experience in agricultural policies through lectures and field visits.  Promotion of African Rice Development through Strengthening Coordination between CARD and CAADP for Sub-Saharan
Sep	p. 4,		program, and to learn about the Japanese experience in agricultural policies through lectures and field visits.  Promotion of African Rice Development through Strengthening Coordination between CARD and CAADP for Sub-Saharan Countries:  The seminar was organized to learn about the CARD process and the
Sep	p. 4,		program, and to learn about the Japanese experience in agricultural policies through lectures and field visits.  Promotion of African Rice Development through Strengthening Coordination between CARD and CAADP for Sub-Saharan Countries:
Sep	p. 4,		program, and to learn about the Japanese experience in agricultural policies through lectures and field visits.  Promotion of African Rice Development through Strengthening Coordination between CARD and CAADP for Sub-Saharan Countries:  The seminar was organized to learn about the CARD process and the necessity to strengthen its alignment with CAADP, to prepare
Sep 201	p. 4,		program, and to learn about the Japanese experience in agricultural policies through lectures and field visits.  Promotion of African Rice Development through Strengthening Coordination between CARD and CAADP for Sub-Saharan Countries:  The seminar was organized to learn about the CARD process and the necessity to strengthen its alignment with CAADP, to prepare Country Action Plans, and to learn about the Japanese experience in
Sep 201	p. 4, 15 p. 24-	Japan Tsukuba,	program, and to learn about the Japanese experience in agricultural policies through lectures and field visits.  Promotion of African Rice Development through Strengthening Coordination between CARD and CAADP for Sub-Saharan Countries:  The seminar was organized to learn about the CARD process and the necessity to strengthen its alignment with CAADP, to prepare Country Action Plans, and to learn about the Japanese experience in agricultural policies through lectures and field visits.
Sep 201	p. 4, 15 p. 24- et. 21,	Japan	program, and to learn about the Japanese experience in agricultural policies through lectures and field visits.  Promotion of African Rice Development through Strengthening Coordination between CARD and CAADP for Sub-Saharan Countries:  The seminar was organized to learn about the CARD process and the necessity to strengthen its alignment with CAADP, to prepare Country Action Plans, and to learn about the Japanese experience in agricultural policies through lectures and field visits.  Promotion of African Rice Development for Sub-Saharan Countries:
Sep 201 Sep Oc	p. 4, 15 p. 24- et. 21,	Japan Tsukuba,	program, and to learn about the Japanese experience in agricultural policies through lectures and field visits.  Promotion of African Rice Development through Strengthening Coordination between CARD and CAADP for Sub-Saharan Countries:  The seminar was organized to learn about the CARD process and the necessity to strengthen its alignment with CAADP, to prepare Country Action Plans, and to learn about the Japanese experience in agricultural policies through lectures and field visits.  Promotion of African Rice Development for Sub-Saharan
Sep 201 Sep Oc	p. 4, 15 p. 24- et. 21,	Japan Tsukuba,	program, and to learn about the Japanese experience in agricultural policies through lectures and field visits.  Promotion of African Rice Development through Strengthening Coordination between CARD and CAADP for Sub-Saharan Countries:  The seminar was organized to learn about the CARD process and the necessity to strengthen its alignment with CAADP, to prepare Country Action Plans, and to learn about the Japanese experience in agricultural policies through lectures and field visits.  Promotion of African Rice Development for Sub-Saharan Countries:  The technical capacity of the participating organization has been
Sep 201	p. 4, 15	Japan	program, and to learn about the Japanese experience in agricultural policies through lectures and field visits.  Promotion of African Rice Development through Strengthening Coordination between CARD and CAADP for Sub-Saharan Countries:  The seminar was organized to learn about the CARD process and the necessity to strengthen its alignment with CAADP, to prepare Country Action Plans, and to learn about the Japanese experience in agricultural policies through lectures and field visits.
Sep 201 Sep Oc	p. 4, 15 p. 24- et. 21,	Japan Tsukuba,	program, and to learn about the Japanese experience in agricultural policies through lectures and field visits.  Promotion of African Rice Development through Strengthening Coordination between CARD and CAADP for Sub-Saharan Countries:  The seminar was organized to learn about the CARD process and th necessity to strengthen its alignment with CAADP, to prepare Country Action Plans, and to learn about the Japanese experience in agricultural policies through lectures and field visits.  Promotion of African Rice Development for Sub-Saharan Countries:  The technical capacity of the participating organization has been improved for the implementation of the National Rice Development

# 5.2 **Outcome**

#### Learning from experiences of member countries

Learning from the experience of member countries was made possible primarily through (1) CARD meetings (General Meetings, SC meetings, and other seminars), and (2) individual exposure visits.

#### (1) CARD meetings

Knowledge sharing sessions at the initiative level were organized as part of the CARD meetings. Such sessions have provided opportunities to follow and understand the level of implementation of other member countries as well as to recognize similar difficulties/challenges, which promoted mutual learning among the member countries. In addition, public officials from the various CARD member countries have continued to network to solve common problems even after the conferences or seminars.

Similarly, detailed information about the rice sectors in each member country have deepened the understanding of the needs at the country level by SC members. This was helpful for some of the organizations which do not have local offices in member countries, as such information is not always easy to obtain through their own networks.

# (2) Exposure visits

There are countries that are leaders in the implementation of rice projects. These countries can share lessons-learned and know-how to those who are not active in such project implementation. Several rice specialists have moved from one country to another with the objective of sharing experience.

The following are examples of exposure visits conducted by member countries (not exhaustive). Opportunities for cooperation were mainly in research and seed production, and also mechanization. Also these visits have contributed to the application of effective government structure

Experiences shared with	from	Details
Cameroon	Nigeria Uganda DRC	<ul> <li>Cameroon had the opportunity to conduct two exchange visits in Uganda and Nigeria. Such field trips have made it possible to learn from the experiences of the host country.</li> <li>The Cameroon government brought back prototypes of a manual threshing machine from a trip to Uganda that a local craftsman manufactured. They have experimented in using the machine in a project.</li> <li>Some members of the DRC Rice Task Force have shared their experiences with Cameroon in the area of varietal selection. This has enabled the DRC to carry out a similar project.</li> </ul>

Ghana	Nigeria	The Nigerian experience of agricultural transformation has helped Ghana to adopt some strategies during the revision of our NRDS document.
Ethiopia	Tanzania Uganda	<ul> <li>There were opportunities to share experiences especially with Tanzania and Uganda.</li> <li>Technology sharing from Tanzania led to the introduction of machine prototypes.</li> <li>A number of researchers visited the research center in Uganda, and a national rice research and training center in Ethiopia was designed based on the Ugandan rice research center.</li> <li>Experience-sharing with Uganda regarding rice mechanization has helped determine how to address rice mechanization in Ethiopia.</li> </ul>
Kenya	Uganda	Officials of Kenya visited Uganda to benchmark the success of NRDS development.
Madagascar	Uganda	• The Permanent Secretary for the Ministry of Agriculture in Madagascar went to Uganda to learn about the implementation structure of NRDS within the Ministry.
Mali	Cote d'Iviore Senegal	<ul> <li>Ivorian taskforce members were invited by the Ministry of Agriculture in Mali for the Mali government to learn how to develop seed strategies. This was facilitated under the WAAPP Project. WB first supported Cote d'Ivoire and then expanded the same kind of methodology to Mali.</li> <li>In Mali, there is an ongoing study to define the appropriate mechanism to coordinate the implementation of the NRDS. This is already the case in some countries including Senegal and Cote d'Iviore, and Mali is trying to learn from such countries.</li> <li>Also reflections are underway to establish better connection between the production and the processing of paddy rice, and improve the quality of rice as leveraging learning from Senegal's experience.</li> </ul>
Mozambique	Uganda, Madagascar, Rwanda, Senegal	Mozambique has developed its national action plans/strategies based on the experience of Uganda, Madagascar, Rwanda, and Senegal.

# **Capacity building (Learning from SC members)**

Capacity building for member countries was provided (1) during the NRDS process, (2) through CARD meetings and (3) via the CARD website.

# (1) Technical backstopping during the NRDS process

Technical backstopping for member countries was provided by most of the SC members as well as coordinators and consultants of the Secretariat in the formulation of strategies by, for instance, providing comments on the NRDS draft for each country.

At the country level, in some countries, the SC members played an instrumental role in creating platforms for stakeholders to discuss the contents of strategies.

# (2) Presentations at CARD meetings

SC members delivered presentations during CARD meetings. Several SC members organized separate training/workshops or remote-learning seminars, such as the training in Tsukuba, Japan which was sponsored by JICA and targeted CARD member countries by providing experts and trainers. The provision of technical advice and information-sharing at these forums has contributed to the improvement of policy-making capabilities of participants.

# (3) Information sharing through CARD websites

Some SC members provided technical information and documents for the CARD website that member countries can refer to.

#### **South-South Cooperation**

South-South Cooperation has been promoted through (1) CARD meetings, and (2) specific training organized or conducted by SSC countries.

# (1) CARD meetings

Agriculture officials from SSC countries such as Vietnam and Thailand were invited to the CARD Secretariat-hosted meetings to share their experience with member countries. Government officials of the member countries learned primarily about the rice varieties produced in SSC countries which had a positive influence on seed development in the member countries.

# (2) Training organized by SSC countries

Third country training programs were provided by the Philippines (in particular, by JICA and IRRI in partnership with PhilRice), Thailand and Egypt in the areas of seed production, extension, mechanization and irrigation. Exchange visits to Brazil and Thailand were conducted as well.

Such training contributed to the improvement of rice productivity, since those who participated in the training applied what they had learned to their own countries. Such improvement was accelerated by the Action Plan which was developed during the training as well as the follow up visits by the officials of SSC countries.

Other countries such as Vietnam have contributed to CARD by implementing a rice development project with CARD member countries, while others were involved by participating in General Meetings. Such SSC opportunities have also enhanced the communication among participants after the training was over, and Social Networking Service (SNS) managed by the training organizations was often used for information exchange among ex-participants.

#### Positive influence on SSC countries

For SSC countries, strengthening South-South cooperation under the CARD Initiative is considered to be important for the following reasons:

- 1. They are able to strengthen their partnership with multiple African countries at the same time.
- 2. They are able to collect information on the rice production situation in each African country through discussions and reports presented during the training.
- 3. The training contributes to the capacity building of the member countries' officials as well as the SSC countries' officials.

## Partnership among SC members

Information obtained from other CARD SC members served as inputs for their planning and decision-making in regard to the funding of future projects in member countries. The technical institutions (FAO, IRRI, AfricaRice, and JIRCAS) were able to share their experiences, expertise and knowledge of the African rice sector with the other SC members. Financial organizations such as WB and IFAD were also able to share their experiences and expertise in the development of rice policies, project and sourcing for funding.

In addition to (1) the improved partnerships among CARD SC members in general and (2) project formulation by multiple SC members were promoted by CARD.

#### (1) Improved partnership

Below are some of the improved partnership cases identified. (Not exhaustive)

- o Partnership among research institutions (JIRCAS, AfricaRice, and IRRI) was strengthened
- IRRI was not in contact with AGRA or AfDB before CARD. New interactions were established.
- o The relationship between IRRI and FAO was strengthened.
- o A partnership between IRRI and JICA was developed.
- o Partnership was enhanced on mechanization between FARA and AfricaRice.

#### (2) Project formulation

The SC members, especially development banks such as the WB and AfDB, provided extensive support to governments to fund their agricultural and rural development projects with rice as a major commodity. This led to the acceleration of the implementation of strategies and concept notes for member countries. The projects developed in reference to NRDS or as a result of CARD's CARD's

fund matching activities at the regional level are listed in the 5.1.3 CARD-labeled projects.

Below are the examples of projects formulated by <u>multiple</u> SC members. (Not exhaustive)

- An electronic platform for rice mechanization in Africa was created. The IFAD Grant was planned, managed, and utilized by AfricaRice, IRRI, and FARA, focusing on South-South Cooperation. The platform allows over hundred researchers and private sector to exchange their views and ideas on mechanization in Africa. Also study tours to Thailand and Brazil were conducted.
- o Another example is the training in the Philippines as mentioned earlier, which was provided by JICA and IRRI in collaboration with PhilRice.
- o The West Africa Agricultural Productivity Program (WAAPP)-CARD remote learning program is a unique collaboration between CARD and a West Africa-wide program funded by the WB and implemented by the respective countries.
- In partnership with NEPAD, the CARD Secretariat advocates for policies on the integration
  of the NRDS into the CAADP investment plan at national level through JICA's training
  scheme.

#### **Public-private partnership**

At the country level, the development of the NRDS and sector strategies was the result of extensive discussions among key players, including both public and private sectors. Each government provided at least one opportunity for dialogue between the public and private sectors.

At the initiative level, there were meetings supported by CARD (e.g. TICAD side events, preconference seminars at General Meetings) that provided opportunities for information sharing between the public and private sectors such as private companies and associations.

Apart from information sharing at the initiative level, CARD indirectly supported the projects and initiatives that each SC member tried to realize with involvement of stakeholders in the private sector.

#### Partnerships among projects/initiatives

Prominent stakeholders and representatives from initiatives in the rice sector attended the CARD SC and General Meetings. This helped to harmonize and build partnerships among different initiatives. Coordination and alignment of some initiatives were improved as duplication was avoided. Several stakeholders were connected through CARD, and they worked together.

According to the Secretariat, CARD is in communication at the regional level with; i) Global Rice Science Partnership (GRiSP), ii) Technologies for Africa's Agricultural Transformation (TAAT), (iii) Partnershipe for Rice Systems Development in Africa (PARDA), iv) GrowAfrica, v) Regional Offensive for Sustainable Rice Production in West Africa, and vi) Competitive African Rice Initiative (CARI). (Not exhaustive)

The following are the projects and initiative implemented in the field of rice development and those which the CARD may possibly be able to work closely with in the next phase (Not exhaustive). At the same time, it is obvious that any projects and initiatives in rice sector would already have a positive impact on the implementation of the NRDS in member countries.

Name of the project/initiative	Funded/implemented by			
Regional Harmonized Seed Regulation Framework	ECOWAS-UEMOA-CILSS			
(ECOWAS-UEMOA-CILSS)				
Sustainable Rice Systems Development in Sub-Saharan	FAO, AfricaRice, NEPAD/AU			
Africa				
Capacity Development and Experience Sharing for	FAO (and South Korea)			
Sustainable Value Chain Development in Africa through				
South-South Cooperation				
Advisory and analytical work towards the development of	FAO			
efficient & inclusive rice value chains				
Rice Agric-Food System CRP, RICE (formerly, Global	IRRI, AfricaRice, CIAT, CIRAD, IRD			
Rice Science Partnership, GRiSP)	and JIRCAS			
Multi-national CGIAR Support to Agricultural Research	AfricaRice, AfDB, 11 African countries			
for Development of Strategic Crops in Africa (SARD-				
SC), Rice Commodity Value Chain				
Continental Investment Plan on Rice Self-Sufficiency in	AfricaRice, AfDB			
Africa (CIPRISSA)				
West Africa Seed Program (WASP)	CORAF/WECARD, UEMOA,			
	CILS/INSAH, USAID, AfricaRice			
West Africa Agricultural Productivity Program	World Bank and eligible African project			
(WAAPP)/East Africa Agricultural Productivity Program	countries, (Africa Rice)			
(EAAPP) - Rice Components				
Agricultural Productivity Program for Southern Africa				
(APPSA)				
the African Seed and Biotechnology Programme	AU			
(ASBP)/Africa Seeds				

# 5.3 Impact

# 5.3.1. Quantitative impact

Table 73: Harvested area, yield, production, consumption, and self-sufficiency of rice (Sub-Saharan Africa)

(1000 MT)	2008	2009	2010	2011	2012	2013	2014	2015	2016	2017
Rice harvested area (1000 Ha) FAO <sup>659</sup> (a)	8,704	8,271	10,201	9,880	10,937	11,238	11,239	11,460	11,822	N/A
Rice yield (MT/Ha) FAO (b)/(a)	2.30	2.44	2.55	2.52	2.55	2.43	2.38	2.34	2.35	N/A
Production of paddy rice (1000 MT) FAO <sup>660</sup> (b)	17,082	17,690	21,155	20,720	22,714	22,467	24,522	25,170	26,141	N/A
Production of paddy rice (1000 MT) USDA <sup>661</sup>	16,363	17,120	20,410	19,497	19,952	20,939	21,794	21,730	22,971	22,504
Production of milled rice (1000 MT) USDA <sup>662</sup> (c)	10,512	10,353	12,467	12,562	12,728	13,476	14,075	14,366	14,811	14,514
Consumption of milled rice (1000 MT) USDA <sup>663</sup> (d)	15,900	17,115	19,143	21,096	22,027	23,293	23,843	24,209	24,836	24,916
Self-sufficiency of rice (%) <sup>664</sup> (c)/(d)	66.1%	60.5%	65.1%	59.5%	57.8%	57.9%	59.0%	59.3%	59.6%	58.3%

The production of rice in Sub-Saharan Africa has increased steadily over the course of the CARD initiative. Based on FAO STAT that the Initiative seeks statistical guidance for, if the average growth rate is sustained beyond the years for which data is published, paddy rice production is expected to exceed the CARD initiative goal, which was to double the rice harvest from 14 million to 28 million tons in 10 years.665

This production growth was achieved through increases in both area and yield, but more so from the increase in harvested area as can be understood from the above table.

Improvement in self-sufficiency rate was barely observed during this period, primarily due to the rate of consumption increase that exceeded that for domestic production.

<sup>659</sup>Calculated based on FAO STAT database "Crops" (http://www.fao.org/faostat/en/#data/QC) 10/1/2018 update. Sub-Saharan Africa calculation is based on subtracting figures for Algeria, Egypt, Morocco, and South Africa from "Africa" figure, in line with CARD's  $\label{eq:control} \begin{tabular}{ll} methodology. \\ \begin{tabular}{ll} $^{660}$Calculated based on FAO STAT database "Crops" (http://www.fao.org/faostat/en/#data/QC) 10/1/2018 update database (http://www.fao.org/faostat/en/#database (http://www.fao.org/faostat/#database (http://www.fao.org/faostat/en/#database (http://www.fao.org/faostat/en/#database (http://www.fao.org/faostat/faostat/faostat/faostat/faostat/faostat/faostat/faostat/faostat/faostat/f$ 

<sup>&</sup>lt;sup>661</sup>Calculated based on USDA PSD online database "Grains" 8/10/2017 update

<sup>(</sup>https://apps.fas.usda.gov/psdonline/app/index.html#/app/downloads?tabName=default). Sub-Saharan Africa figure is based on USDA's classification and it is to be noted that figures for Central African Republic and Ethiopia are unavailable during the whole period and for Rwanda and Zambia since 2014/2015.

<sup>662</sup> Ibid.

<sup>663</sup>Ibid.

<sup>664</sup>Ibid.

<sup>665</sup> Average yearly growth rate for paddy rice production is 7.1% between 2007/2008 and 2014/2015. Applying this rate, paddy rice production is estimated to be 27,077 (1000 MT) in 2015/2016, 28,996 (1000 MT) in 2016/2017 and 31,051 (1000 MT) in 2017/2018.

## 5.3.2. Qualitative impact

#### **Sensitization**

#### Sensitization of member countries

Examples of good practices in one country have stimulated and motivated the CARD focal point and taskforce members in other countries. In some cases, such motivated officials took the initiative in fund matching. This may have resulted in the implementation of some projects, at least indirectly.

CARD was one of the factors behind a gradual increase in government ownership and commitment towards rice development. The steering committee members played an advocacy role to the Governments in order to strengthen political commitment towards the development of the rice sector.

#### Sensitization of non-member countries

Sudan, Malawi, Burundi, Guinea Bissau, and Angola have developed, or are working on their respective NRDS documents following the examples of other CARD member countries.

#### Sensitization of other stakeholders

Private sector participation in countrywide discussions on rice development was facilitated through the NRDS development and implementation process.

#### **Branding**

#### Branding of CARD as an initiative

The CARD Secretariat was invited to make presentations about CARD at events targeting a wider range of stakeholders that were put together by several SC members (e.g. the 4th International Rice Congress organized by IRRI in 2014 and the 7th Africa Agriculture Science Week organized by FARA in 2016). This has helped promote CARD and its activities, which would enhance the interests of Africa's public sector at the regional level.

#### Branding of the CARD SC members

Some of the SC members had opportunities to make presentations on their research results in CARD meetings. Through such opportunities, the name of these organizations were spread widely. Collaboration with CARD has facilitated the organization of such independent workshops by the SC members which had participants from different African countries.

#### Application to other strategy formulation

CARD's approach to developing NRDS was applied in articulating other strategies as follows.

- o In Uganda and Zambia, NRDS guided the government to take a crop-specific approach.
- o Madagascar developed a sub-sector strategy on the extension of its own accord.
- o The CARD approach was applied in the CAADP investment plan for Madagascar.
- The Ministry of Health in Madagascar decided to adopt the SIEM matrix approach that is used by CARD.
- In Benin, MAEP has started the work with cashew nut. Also, based on the experience of developing rice seed strategy, Benin applied the same methodology to the aqua seed strategy.
- o In Ethiopia, NRRDSE served as a model strategy for developing strategies for other important crops
- o Task force members of DRC are thinking to apply the same NRDS approach to Maize.

#### Other

# Establishment of institutions

- The establishment of the AfricaRice country office in Madagascar was indirectly influenced by CARD's promotion of the rice sector in that country.
- CARD encouraged the establishment of a new department for rice promotion within the Ministry
  of Agriculture in Madagascar.

# Increased interest in becoming a member of Africa Rice

• The Kenya government has started to think about becoming a member of AfricaRice, as they realized the importance of rice.

#### Collection of baseline data

• Governments took the opportunity provided by NRDS formulation to collect baseline data.

# 6. Conclusion

The output, outcome and impact of the CARD Initiative can be classified into those at the country level and at the initiative level.

At the country level, CARD provided support to the member countries for undertaking the following NRDS process.

- 1. NRDS formulation and launch (and updating): The member countries develop the NRDS and seek government approval.
- 2. Gap analysis, prioritization, and concept note formulation: By using the NRDS, the countries would identify areas where intervention is necessary through gap analysis and prioritization. Concept notes are formulated for prioritized interventions.
- 3. Lobbying for funding: The countries would lobby for funding from donors and their own governments.
- 4. Implementation: The formulated projects are implemented.

In terms of policy development, the NRDS and sector strategy formulation in each country has been promoted largely by virtue of the Initiative's support. In regard to the NRDS, all the countries have been successful in formulating the NRDS and some have even revised it. All of the NRDSs have obtained government approval except for Ghana's revised version, which is currently undergoing the approval process. The rice seed strategy has been drafted in 21 countries, of which 4 have obtained official approval. For the mechanization strategy, the strategy has been developed in 5 countries, of which 2 have officially been approved. There are also other countries that are preparing the mechanization strategy, and mechanization training has been conducted for member countries recently.

In regard to implementation and monitoring, the evaluation team looked at the achievements in terms of the concept notes and CARD-labeled project formulation. The concept notes were created in 20 countries while CARD-labeled projects were formulated and were or are being implemented in 21 countries. There are some countries where concept notes were not developed, and instead CARD-labeled project were created. These projects are included in this report based on the broad definition of a "CARD-labeled project" according to the CARD Secretariat, which is defined as a project that refers to the issues identified in the NRDS. Finally, NRDS evaluation reports are being developed in 11 countries.

At the Initiative level, the outputs can broadly be categorized into 5 categories:

**General meeting:** 6 meetings were held in 2008, 2009, 2010, 2011, 2013 and 2015 to update progress of CARD.

**Steering Committee:** 12 meetings were held once or twice a year to discuss and decide on the operation and management of CARD.

**Workshops and training**: A video conference seminar, a regional workshop, a pre-conference seminar, side events and seminars at Tsukuba were organized by the CARD Initiative.

**Website:** Technical materials and analytical work produced by SC members were shared on CARD website.

**Other:** Other achievements include the facilitation of information exchange among stakeholders through e-mail correspondence.

These outputs at the country and initiative levels have created various positive influences (outcomes and impacts) for the stakeholders of CARD as follows:

**Takeaways from the experiences of member countries:** Through CARD meetings and exposure visits, countries were given opportunities to develop networks and learn from each other's experiences

Capacity building (in terms of learning from SC members): Through the NRDS process, workshops, conferences and CARD websites among others, member countries were provided capacity development opportunities.

**South-South Cooperation:** Participants were exposed to the experiences of their SSC counterparts through conferences and training or study tours that were organized by SSC countries. Technologies from SSC countries were shared.

Application of CARD's approach in the formulation of other strategies: CARD's approach to developing the NRDS was applied in the strategy formulation for other crops as well as for other sectors For example, in countries such as Uganda, Zambia and the DRC, the NRDS guided the government to take a crop-specific approach.

Although policy development is a big achievement at the country level, many stakeholders emphasized the necessity of further action and support for policy implementation. At the initiative level, CARD meetings have provided valuable opportunities for participants to exchange information and experiences. However, CARD could have further leveraged on information from CARD SC members as well as the knowledge that member countries acquired through the NRDS process.

## 7. Analysis

# 7.1 Factors that promoted or impeded the implementation of NRDS and sector strategies

This section lists the factors that promoted or impeded the implementation of the NRDS and sector strategies. As these factors are important elements behind the success or challenges of the CARD Initiative, they may have to be factored into the decision-making process on promoting development and implementation of NRDS.

These factors have been identified, aggregated and analyzed by the evaluation team as key elements of the implementation of the NRDS in the respective countries as well as of the activities at the regional level.

However, this section does not provide recommendations; rather, it only states the factors behind the NRDS implementation based on analysis through stakeholder interviews and questionnaires. Accordingly, the following list may have factors that would not be part of our policy recommendations due to reasons such the factors being unrealistic, whilesome of the factors are included in the policy recommendation section further down in the report.

### Government

Factors	Description of factors
The importance of rice for the national economy and/or food security	<ul> <li>A country's government is observed to be more committed to the success of the NRDS when the importance of rice in the said country is apparent with the increasing demand and lagging production of rice.</li> <li>Likewise, when the government is focused more on other areas such as natural resources and infrastructure, the budget allocation for agriculture would reflect this lower level of prioritization.</li> </ul>
Ownership and support from high-level government officials	<ul> <li>Ownership demonstrated by high-level government officials would not only facilitate work within the ministry, but also influence other related ministries.</li> <li>Such ownership contributes to enhanced stakeholder involvement and the promotion of strategy implementation.</li> </ul>
Assignment of appropriate unit	<ul> <li>The CARD focal point should be from a ministry with greater government authority and a wide scope of work whereby a value-chain approach to the NRDS can be undertaken, as compared to someone from a research institution.</li> </ul>
Authority/level of CARD focal point	<ul> <li>If the CARD focal point has sufficient authority, the focal point would be in a position to influence other high-ranking ministry officials (especially officials at the minister/prime minister/ president office level). Also the government budget for rice varies depending on the level of focal point.</li> <li>At the same time, a high-ranking official who is responsible for multiple</li> </ul>

	crops can only spare limited attention on rice.
Number and capacity of government officials	<ul> <li>The implementation of the NRDS can be limited by the lack of sufficient personnel and lack of expertise on rice within the ministry, as well as the lack of skills necessary for fund mobilization, donor coordination and project management.</li> </ul>
Financial resources	- Without sufficient funding, NRDS activities cannot be fully implemented.
Authority of the NRDS	<ul> <li>When a national master document for the agriculture sector is already in place for the government and donors, it is difficult to institutionalize NRDS as the point of reference for rice development projects.</li> </ul>
Action plan for NRDS implementation	<ul> <li>Action plans on NRDS implementation that do not clearly define the roles and responsibilities of every stakeholder may result in inefficiency or lack of action.</li> </ul>
Incentives for rice development promotion	- The lack of financial (e.g., funding for monetary allowances for attending workshops) and non-financial (e.g., recognition) incentives for government staff to promote CARD may result in a lack of accountability.
Bureaucracy	- If the government's approval process is too bureaucratic and cumbersome, development partners may not be able to obtain the required approval for new projects.
Government structure for implementation	<ul> <li>A taskforce/rice secretariat responsible for implementation as well as a forum to discuss rice development are necessary for mobilizing resources, facilitating coordination, and following up on NRDS implementation.</li> </ul>
Continuity of CARD focal point /taskforce/high-ranking officials	If someone is new to their current position, the absence of an appropriate hand-over process may result in the new focal point not being aware of previous CARD activities.
Other government policies	<ul> <li>Export ban: Export bans on rice may discourage stakeholders in the rice sector, in particular farmers.</li> <li>Subsidies: Agricultural inputs subsidies motivate farmers to continue cultivating rice.</li> </ul>

### **CARD Secretariat**

Factors	Description of factors
Communication	- Frequent communication directed at SC local offices and Partner Organizations as well as government officials is a key to keeping stakeholders aware of and engaged in CARD.
Provision of personnel	<ul> <li>While deploying consultants from the CARD Secretariat has been helpful, CARD's visibility could be further increased by having more resident staff in the member countries.</li> </ul>
Financial resources	<ul> <li>Countries where more budget funds have been allocated for rice development could be given further assistance by CARD due to their promising environment for CARD initiatives.</li> </ul>
Number and capacity of human resources	<ul> <li>The amount of time taken to achieve the planned objectives is partially dependent on the number of staff working in the CARD Secretariat.</li> </ul>

Authority	<ul> <li>An internal financing mechanism in the CARD Secretariat would give it more power to influence donor coordination at the country level.</li> <li>If the CARD Secretariat is given a higher authority, dialogues would go smoothly at the highest level of management of SC members/Partner Organizations.</li> </ul>
Advocacy for government high-officials	<ul> <li>When the highest level of government has not yet been adequately sensitized, follow-up communication should be targeted for not only technical staff but also decision makers. In that sense, policy dialogue would be a key factor to assist the member countries with strategy implementation.</li> </ul>
Methodology	<ul> <li>Having a proper methodology whereby recommendation-making bodies such as task forces are formed and their roles defined, and then developing strategies based on the bodies' recommendations would be a key factor for the success of CARD's initiatives, instead of merely hiring consultants to formulate the strategies for the member countries.</li> <li>The above factor would also ensure the retention of ownership on CARD-related work among the taskforce members.</li> </ul>

# **SC** members and Partner Organizations

Factors	Description of factors
Communication between the SC member representative and SC local office	<ul> <li>Communication between the headquarters and local offices of SC members has been essential for raising awareness at the country level.</li> </ul>
Awareness of CARD	<ul> <li>SC members would need to have institutional knowledge in regard to CARD (e.g., good practices, lessons learnt) as well as its management and structure, including CARD's specific objectives, activities, and roles.</li> <li>CARD needs to be mentioned in key donor meetings to raise awareness and visibility of CARD in each country, particularly among SC local offices.</li> <li>Visibility is a key factor to avoid work duplication by other stakeholders.</li> </ul>
Incentive to participate	<ul> <li>Sufficient incentives must be available for donors to choose rice over other crops or to continue investing in rice after completion of their existing projects.</li> <li>A success factor may be to clarify to the SC members that the major benefits from working with the CARD Secretariat would be collaboration with other organizations and information sharing between African member countries, and that implementing projects under NRDS in addition to their own strategies would become smoother with the above benefits.</li> </ul>
Commitment	<ul> <li>The participation of SC and other donor agencies is a key to accelerating rice development at the country level, particularly after the finalization of the NRDS and when starting to implement the NRDS.</li> <li>The commitment of each SC member is important, as it can trigger tremendous progress in collaboration and project formulation among the SC members and development partners.</li> </ul>

	<ul> <li>If CARD is not part of the job description of the focal points of SC member countries, they are less motivated to work on CARD.</li> <li>Further, the active participation of SC members in CARD initiatives would dispel the notion that CARD is primarily JICA-driven, which would then further encourage other SC members and partners to expand their participation.</li> </ul>
Roles of SC members	- The clarification of the roles of the country offices by the CARD Secretariat or SC headquarters would be key to setting clear expectations and goals.
JICA's support	<ul> <li>Local office: In the country where JICA local office takes the initiative in speaking other donors for coordination, CARD has been promoted well which led to the success of the initiative.</li> <li>Expert: The advisors dispatched by JICA were able to support policy formulation and capacity building of government officials, by virtue of being a member of task force/sectoral meetings.</li> </ul>
Inclusion in organization's development assistance strategy/policy	Making the rice agenda a priority among the donors would therefore be a key in the success of the NRDS.
Donor presence and office functions	- Having direct donor presence in the member countries would be a factor in the smooth implementation of NRDS.
Success stories from rice projects	- The lack of success stories from prior or existing rice projects may have contributed to the lack of momentum in regard to rice production promotion.
Collaboration	<ul> <li>A key success factor could be that CARD is receptive to other initiatives that are being implemented in rice sector.</li> <li>Another success factor would be that CARD could play the role as a paramount coordinator among the donors to mobilize resources based on the NRDS. Such discussions on coordination have been done at regional level during the first phase, so in the next phase CARD can focus on promoting coordination at the country level.</li> </ul>

# **General Meetings and SC**

Factors	<b>Description of factors</b>
Frequency	<ul> <li>Meeting infrequently with high-level representatives may reduce the SC members' level of commitment.</li> <li>There is a tradeoff in regard to the frequency of meetings. If CARD organizes meetings more regularly, there will be continuity in the discussions, and the relationships among the stakeholders will be strengthened but at the cost of lower priority of country-level activities. Conversely, when the meetings are infrequent, the CARD Secretariat can concentrate on country-level activities but at the cost of weaker continuity of the meetings and stakeholder relationships.</li> </ul>
Timing	<ul> <li>When the SC meeting is often held in conjunction with other important meetings and is scheduled at the end of the program, the perceived importance of the meeting as well as the interest and participation of stakeholders would be reduced. Therefore, having more standalone SC meetings would increase the motivation and commitment of the relevant</li> </ul>

	stakeholders.  - Another key factor could be inviting key people to CARD meetings that are held in conjunction with major regional conferences, or at least have CARD activities introduced in such conferences.
Participation/membershi p	<ul> <li>The CARD meetings would be well-run when they include major stakeholders.</li> <li>Making sure the number of participants in the meetings is not overly large so as to not make decision-making difficult is another key factor. Preparing a good agenda on what to decide in order to ensure that the meeting is well-run and efficient would also be helpful.</li> <li>A success factor would be having executives with decision-making powers as steering committee participants.</li> <li>Changes to the organization/country focal point participating in CARD meetings will affect the quality of discussions, because new focal points are not always well aware of the content of previous meetings.</li> <li>Proactive attitudes among SC members will improve discussions.</li> <li>The rank or position of the CARD staff corresponding with the respective governments should match those with that of the government officials they are corresponding with in order to ensure smooth discussions.</li> </ul>
Authority	<ul> <li>The CARD General Meetings would be the best place to make decisions and approve the Work Plans of the CARD Secretariat.</li> </ul>
Meeting agenda	<ul> <li>Discussions on the progress of the work of SC members, ideas on how they could improve collaboration, and finding synergies are also important in addition to CARD work plans and special projects on seed and mechanization on the meeting agenda.</li> <li>The time required for discussion among SC members should be taken into account at SC meetings.</li> <li>CARD can provide opportunities in the SC meeting agenda to have discussions and facilitate them, especially in regard to collaboration.</li> </ul>
Logistics	<ul> <li>The efficient handling of logistics for meetings and other activities is a key factor.</li> <li>A successful example of good logistics would be the SC meeting which was very efficient and organized, as everything was on time, documents were well-prepared, and the meeting was organized well in advance.</li> </ul>
Venue	<ul> <li>The selection of the CARD meetings and conferences is a key factor – a central hub location as the venue would allow CARD to influence stakeholders in the host country.</li> </ul>

# Other

Factors	Description of factors
Selection of member countries	<ul> <li>A key factor would be CARD selecting countries that share similar climatic soil conditions and are not self-sufficient in rice.</li> <li>The major rice producing and consuming countries need to be included where rice is considered as a strategic crop for the local market and has high potential for export.</li> <li>CARD can also add countries that do not necessarily produce much rice but have potential in terms of areas suitable for rice cultivation</li> </ul>

	- However, the promotion of CARD activities in politically unstable countries has been difficult due to the security issues there.
Distribution of roles among the CARD Secretariat, JICA, and other SC members	<ul> <li>The role distribution among AGRA, NEPAD, and JICA to ensure CARD engagement with its Supporting Partners should be clarified.</li> <li>The clear separation of CARD and JICA in terms of their responsibilities is a key factor in order to avoid cases where CARD is looked upon as being controlled by JICA or where government counterparts mistake the achievements of other donors as being a contribution from Japan. The clarification of the responsibility of Process Assistance Organization (PAO) may also contribute to the improved understanding of role distribution.</li> </ul>
Indicators and baseline data	<ul> <li>Baseline data and better indicators should be established so that stakeholders can understand the outputs, outcomes, and impacts of CARD activities.</li> <li>In the current phase of CARD's initiatives, there is a lack of the aforementioned indicators, and therefore the evaluation had to be based on the narratives of stakeholders.</li> </ul>
Availability of reliable statistics and evaluation of progress	<ul> <li>Reliable statistics is a key factor to help in objectively showing the achievements of CARD.</li> <li>Also, without an adequate evaluation mechanism or framework, stakeholders will not be able to track the progress of the strategies.</li> </ul>
Introduction of rice as a new crop	<ul> <li>In the countries where rice development and aid are already widespread, the government tends to focus on the existing scheme, committing less attention to CARD.</li> <li>On the other hand, it tends to be easier to introduce different varieties of rice in countries where rice is new and consumers do not have particular preferences for the taste.</li> </ul>
Adaptation to local context	<ul> <li>Adapting CARD's initiative to the local needs and requirements is a key success factor. For example, countries like Benin may have a limited number of donors present in the country, and the effective management of many independent projects may be difficult, and therefore the Benin government had requested CARD to develop concept notes for them.</li> </ul>
External Factors	<ul> <li>Internal conflict and terrorism, and the Ebola virus epidemic have been major challenges affecting CARD's activities.</li> </ul>
Private-sector involvement	<ul> <li>Investment in the rice sector by the private sector could contribute to accelerating the increase in rice production in a country.</li> </ul>
Demarcation of similar initiatives	<ul> <li>Clarification of the strength of CARD as compared to other similar initiatives would increase the visibility and understanding of CARD by stakeholders.</li> </ul>

# 7.2 Sustainability and prospects for African rice sector development beyond 2019

### 7.2.1. Sustainability and prospects at the country level

The progress that has been demonstrated by successful countries showed that a high level of awareness of CARD/NRDS among stakeholders in the country is important.

Our experience shows that it is indeed possible to develop policies in the respective countries as long as the local focal point shares the vision of CARD activities. However, in order to develop meaningful and significant policies, it is very important to select member countries that value rice as one of their important crops and are in need of external support to develop their rice sector.

In order to continue promoting fund matching after the finalization of policy documents, other relevant government officials should be also aware of CARD/NRDS. Accordingly, the assignment of focal points and taskforces is key. In other words, appropriate units have to be assigned to implement the policy, which can cover different areas of the rice value-chain. Further, there must be effective succession planning with regard to the focal points and taskforce members.

If government officials understand the priorities described in NRDS/sector strategies, at the least they are able to identify areas that are in need of donor support and connect donor projects with these priority areas. However, for the purpose of harmonization and collaboration among different projects, other stakeholders—including SC local offices—are expected to be fully aware of CARD/NRDS. Thus, CARD must be in frequent communication with the stakeholders to facilitate its promotion, and government officials should initiate this. When high-level government officials are committed to motivating technical officials to promote CARD to other stakeholders, approaching donors will be smoother. Similarly, institutionalizing regular meetings between government officials, donors, and other stakeholders is an important factor.

Monitoring has not yet been conducted in many countries. For effective monitoring, targets and goals have to be clearly set from the beginning. In addition, baseline data and reliable statistics are necessary for government officials as well as for SC members to explain the impact of each project to other stakeholders.

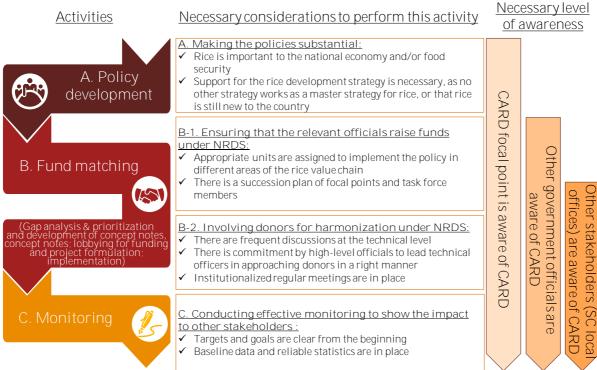


Figure 56: Sustainability and Prospects at Country Level

### 7.2.2. Implications for the next phase of the CARD initiative

The most significant issues the CARD initiative is facing in the first phase are:

- 1. Although CARD started with a clear objective and 4 identified approaches for achieving its objective, the strategy remained weak.
- 2. Therefore, the strategic prioritization of activities, roles and responsibilities of the stakeholders, infrastructure support, and resource allocation were not optimal. CARD morphed into relying mainly on the Secretariat to implement its strategy. The CARD Secretariat was mandated with an extensive range of activities beyond the human and financial capacity given to it by the CARD SC. As a result, activities were neither strategically selected nor fully implemented by the CARD Secretariat. Rather, it had to utilize limited resources in response to the demands from its counterparts on an ad-hoc basis, which ultimately undermined the potential impact that it could have otherwise delivered.
  - At the country level, policy development is a big achievement. On the other hand, many government officials mentioned the challenges in implementing strategies on their own and requested for continued support in this area.
  - Information sharing was limited to opportunities at events such as conferences and workshops, and in response to specific inquiries. CARD could have taken better advantage of the wealth of information and experience owing to its Pan-African and multi-institutional nature.

For other stakeholders,

- Since roles and responsibilities were not clarified and institutionalized for CARD SC members, their strengths were not sufficiently leveraged and their level of involvement in the Initiative remained somewhat low.
- While the ownership and commitment of member countries' governments is fundamental to the success of CARD, their leadership was not always displayed that.
- 3. Except for those who have been directly engaged in with CARD, many people interviewed stated that they did not have a clear idea of what CARD was doing exactly.

CARD was intentionally started without a clear plan for its strategy. It was meant from the onset that it should be gradually refined as the needs of member countries became clear. However, although CARD has come to define its priorities through the years, these have never been clearly discussed nor defined in written form. Furthermore, the roles and responsibilities with regard to these priorities were not clarified. This has hindered the strategic alignment of infrastructure support and financial resources, and has also led to the heavy reliance on the Secretariat to implement the Initiative's

strategy.

The Secretariat had very limited resources in the first place. It has been provided with only 2 coordinators, 4 part-time CARD Consultants, and about 50 million JPY annually. There was an apparent gap between the given resources and its extensive activities in the 23 member countries as follows:

At the country level: The CARD Secretariat supported the NRDS process from policy development to implementation, and sometimes even included monitoring.

At the initiative level: The Secretariat organized General and SC meetings as well as irregular workshops/seminars that aimed to promote partnership, harmonization, knowledge sharing and mutual learning among the stakeholders.

Therefore, the limited resources were thinly distributed across various activities without a strategic focus. Even so, in the first phase, all member countries have achieved policy development and information exchange/partnership at conferences by virtue of the Secretariat's extensive efforts. However, the support of the Secretariat was not enough to enable government counterparts to keep negotiating with relevant donors and formulating multiple projects by themselves in many countries.

For the SC members, the lack of a more operational definition with regard to their roles and responsibilities has hindered them from playing a more effective role. In most cases, their level of involvement at the country level was minimal, and even at the initiative-level their full potential remained unfulfilled. CARD could have taken better advantage of the wealth of expertise and strengths that SC members could bring to this coalition-based Initiative.

Further, given the nature of the Initiative which places emphasis on the ownership and sustainability of CARD activities by member countries beyond the years of the Initiative, government commitment is the key to the success of CARD. However, this was not always observed, limiting the realization of potential impacts that CARD has tried to catalyze.

As a result, CARD's contributions were visible mainly to policy makers (CARD focal points and taskforce members) and some representatives from the SC headquarters who were closely engaged with CARD, while it remained unclear for other stakeholders (such as many of the local offices of SC members and government officials who were not taskforce members). Basically, the aforesaid stakeholders did not have a clear understanding of the CARD initiative, unless the CARD focal point of the government had strong leadership to promote CARD activities. In fact, a good number of

stakeholders mistakenly expected that CARD could finance projects in certain areas of the rice valuechain or find donors on behalf of the governments.

Taking into account the issues raised above, in order for CARD to make further meaningful contributions to African rice development in the future, it is suggested that CARD should take the following steps:

- 1. <u>Identify the priorities and clarify the scopes</u> based on a clear and competitive strategy, focusing on activities where there is a high level of need and a large magnitude of expected impacts, and which other donors cannot contribute to.
- Assign roles and responsibilities among stakeholders and align activities, infrastructure support and resources accordingly. And, ensure that each stakeholder fulfills his or her own roles and responsibilities.
- 3. Finally, it is important to <u>communicate and engage with relevant stakeholders</u> at both country and SC HQ levels in order to create a clear understanding about the vision, strategic priorities, the scopes of work, and targeted impacts of the CARD initiative. This will further enhance cooperation among the relevant government officers and donors.

Regarding "1. Priorities and scopes", based on the interviews and questionnaires, the evaluation team highly recommends that CARD primarily focuses on implementation support through fund matching, donor coordination and policy dialogue in the next phase, while other activities can be continued at varying levels of effort depending on the situation. With regard to implementation at the country level, CARD can provide support for promoting fund matching with donors, making clear that the eventual goal is for member countries to fully undertake this role by themselves. High-level policy dialogue at both initiative and country levels is also important. Buy-in from the SC members' HQs will allow them to include rice promotion in their own country strategies, which will make it easier for the government to raises funds from them. Also, agreement with high-level government officers will facilitate budget allocation and financing, inter-agency communication and fast decision making at the country level. (Please refer to the table below for the detailed suggested actions for each activity).

The proposal of the Chapter 8 deals with the structure, "2. Roles and responsibilities among stakeholders", "3. Communication with relevant stakeholders" and other perspectives to be considered in order to conduct the activities.

Activ	Activities	Current issues and expectations	Level of	Measurabilit	Irreplaceabili	Priority	Measurabilit   Irreplaceabili   Priority   Actions in the second phase 668
			impact <sup>666</sup>	y <sup>667</sup>	ty		
∢ A	(1	■Among countries	Indirect but	Difficult to	Some	High-	Among countries
	Information and	(1) Countries with good progress need further	broad impact measure		organizations	Middle	organizations   Middle  (1) Increase opportunities for learning
	knowledge	information from advanced countries such as on		(Possible	including SC		from non-member countries (More
es a	sharing	Southeast Asia. South-South Cooperation is	stakeholders indicators:	indicators:	members		South-South Cooperation including
t th		preferable for those countries.	in rice sector Number of	Number of	provide		exposure visits, projects and workshops
ie i		■Among SC members		participants	information		can be explored.)
niti		(2) SC members expect to understand through		in events,	on rice but		Among SC members
ativ		CARD the activities and achievements of		number of	not		(2) Host more workshops and events for
e l		other SC members to avoid duplication of		opportunities necessarily	necessarily		knowledge-sharing among SC members,
eve		efforts and identify possible		provided,	comprehensi		which is also beneficial in maintaining
l		partnerships/cooperation, but the time for		information	ve		momentum and engagement
		such discussions is not always sufficient.		access)			■All the stakeholders
		■All stakeholders					(3) Create database of best practices and
		(3) Countries that started NRDS process only					lessons learnt (Consolidate
		recently should be able to learn from those					achievements in the first phase and
		countries that have faced similar problems					ensure accessibility to all stakeholders
		and have know-how. But they do not know					among member countries, such as via
		how to get such information. Stakeholders					CARD website. Also exposure visits by
		currently rely on trainings and general					government officials to other countries
		meetings or by making specific requests to					can be systematized.)
		the Secretariat (in which the requester must					(4) Restructure website and promote it,
		know the specific information they are					based on an analysis of who is actually
		looking for) in order to access best practices					using the information, what knowledge
		and lessons learnt.					should be shared and how it should be
		(4) The CARD website has several non-					distributed. CARD should also ensure

666 "Direct" implies the direct impact on the achievement of the target (e.g. increase in rice production)
667 "Measurable" implies that the impacts of actions are measureable.
Also as is mentioned in the interim report, there should be baseline data and better indicators at initiative level that can be traced in order to understand the output, outcomes, and impacts of CARD activities, including thorough evaluation studies. In the first phase, although the goal of doubling rice production was set, it has been challenging to explicitly confirm how much exactly CARD contributed to the achievement of the goal. In this sense, CARD should be able to explain by setting indicators to demonstrate their direct contributions. In this chart, possible indicators are presented for each activity.
668 Optional actions are those which require a lot of cost and effort thus could be considered only when CARD has room to think about additional vork.

	functioning links, limited obvious updates,			li	links are working, information is timely
	and according to some stakeholders, limited			In	uploaded, relevant information (such as
	technical information (e.g. comprehensive			te	technical information from SC
	information regarding rice development			<u>ш</u>	members) is available, navigation is user
	situation in member countries) that several			fr	friendly etc.
	stakeholders referred to it as lacking			(S) D	Deliver information about progress of
	dynamism and not encouraging returning			th	the CARD initiative regularly to
	visits. In fact, some stakeholders in the			st	stakeholders via email, CARD website,
	member countries did not know about the			ar ar	and social media such as Facebook. (The
	website.			3	content does not have to be fancy and
	(5) Not all the stakeholders know what is going			ა 	could be a simple one-pager distributed
	on around CARD and whom to contact when			ш	monthly to remind stakeholders of
	they have inquiries about CARD.			<u> </u>	CARD.
	Communication is heavily based on personal			<u> </u>	-(Optional) Ask CARD focal points to
	connections.			īd	prepare annual NRDS progress
				re	reports of their own country and
				<u>d</u>	publish them
			,	;	
B)	VRDS,	Indirect but Difficult to	to Irreplaceable High	<u>=</u>	Support the CARD focal points and
Policy dialogue	the following should be considered. broa	broad impact measure	(In terms of	<del></del>	the governments in ensuring the buy-
and advocacy/	- For donors that have their own funds, on	(Possible		-=	in and involvement of high-level
harmonization of	such as WB and AfDB, investments in stake	stakeholders indicators:	s: backing of		officials of SC members for rice
the rice sector	rice projects cannot be prioritized in ric	in rice sector Number of	of major donors	ъ	development to be part of their own
	without including it in their country	dialogues	and no other	· S	strategies and to facilitate project
	strategies.	(conducted)	d) coordination	¥	formulation at country level
	- For implementing donors, such as		framework	(2) <b>S</b>	Strengthen lobbying for officers at
	FAO, they operate based on the		specifically		the minister/prime minister/president
	project budget. They collect funds		for the rice		office level by leveraging the SC's
	either by A) donor coordination to get		sector)	<u>မ</u>	existing bargaining power in order to
	funds from donors or B) securing				<ul> <li>Gain recognition of NRDS and</li> </ul>
	funding of tied aid of donor				ensure incorporation of the
	governments for rice projects.				strategy and concept notes into

	3)	minister/prime minister/president office level to commit more to NRDS. Countries that have great commitment from high-level government officials tend to show good progress.  3) Some regional economic communities develop their agriculture/rice/investment strategies that should be implemented by member countries. Considering this situation, alignment of NRDS with sub-regional and regional policies is essential.					(3) E	- Recommend them to establish a dedicated unit for rice - Raise their awareness of the progress of NRDS - Support the government to consider instituting regulations ex. Regulations for quality, grading, incentives for investment, trade policy etc.  Expand policy advocacy to subregional and regional levels
ি ই ই Activities at the country level	C) Policy development (2) (3)	<ol> <li>As the situation around rice in the country changes, the strategy documents require revision. In some countries their focus has already changed from production to postharvest even during the first phase.</li> <li>NRDS is sometimes developed without the sufficient involvement of development partners. In order to accelerate the implementation, the development partners should also be the co-owner of the strategy. Also, the SC members' existing expertise can be leveraged (e.g. FAO provides policy development and institutional support for governments).</li> <li>It is difficult for CARD to have a direct influence on project formulation unless NRDS is covered under the umbrella policy of a Tanzania).</li> </ol>	Indirect impact primarily on policy makers	Measurable (Possible indicators: Number of countries which developed/re vised their strategies)	Support on policy development is provided by others but irreplaceable in terms of rice strategy and NRDS process	(2) (3) (3) (3)		Provide assistance for renewing current strategies, since many of the strategies will end in 2018 in line with the CARD initiative, and the state of rice development in the country is likely to have changed Ensure involvement of development partners (at the very least SC members) in the policy development process  Strengthen the incorporation of NRDS in existing policies and investment plans (e.g. National Agriculture Investment Plans developed in the context of CAADP)

	_							
D)	(1)	The mere existence of policies may not lead	Direct and	Measurable	Irreplaceable High	High	(1)	Support in preparing an action plan
Implementation		to implementation. Without an action plan,	broad impact (Possible	(Possible	(In terms of			for implementation
(Fund-matching		government officials would not take action.	on	indicators:	emphasizing		(5)	Establish country-level SC
support; donor	<u>(2</u>	) Currently there is no donor coordination	stakeholders	Number of	the			committees (This could be done in the
coordination)		mechanism for rice development at the	in rice sector CARD-	CARD-	ownership of			form of a sub-group of an existing
		country-level and limited knowledge of		labeled	member			donor coordination group on
		CARD among SC local offices. CARD may		projects,	countries and			agriculture, as depending on the
		hold regular meetings involving different		funding for	promoting			country, there are other strong players
		stakeholders including government officials		projects)	coordination			in the rice sector who are not
		and development partners to talk about their			without its			represented in CARD SC. This
		intervention after finalizing the NRDS. This			own funding			committee could be led by one of the
		would create more awareness about CARD			mechanism)			local SC offices and be responsible for
		and also promote the sub-projects envisaged						raising awareness of CARD/NRDS,
		in NRDS. In most cases, governments do not						coordinating rice interventions, and
		have adequate funds for facilitating meetings						tracking the achievements of each
		across the countries.						stakeholder under NRDS process at
	$\widehat{\mathbb{G}}$	) The capacity of CARD focal point to lobby						country level.
		for funding is limited. The CARD focal point						-(Optional) Provide funding support
		does not know how to sell concept notes.						for taskforce/implementation units in
	4	) Even if CARD focal point can approach the						some countries for meetings if there is
		right officers of the development partners,						no budget allocated for the CARD focal
		without commitment from the headquarters,						point by the national government
		project formulation will not be easy. Thus, a					$\mathfrak{S}$	Support CARD focal point and
		dual approach, namely marketing at both HQ						taskforce in marketing concept notes
		and country levels is recommended. The						especially by encouraging them to
		CARD Secretariat can facilitate the sharing of	<u></u>					leverage on existing government-donor
		fund matching opportunities at the HQ level						channels.
		among the SC members and promoting					4	Host roundtables for SC members at
		influence in local offices.						the initiative level after the concept
	(S)	In the countries where the CARD focal point						notes are finalized. (This could be done
		is not in charge of policy planning or project						as part of existing meetings for CARD

	coordination, responsible officials should be						focal points to share concept notes with
	engaged in the NRDS process.						SCHQ. Lobbying for strategy is already
	(6) When a new CARD focal point is assigned,						mentioned in the "B) Policy dialogue
	the former CARD focal point is not able to						and advocacy".)
	spend enough time for the handover. Thus the					(5)	Add officers in charge of policy
	understanding of CARD by the current						planning and project
	CARD focal point is limited, so is his/her						coordination/management in each
	involvement in CARD activities. If there is a						country's ministry to taskforce
	dedicated unit, at least institutional						members and coordinate closely with
	knowledge can be stored.						them so as to ensure the coordination of
							interventions as well as the alignment
							and visibility of the rice strategy.
							-(Optional) Training of project
							management/coordination officers
						(9)	Strengthen institutional support
							(Advocate the importance of a
							dedicated unit for rice such as the rice
							desk and rice program in the long term.
							At the same time, at the moment,
							encourage member countries to assign
							departments as CARD focal points
							rather than individuals, as well as
							provide support on the systematic
							handover of CARD focal point
							responsibilities to ensure sustainability.
							For example by encouraging
							documentation.)
	E (1)	To diment levet	Macanalala		11:51		
(A		indirect but	Measurable	on	Hign-	<u>(T)</u>	Encourage evaluation studies in more
Monitoring and		broad impact (Possible	(Possible	M&E is	Middle		countries to promote periodic
evaluation	ld	oo	indicators:	provided by			assessment of the NRDS' progress
(baseline setting,	be designed at the beginning, which would	stakeholders number of	number of	others but			while leveraging on existing monitoring

assessment)	provide valuable information for guiding	in rice sector evaluation	evaluation	irreplaceable	m	mechanisms such as the one for
	future strategy and action.		exercise	as it is	<u>ن</u>	CAADP if appropriate
	(2) In some countries, there is lack of linkage		conducted)	specific to	<u> </u>	-(Optional) Conduct research to
	between those who develop and those who			rice	an	analyze the reasons for the
	monitor the implementation of the strategies.				ac	achievement ornon-achievement of the
	Furthermore, the capacity of M&E personnel				taı	target (This could be done with support
	is limited.				fre	from CARD SC members.)
					(2) <b>E</b>	Encourage the involvement of M&E
					ın	unit at the Ministry in the taskforce in
					Oľ	order to ensure a comprehensive project
					m	management cycle
					I-	-Training of M& E personnel of the
					un	unit
					<u> </u>	-(Optional) Establish M&E unit
					<b>×</b>	within the Secretariat to support the
					og	government monitoring unit when there
					· IS	is a request

# 8. Proposal for the next phase of the CARD initiative<sup>669</sup>

Based on the analysis above, the following structure and perspectives can be considered for application in the CARD initiative in order to operate more effectively in the next phase.

Cturoturo		Astrono in the common whom
Structure		Actions in the second phase
Secretariat	Function (Activities)	Emphasizing the ownership of member countries, pivoting functions by implementing actions suggested above and giving
		priority to implementation (fund matching, donor coordination) and policy dialogue. For policy dialogue, we propose the
		option of the Secretariat to undertake this function or to assign it to SC members.
	Authority	• (For the option to assign policy dialogue to the Secretariat): Through advocacy of CARD by high-level staff of SC
		members, strengthen authority of the Secretariat to ensure effective implementation and policy dialogue in the
		member countries
	Human resources	Maintain the status quo with options to strengthen human resources by the following means, in order of priority:
		Allocate personnel for communication
		Allocate personnel for monitoring and evaluation
		Allocate personnel for knowledge management
	Presence	Establish regional Secretariat offices (ex. In West, East, and Southern Africa)
		Field research in Kenya showed that physical presence facilitated communication and stakeholders were well informed
		and engaged with CARD. The proposed regional offices will function as the point of contact for stakeholders in the region
		and allow for more agility and face-to-face communication, which would facilitate increased engagement, discussions
		about sensitive issues, and ultimately forge stronger working relationships. Regional Secretariat may be established within
		SC offices and staffed by either the CARD Consultant or seconded SC staff on a part-time basis.
	Funding	Secure necessary funding to support the above-mentioned activities through contributions from all SC members
		• Contributions do not necessarily need to be financial but can be through dispatching personnel, allocating resources

669 In this section, we highlight the key points to consider for the next phase of the CARD initiative. However, specifies should be decided based on discussions among SC members and member countries.

			for Secretariat office (space, IT infrastructure etc.), funding specific projects that carry out one of the functions of the
			Secretariat (ex. monitoring and evaluation of NRDS)
SC	Function <sup>670</sup>	•	Strengthen cooperation among SC members by sharing and institutionalizing roles and responsibilities, based on
			identified strengths and interest areas, which would include an option to delegate policy dialogue to a few SC
			members. For example, the FAO's experience and expertise in institutional and policy support and the WB's
			expertise in policy advocacy can be taken advantage of. Based on the aforementioned agreed-upon items, each SC
			member will institutionalize the roles and responsibilities of its country-level offices.
		•	Re-institutionalize the PAO in each member country, sharing the responsibility among the SC members and
			publicizing its existence so that it can better carry out its functions.
		•	Each SC member is to ensure communication with the respective field offices in order to guarantee increased
			awareness and fulfillment of expected roles to be played by the local offices.
		•	Each SC member is to ensure engagement with the respective organization's' decision-makers
		•	Each SC member is to ensure the application of important areas identified in the NRDS in their organization's
			country assistance plan/strategy.
		•	Each SC member is to actively share information relevant to rice development in Sub-Saharan Africa.
		•	Each SC member is to report on performed actions and outcome with regards to its expected roles and
			responsibilities every year.
	Authority	Mai	Maintain the status quo
	Membership	Con	Consider the participation of member countries as a way to increase their ownership and better capture inputs from the
		grou	ground. Alternatively, ensure that such inputs from member countries are aggregated and presented at CARD SC meetings
		by t	by the proposed regional Secretariat offices, and their consideration in the meeting to be transparently communicated to

<sup>670</sup> This is the elaboration of the interim report "Clarify each stakeholder's roles."

It is recommended that CARD clearly defines the roles of stakeholders that are aligned with its focus activities. In the current phase, there is no clarity regarding the roles of SC members and the CARD Secretariat. In some cases, CARD is looked upon as being controlled by JICA. Even if donors implement projects under the CARD initiative, there is a risk that the government might mistake these efforts as contribution from Japan.

		member countries later on.
	Human resources	Ensure participation of executive-level staff alongside technical-level staff in order to ensure the smooth implementation
		of the above-mentioned expected support for CARD.
	Frequency/timing/sty	Host meetings alongside other important events to facilitate participation, especially of executive-level staff
	le of meetings	• The mandate of chairman of SC meeting should be clarified and term of chairmanship should be decided accordingly.
	Fund	Maintain the status quo
ВМ	Function	Maintain the status quo
	Authority	Maintain the status quo
	Human resources	• For member countries, ensure the participation of the CARD focal point, and depending on his/her level of authority,
		ensure participation of executive-level or technical-level staff alongside in order to ensure the smooth roll-out of
		CARD activities.
		For SC members, maintain the status quo
	Frequency/timing/sty	Maintain the status quo
	le of meetings	
	Fund	Maintain the status quo

Member countries	Reasoning
In selecting member countries, the following factors should be	The left factors are recommended based on the success factors and challenges
considered:	identified in each country. As CARD is a framework that supports the self-help
(1) Rice is one of the top strategic crops	efforts of its member countries, success relies heavily on the commitment and
(e.g. rice is listed as one of the top 3 priority crops in the national	initiative of the host government, and hence, emphasis is placed on criteria that are
agricultural policy)	evidence of such factors. Their consideration will contribute to enhanced ROI and a
(2) Demonstrated government commitment in promoting the rice	solid selection of good practices that could be applied to other countries.
sector	(1) Our country analysis shows that in the more successful cases, the

(e.g.	(e.g. track-record of national budget allocation for the rice sector,		government places rice as one of the top priority crops in its national
pron	promoting private sector involvement by encouraging investment		agricultural policies.
thro	through incentives, supporting farmer producer organizations	(2)	The actual commitment can be measured through the allocation of
(FPC	(FPOs), cooperatives and other forms of farmer groups operating		resources and incentives for specific activities, dedicated office and/or
in ric	in rice sector)		personnel for the development of the rice sector.
 (3) Dem	(3) Demonstrated SC member commitment in supporting the rice	(3)	As most governments face financial constraints, donor support is integral
sector			to the implementation of the strategies. In proposing an increased
(e.g.	(e.g. number and amount of projects that cover the rice sector in		emphasis on implementation, SC members' commitment level in the
the c	the candidate country)		country should be gauged.

Target	Reasoning
Continue to focus on increasing rice	Given the diversity of the member countries, we believe that the target should be set broadly in order to be relevant and
production in Sub-Saharan Africa	applicable to all. In our discussions with the stakeholders, self-sufficiency has been raised as one of the possible targets,
	and it indeed aligns with the expressed intent of the African heads of States. It is also true that some member countries
	have reached a stage where this target has almost been achieved and are shifting their focus to exports.
	Improving productivity has also been brought to the discussion table. Whereas we see this as an important focus for
	achieving increased production (and increased farmer income), there is still potential for increased acreage in some
	countries. Hence we would like to suggest this as one of the key ways to achieve the target as opposed to being the
	target itself.

Focus areas/approaches	Reasoning
Private sector involvement	Whereas the first phase was successful in bringing private sector actors to the discussion table, further
	engagement with them is recommended in the second phase in order to facilitate their participation. This
	becomes increasingly important, as different member countries have made different levels of progress. And,
	there is a further need to ensure improved post-harvest management (e.g. storage, processing facilities) in
	order to reduce the wastage of produce and to provide access to markets for the produce. CARD can support
	this process by helping to identify the needs and expectations of the private sector, facilitating discussions to
	address them, and through policy dialogue.
Country/region/group-specific approaches	Context, level of progress, regional ties etc. should be considered in delivering support to each country.
	Member countries may be grouped according to their commonalities and applied approaches that differ
	according to the categories. Possible groupings can be according to region (e.g. West Africa, Central Africa,
	East Africa, Southern Africa); RECs; the level of progress in first phase, focus areas (e.g. production or post-
	harvest and marketing) etc.
Synergy with similar initiatives	Similar initiatives exist (e.g. GIZ-CARI, and CAADP) and synergies should be sought as well as a clear
	positioning established for CARD. This can be done by initiating formal communication, mutually
	participating in initiative meetings, and identifying areas where one can support the other. Finally, an MOU
	can be signed in order to formalize the relationship.
South-South Cooperation	Increased engagement is necessary (knowledge-sharing through study tours, projects, workshops etc.) as
	mentioned in 7.2.2.